# BAPTIST INTERNATIONAL UNIVERSITY

School of the Scriptures

A Curricula of Teaching Offered to Independent Babtist Churches Worldwide





Baptist International University and the School of the Scriptures are Ministries under the Authority of the First Babtist Church of Pachacamac Lima, Peru

www.BautistaPachacamac.org www.BaptistInternationalSeminary.org www.UniversidadBautista.org Class Number

227A2

Class Title

# INTRODUCTION TO ETHNOLOGY

Prepared by

N. Sebastian Desent, Ph.D., Th.D., D.D.

Date

January 20, 2022

Credits

1

Level

Associate Level

This Syllabus is Approved for Baptist International University School of the Scriptures

True.

N. S. Desent, Ph.D., Th.D., D.D.

The subject of *Introduction to Ethnology* should already be familiar to the student considering previous classes have touched on subject, in particular the *Orientation, Introduction to Langualogy*, and *World Evangelism*. This class emphasizes the biblical study of people and their customs. Students and preachers of the word of God need to understand people and their ways to be better prepared to deal with them in a biblical manner, whether evangelism or discipleship.

This Syllabus can be used in conjunction with other Class Syllabi, which have other teaching.

### NOT FOR SALE

All Materials Offered by Baptist International University are Free of Charge.

Baptist International University is a church-authorized international University dedicated to world evangelism, worldwide scripture distribution, and preparing faithful men of God for the work of the ministry.

Since its commission in 1970, Baptist International University has employed scriptural teaching methods and subjects based on the Commandment Doctrine of our Lord Jesus Christ.

This page is left intentionally blank.

## INTRODUCTION TO ETHNOLOGY

N. Sebastian Desent, Ph.D., Th.D., D.D.; Pastor, Historic Baptist Church

A Syllabus Approved for Baptist International University School of the Scriptures – 1 Credit.

## January 20, 2022

### **Contents**

Use	Class	227A1	for	Lessons	1	through 14.
-----	-------	-------	-----	---------	---	-------------

Scripture References	Page 5
Introduction	Page 7
Lesson 1: The Definition of Ethnology	Page 12
Lesson 2: Ethnology and the New Testament Commandments	Page 13
Lesson 3: General Components of Ethnology	Page 16
Lesson 4: God is No Respecter of Persons	Page 18
Lesson 5: The Tower of Babel	Page 22
Lesson 6: The Table of Nations	Page 27
Lesson 7: Israel's Possession of the Land of Canaan	Page 33
Lesson 8: Israel Compared to Heathen Nations	Page 38
Lesson 9: Israel Compared to Other Nations	Page 44
Lesson 10: Major Bible Languages	Page 46
Lesson 11: Human Nature – Commonalities Among All People	Page 49
Lesson 12: The Adamic Race – Illustrated	Page 54
Lesson 13: The Various People Described	Page 64
Lesson 14: Communication to All People	Page 70

Use this Class 227A2 for Lessons 15 through 27.

Lesson 15: Nations Today	Page 74
Lesson 16: God's World Divisions	Page 85
Lesson 17: Scriptural Churches Thrive Everywhere	Page 88
Lesson 18: Scriptures to All Nations	Page 95
Lesson 19: Breakdown of the World	Page 100
Lesson 20: Mesopotamia and the Fertile Crescent	Page 102
Lesson 21: Groups of People in the New Testament	Page 104
Lesson 22: World Powers	Page 109
Lesson 23: Believers are Hated by the World	Page 111
Lesson 24: New Testament Places and People Described	Page 112
Lesson 25: Religions of the World and Populations	Page 118
Lesson 26: Other Measurements of Nations	Page 123
Lesson 27: Future World System	Page 134

### **Scripture References**

#### Mark 16

15 And he said unto them, Go ye into all the world, and preach the gospel to every creature.

#### Luke 4

18 The Spirit of the Lord is upon me, because he hath anointed me to preach the gospel to the poor; he hath sent me to heal the brokenhearted, to preach deliverance to the captives, and recovering of sight to the blind, to set at liberty them that are bruised,

#### Acts 16

10 And after he had seen the vision, immediately we endeavored to go into Macedonia, assuredly gathering that the Lord had called us for to preach the gospel unto them.

#### Romans 1

15 So, as much as in me is, I am ready to preach the gospel to you that are at Rome also.

### Romans 10

15 And how shall they preach, except they be sent? as it is written, How beautiful are the feet of them that preach the gospel of peace, and bring glad tidings of good things!

#### Romans 15

20 Yea, so have I strived to preach the gospel, not where Christ was named, lest I should build upon another man's foundation:

#### 1 Corinthians 1

17 For Christ sent me not to baptize, but to preach the gospel: not with wisdom of words, lest the cross of Christ should be made of none effect.

#### 2 Corinthians 10

16 To preach the gospel in the regions beyond you, and not to boast in another man's line of things made ready to our hand.

### Deuteronomy 4

19 And lest thou lift up thine eyes unto heaven, and when thou seest the sun, and the moon, and the stars, even all the host of heaven, shouldest be driven to worship them, and serve them, which the LORD thy God hath divided unto all nations under the whole heaven.

### Deuteronomy 26

19 And to make thee high above all nations which he hath made, in praise, and in name, and in honour; and that thou mayest be an holy people unto the LORD thy God, as he hath spoken.

### Deuteronomy 28

1 And it shall come to pass, if thou shalt hearken diligently unto the voice of the LORD thy God, to observe and to do all his commandments which I command thee this day, that the LORD thy God will set thee on high above all nations of the earth:

37 And thou shalt become an astonishment, a proverb, and a byword, among all nations whither the LORD shall lead thee.

#### Psalm 67

2 That thy way may be known upon earth, thy saving health among all nations.

#### Psalm 72

11 Yea, all kings shall fall down before him: all nations shall serve him.

17 His name shall endure for ever: his name shall be continued as long as the sun: and men shall be blessed in him: all nations shall call him blessed.

### Matthew 25

32 And before him shall be gathered all nations: and he shall separate them one from another, as a shepherd divideth his sheep from the goats:

#### Matthew 28

19 Go ye therefore, and teach all nations, baptizing them in the name of the Father, and of the Son, and of the Holy Ghost:

#### Mark 11

17 And he taught, saying unto them, Is it not written, My house shall be called of all nations the house of prayer?

but ye have made it a den of thieves.

#### Mark 13

10 And the gospel must first be published among all nations.

#### Luke 21

24 And they shall fall by the edge of the sword, and shall be led away captive into all nations: and Jerusalem shall be trodden down of the Gentiles, until the times of the Gentiles be fulfilled.

#### Luke 24

47 And that repentance and remission of sins should be preached in his name among all nations, beginning at Jerusalem.

### Acts 14

16 Who in times past suffered all nations to walk in their own ways.

17] Nevertheless he left not himself without witness, in that he did good, and gave us rain from heaven, and fruitful seasons, filling our hearts with food and gladness.

#### Acts 17

26 And hath made of one blood all nations of men for to dwell on all the face of the earth, and hath determined the times before appointed, and the bounds of their habitation:

#### Romans 1

5 By whom we have received grace and apostleship, for obedience to the faith among all nations, for his name:

#### Romans 16

26 But now is made manifest, and by the scriptures of the prophets, according to the commandment of the everlasting God, made known to all nations for the obedience of faith:

### Galatians 3

8 And the scripture, foreseeing that God would justify the heathen through faith, preached before the gospel unto Abraham, saying, In thee shall all nations be blessed.

#### Revelation 7

9 After this I beheld, and, lo, a great multitude, which no man could number, of all nations, and kindreds, and people, and tongues, stood before the throne, and before the Lamb, clothed with white robes, and palms in their hands;

#### Revelation 12

5 And she brought forth a man child, who was to rule all nations with a rod of iron: and her child was caught up unto God, and to his throne.

Use Class 227A1 for lessons 1 through 14.

### **Lesson 15: Nations Today**

### I. Number of Nations

- A. There are 195 countries in the world today.
- B. This total comprises 193 countries that are member states of the United Nations and 2 countries that are non-member observer states: the Holy See and the State of Palestine.
- C. Not included in this total count of 195 countries are:
  - Taiwan the United Nations considers it represented by the People's Republic of China
  - The Cook Islands and Niue, both states in free association with New Zealand which are members of several
  - Dependencies (or dependent territories, dependent areas, dependencies) and Areas of Special Sovereignty (autonomous territories)
  - Other countries recognized by the United Nations as not being self-governing

### II. <u>Countries' Locations</u>

- A. 54 countries are in Africa
- B. 48 in Asia
- C. 44 in Europe
- D. 33 in Latin America and the Caribbean
- E. 14 in Oceania
- F. 2 in Northern America

### III. <u>List of Countries</u>

A. Below is the full table of countries ranked by the most populous and showing current population, share of world population, and land area:

	Countries of the World						
No.	Country	Population	World	Land Area			
110.	Country	-2020	Share	(Km <sup>2</sup> )			
1	China	1,439,323,776	18.50%	9,388,211			
2	India	1,380,004,385	17.70%	2,973,190			
3	United States	331,002,651	4.20%	9,147,420			
4	Indonesia	273,523,615	3.50%	1,811,570			
5	Pakistan	220,892,340	2.80%	770,880			
6	Brazil	212,559,417	2.70%	8,358,140			
7	Nigeria	206,139,589	2.60%	910,770			
8	Bangladesh	164,689,383	2.10%	130,170			
9	Russia	145,934,462	1.90%	16,376,870			
10	Mexico	128,932,753	1.70%	1,943,950			

12         Ethiopia         114,963,588         1.50%         1,000,000           13         Philippines         109,581,078         1.40%         298,170           14         Egypt         102,334,404         1.30%         995,450           15         Vietnam         97,338,579         1.20%         310,070           16         DR Congo         89,561,403         1.10%         2,267,050           17         Turkey         84,339,067         1.10%         769,630           18         Iran         83,992,949         1.10%         769,630           19         Germany         83,783,942         1.10%         348,560           20         Thailand         69,799,978         0.90%         510,890           21         United Kingdom         67,886,011         0.90%         241,930           22         France         65,273,511         0.80%         547,557           23         Italy         60,461,826         0.80%         294,140           24         Tanzania         59,734,218         0.80%         885,800           25         South Africa         59,308,690         0.80%         1,213,099           26         Myanmar <t< th=""><th>11</th><th>Japan</th><th>126,476,461</th><th>1.60%</th><th>364,555</th></t<>	11	Japan	126,476,461	1.60%	364,555
14         Egypt         102,334,404         1.30%         995,450           15         Vietnam         97,338,579         1.20%         310,070           16         DR Congo         89,561,403         1.10%         2,267,050           17         Turkey         84,339,067         1.10%         769,630           18         Iran         83,992,949         1.10%         1,628,550           19         Germany         83,783,942         1.10%         348,560           20         Thailand         69,799,978         0.90%         510,890           21         United Kingdom         67,886,011         0.90%         241,930           22         France         65,273,511         0.80%         547,557           23         Italy         60,461,826         0.80%         294,140           24         Tanzania         59,734,218         0.80%         885,800           25         South Africa         59,308,690         0.80%         1,213,090           26         Myanmar         54,409,800         0.70%         653,290           27         Kenya         53,771,296         0.70%         569,140           28         South Korea         51,	12	Ethiopia	114,963,588	1.50%	1,000,000
15         Vietnam         97,338,579         1.20%         310,070           16         DR Congo         89,561,403         1.10%         2,267,050           17         Turkey         84,339,067         1.10%         769,630           18         Iran         83,992,949         1.10%         1,628,550           19         Germany         83,783,942         1.10%         348,560           20         Thailand         69,799,978         0.90%         510,890           21         United Kingdom         67,886,011         0.90%         241,930           22         France         65,273,511         0.80%         547,557           23         Italy         60,461,826         0.80%         294,140           24         Tanzania         59,734,218         0.80%         885,800           25         South Africa         59,308,690         0.80%         1,213,090           26         Myanmar         54,409,800         0.70%         653,290           27         Kenya         53,771,296         0.70%         569,140           28         South Korea         51,269,185         0.70%         97,230           29         Colombia         50	13	Philippines	109,581,078	1.40%	298,170
16         DR Congo         89,561,403         1.10%         2,267,050           17         Turkey         84,339,067         1.10%         769,630           18         Iran         83,992,949         1.10%         1,628,550           19         Germany         83,783,942         1.10%         348,560           20         Thailand         69,799,978         0.90%         510,890           21         United Kingdom         67,886,011         0.90%         241,930           22         France         65,273,511         0.80%         547,557           23         Italy         60,461,826         0.80%         294,140           24         Tanzania         59,734,218         0.80%         885,800           25         South Africa         59,308,690         0.80%         1,213,090           26         Myanmar         54,409,800         0.70%         653,290           27         Kenya         53,771,296         0.70%         569,140           28         South Korea         51,269,185         0.70%         97,230           29         Colombia         50,882,891         0.70%         1,109,500           30         Spain         46	14	Egypt	102,334,404	1.30%	995,450
17         Turkey         84,339,067         1.10%         769,630           18         Iran         83,992,949         1.10%         1,628,550           19         Germany         83,783,942         1.10%         348,560           20         Thailand         69,799,978         0.90%         510,890           21         United Kingdom         67,886,011         0.90%         241,930           22         France         65,273,511         0.80%         547,557           23         Italy         60,461,826         0.80%         294,140           24         Tanzania         59,734,218         0.80%         885,800           25         South Africa         59,308,690         0.80%         1,213,090           26         Myanmar         54,409,800         0.70%         653,290           27         Kenya         53,771,296         0.70%         569,140           28         South Korea         51,269,185         0.70%         97,230           29         Colombia         50,882,891         0.70%         1,109,500           30         Spain         46,754,778         0.60%         498,800           31         Uganda         45,741	15	Vietnam	97,338,579	1.20%	310,070
18         Iran         83,992,949         1.10%         1,628,550           19         Germany         83,783,942         1.10%         348,560           20         Thailand         69,799,978         0.90%         510,890           21         United Kingdom         67,886,011         0.90%         241,930           22         France         65,273,511         0.80%         547,557           23         Italy         60,461,826         0.80%         294,140           24         Tanzania         59,734,218         0.80%         885,800           25         South Africa         59,308,690         0.80%         1,213,090           26         Myanmar         54,409,800         0.70%         653,290           27         Kenya         53,771,296         0.70%         569,140           28         South Korea         51,269,185         0.70%         97,230           29         Colombia         50,882,891         0.70%         1,109,500           30         Spain         46,754,778         0.60%         498,800           31         Uganda         45,741,007         0.60%         2,736,690           33         Algeria         43,	16	DR Congo	89,561,403	1.10%	2,267,050
19         Germany         83,783,942         1.10%         348,560           20         Thailand         69,799,978         0.90%         510,890           21         United Kingdom         67,886,011         0.90%         241,930           22         France         65,273,511         0.80%         547,557           23         Italy         60,461,826         0.80%         294,140           24         Tanzania         59,734,218         0.80%         885,800           25         South Africa         59,308,690         0.80%         1,213,090           26         Myanmar         54,409,800         0.70%         569,140           28         South Korea         51,269,185         0.70%         569,140           28         South Korea         51,269,185         0.70%         569,140           29         Colombia         50,882,891         0.70%         569,140           30         Spain         46,754,778         0.60%         498,800           31         Uganda         45,741,007         0.60%         498,800           32         Argentina         45,195,774         0.60%         2,736,690           33         Algeria	17	Turkey	84,339,067	1.10%	769,630
20         Thailand         69,799,978         0.90%         510,890           21         United Kingdom         67,886,011         0.90%         241,930           22         France         65,273,511         0.80%         547,557           23         Italy         60,461,826         0.80%         294,140           24         Tanzania         59,734,218         0.80%         885,800           25         South Africa         59,308,690         0.80%         1,213,090           26         Myanmar         54,409,800         0.70%         653,290           27         Kenya         53,771,296         0.70%         569,140           28         South Korea         51,269,185         0.70%         569,140           28         South Korea         51,269,185         0.70%         569,140           29         Colombia         50,882,891         0.70%         1,109,500           30         Spain         46,754,778         0.60%         199,810           31         Uganda         45,741,007         0.60%         199,810           32         Argentina         45,195,774         0.60%         2,736,690           33         Algeria	18	Iran	83,992,949	1.10%	1,628,550
21         United Kingdom         67,886,011         0.90%         241,930           22         France         65,273,511         0.80%         547,557           23         Italy         60,461,826         0.80%         294,140           24         Tanzania         59,734,218         0.80%         885,800           25         South Africa         59,308,690         0.80%         1,213,090           26         Myanmar         54,409,800         0.70%         653,290           27         Kenya         53,771,296         0.70%         569,140           28         South Korea         51,269,185         0.70%         97,230           29         Colombia         50,882,891         0.70%         1,109,500           30         Spain         46,754,778         0.60%         498,800           31         Uganda         45,741,007         0.60%         199,810           32         Argentina         45,195,774         0.60%         2,736,690           33         Algeria         43,851,044         0.60%         2,381,740           34         Sudan         43,849,260         0.60%         1,765,048           35         Ukraine <td< td=""><td>19</td><td>Germany</td><td>83,783,942</td><td>1.10%</td><td>348,560</td></td<>	19	Germany	83,783,942	1.10%	348,560
22         France         65,273,511         0.80%         547,557           23         Italy         60,461,826         0.80%         294,140           24         Tanzania         59,734,218         0.80%         885,800           25         South Africa         59,308,690         0.80%         1,213,090           26         Myanmar         54,409,800         0.70%         653,290           27         Kenya         53,771,296         0.70%         569,140           28         South Korea         51,269,185         0.70%         97,230           29         Colombia         50,882,891         0.70%         1,109,500           30         Spain         46,754,778         0.60%         498,800           31         Uganda         45,741,007         0.60%         199,810           32         Argentina         45,195,774         0.60%         2,736,690           33         Algeria         43,851,044         0.60%         2,381,740           34         Sudan         43,849,260         0.60%         1,765,048           35         Ukraine         43,733,762         0.60%         579,320           36         Iraq         40,222,49	20	Thailand	69,799,978	0.90%	510,890
23         Italy         60,461,826         0.80%         294,140           24         Tanzania         59,734,218         0.80%         885,800           25         South Africa         59,308,690         0.80%         1,213,090           26         Myanmar         54,409,800         0.70%         653,290           27         Kenya         53,771,296         0.70%         569,140           28         South Korea         51,269,185         0.70%         97,230           29         Colombia         50,882,891         0.70%         1,109,500           30         Spain         46,754,778         0.60%         498,800           31         Uganda         45,741,007         0.60%         199,810           32         Argentina         45,195,774         0.60%         2,736,690           33         Algeria         43,851,044         0.60%         2,381,740           34         Sudan         43,849,260         0.60%         1,765,048           35         Ukraine         43,733,762         0.60%         579,320           36         Iraq         40,222,493         0.50%         434,320           37         Afghanistan         38,9	21	United Kingdom	67,886,011	0.90%	241,930
24         Tanzania         59,734,218         0.80%         885,800           25         South Africa         59,308,690         0.80%         1,213,090           26         Myanmar         54,409,800         0.70%         653,290           27         Kenya         53,771,296         0.70%         569,140           28         South Korea         51,269,185         0.70%         97,230           29         Colombia         50,882,891         0.70%         1,109,500           30         Spain         46,754,778         0.60%         498,800           31         Uganda         45,741,007         0.60%         199,810           32         Argentina         45,195,774         0.60%         2,736,690           33         Algeria         43,851,044         0.60%         2,381,740           34         Sudan         43,849,260         0.60%         1,765,048           35         Ukraine         43,733,762         0.60%         579,320           36         Iraq         40,222,493         0.50%         434,320           37         Afghanistan         38,928,346         0.50%         652,860           38         Poland         37,	22	France	65,273,511	0.80%	547,557
25         South Africa         59,308,690         0.80%         1,213,090           26         Myanmar         54,409,800         0.70%         653,290           27         Kenya         53,771,296         0.70%         569,140           28         South Korea         51,269,185         0.70%         97,230           29         Colombia         50,882,891         0.70%         1,109,500           30         Spain         46,754,778         0.60%         498,800           31         Uganda         45,741,007         0.60%         199,810           32         Argentina         45,195,774         0.60%         2,736,690           33         Algeria         43,851,044         0.60%         2,381,740           34         Sudan         43,849,260         0.60%         1,765,048           35         Ukraine         43,733,762         0.60%         579,320           36         Iraq         40,222,493         0.50%         434,320           37         Afghanistan         38,928,346         0.50%         652,860           38         Poland         37,846,611         0.50%         9,993,510           40         Morocco         36	23	Italy	60,461,826	0.80%	294,140
26         Myanmar         54,409,800         0.70%         653,290           27         Kenya         53,771,296         0.70%         569,140           28         South Korea         51,269,185         0.70%         97,230           29         Colombia         50,882,891         0.70%         1,109,500           30         Spain         46,754,778         0.60%         498,800           31         Uganda         45,741,007         0.60%         199,810           32         Argentina         45,195,774         0.60%         2,736,690           33         Algeria         43,851,044         0.60%         2,381,740           34         Sudan         43,849,260         0.60%         1,765,048           35         Ukraine         43,733,762         0.60%         579,320           36         Iraq         40,222,493         0.50%         434,320           37         Afghanistan         38,928,346         0.50%         652,860           38         Poland         37,846,611         0.50%         306,230           40         Morocco         36,910,560         0.50%         446,300           41         Saudi Arabia         34,813	24	Tanzania	59,734,218	0.80%	885,800
27         Kenya         53,771,296         0.70%         569,140           28         South Korea         51,269,185         0.70%         97,230           29         Colombia         50,882,891         0.70%         1,109,500           30         Spain         46,754,778         0.60%         498,800           31         Uganda         45,741,007         0.60%         199,810           32         Argentina         45,195,774         0.60%         2,736,690           33         Algeria         43,851,044         0.60%         2,381,740           34         Sudan         43,849,260         0.60%         1,765,048           35         Ukraine         43,733,762         0.60%         579,320           36         Iraq         40,222,493         0.50%         434,320           37         Afghanistan         38,928,346         0.50%         652,860           38         Poland         37,846,611         0.50%         306,230           39         Canada         37,742,154         0.50%         9,093,510           40         Morocco         36,910,560         0.50%         446,300           41         Saudi Arabia         34,81	25	South Africa	59,308,690	0.80%	1,213,090
28         South Korea         51,269,185         0.70%         97,230           29         Colombia         50,882,891         0.70%         1,109,500           30         Spain         46,754,778         0.60%         498,800           31         Uganda         45,741,007         0.60%         199,810           32         Argentina         45,195,774         0.60%         2,736,690           33         Algeria         43,851,044         0.60%         2,381,740           34         Sudan         43,849,260         0.60%         1,765,048           35         Ukraine         43,733,762         0.60%         579,320           36         Iraq         40,222,493         0.50%         579,320           37         Afghanistan         38,928,346         0.50%         652,860           38         Poland         37,846,611         0.50%         306,230           39         Canada         37,742,154         0.50%         9,093,510           40         Morocco         36,910,560         0.50%         446,300           41         Saudi Arabia         34,813,871         0.40%         2,149,690           42         Uzbekistan <t< td=""><td>26</td><td>Myanmar</td><td>54,409,800</td><td>0.70%</td><td>653,290</td></t<>	26	Myanmar	54,409,800	0.70%	653,290
29         Colombia         50,882,891         0.70%         1,109,500           30         Spain         46,754,778         0.60%         498,800           31         Uganda         45,741,007         0.60%         199,810           32         Argentina         45,195,774         0.60%         2,736,690           33         Algeria         43,851,044         0.60%         2,381,740           34         Sudan         43,849,260         0.60%         1,765,048           35         Ukraine         43,733,762         0.60%         579,320           36         Iraq         40,222,493         0.50%         434,320           37         Afghanistan         38,928,346         0.50%         652,860           38         Poland         37,846,611         0.50%         306,230           39         Canada         37,742,154         0.50%         9,093,510           40         Morocco         36,910,560         0.50%         446,300           41         Saudi Arabia         34,813,871         0.40%         2,149,690           42         Uzbekistan         33,469,203         0.40%         1,280,000           44         Angola	27	Kenya	53,771,296	0.70%	569,140
30         Spain         46,754,778         0.60%         498,800           31         Uganda         45,741,007         0.60%         199,810           32         Argentina         45,195,774         0.60%         2,736,690           33         Algeria         43,851,044         0.60%         2,381,740           34         Sudan         43,849,260         0.60%         1,765,048           35         Ukraine         43,733,762         0.60%         579,320           36         Iraq         40,222,493         0.50%         434,320           37         Afghanistan         38,928,346         0.50%         652,860           38         Poland         37,846,611         0.50%         306,230           39         Canada         37,742,154         0.50%         9,093,510           40         Morocco         36,910,560         0.50%         446,300           41         Saudi Arabia         34,813,871         0.40%         2,149,690           42         Uzbekistan         33,469,203         0.40%         425,400           43         Peru         32,971,854         0.40%         1,246,700           45         Malaysia         32,8	28	South Korea	51,269,185	0.70%	97,230
31         Uganda         45,741,007         0.60%         199,810           32         Argentina         45,195,774         0.60%         2,736,690           33         Algeria         43,851,044         0.60%         2,381,740           34         Sudan         43,849,260         0.60%         1,765,048           35         Ukraine         43,733,762         0.60%         579,320           36         Iraq         40,222,493         0.50%         434,320           37         Afghanistan         38,928,346         0.50%         652,860           38         Poland         37,846,611         0.50%         306,230           39         Canada         37,742,154         0.50%         9,093,510           40         Morocco         36,910,560         0.50%         446,300           41         Saudi Arabia         34,813,871         0.40%         2,149,690           42         Uzbekistan         33,469,203         0.40%         425,400           43         Peru         32,971,854         0.40%         1,246,700           45         Malaysia         32,365,999         0.40%         328,550           46         Mozambique <td< td=""><td>29</td><td>Colombia</td><td>50,882,891</td><td>0.70%</td><td>1,109,500</td></td<>	29	Colombia	50,882,891	0.70%	1,109,500
32         Argentina         45,195,774         0.60%         2,736,690           33         Algeria         43,851,044         0.60%         2,381,740           34         Sudan         43,849,260         0.60%         1,765,048           35         Ukraine         43,733,762         0.60%         579,320           36         Iraq         40,222,493         0.50%         434,320           37         Afghanistan         38,928,346         0.50%         652,860           38         Poland         37,846,611         0.50%         306,230           39         Canada         37,742,154         0.50%         9,093,510           40         Morocco         36,910,560         0.50%         446,300           41         Saudi Arabia         34,813,871         0.40%         2,149,690           42         Uzbekistan         33,469,203         0.40%         425,400           43         Peru         32,971,854         0.40%         1,280,000           44         Angola         32,866,272         0.40%         1,246,700           45         Malaysia         32,365,999         0.40%         328,550           46         Mozambique         <	30	Spain	46,754,778	0.60%	498,800
33         Algeria         43,851,044         0.60%         2,381,740           34         Sudan         43,849,260         0.60%         1,765,048           35         Ukraine         43,733,762         0.60%         579,320           36         Iraq         40,222,493         0.50%         434,320           37         Afghanistan         38,928,346         0.50%         652,860           38         Poland         37,846,611         0.50%         306,230           39         Canada         37,742,154         0.50%         9,093,510           40         Morocco         36,910,560         0.50%         446,300           41         Saudi Arabia         34,813,871         0.40%         2,149,690           42         Uzbekistan         33,469,203         0.40%         425,400           43         Peru         32,971,854         0.40%         1,280,000           44         Angola         32,866,272         0.40%         1,246,700           45         Malaysia         32,365,999         0.40%         328,550           46         Mozambique         31,255,435         0.40%         227,540           48         Yemen         29,	31	Uganda	45,741,007	0.60%	199,810
34         Sudan         43,849,260         0.60%         1,765,048           35         Ukraine         43,733,762         0.60%         579,320           36         Iraq         40,222,493         0.50%         434,320           37         Afghanistan         38,928,346         0.50%         652,860           38         Poland         37,846,611         0.50%         306,230           39         Canada         37,742,154         0.50%         9,093,510           40         Morocco         36,910,560         0.50%         446,300           41         Saudi Arabia         34,813,871         0.40%         2,149,690           42         Uzbekistan         33,469,203         0.40%         425,400           43         Peru         32,971,854         0.40%         1,280,000           44         Angola         32,866,272         0.40%         1,246,700           45         Malaysia         32,365,999         0.40%         328,550           46         Mozambique         31,255,435         0.40%         786,380           47         Ghana         31,072,940         0.40%         227,540           48         Yemen         29,825,	32	Argentina	45,195,774	0.60%	2,736,690
35         Ukraine         43,733,762         0.60%         579,320           36         Iraq         40,222,493         0.50%         434,320           37         Afghanistan         38,928,346         0.50%         652,860           38         Poland         37,846,611         0.50%         306,230           39         Canada         37,742,154         0.50%         9,093,510           40         Morocco         36,910,560         0.50%         446,300           41         Saudi Arabia         34,813,871         0.40%         2,149,690           42         Uzbekistan         33,469,203         0.40%         425,400           43         Peru         32,971,854         0.40%         1,280,000           44         Angola         32,866,272         0.40%         1,246,700           45         Malaysia         32,365,999         0.40%         328,550           46         Mozambique         31,255,435         0.40%         786,380           47         Ghana         31,072,940         0.40%         227,540           48         Yemen         29,825,964         0.40%         527,970	33	Algeria	43,851,044	0.60%	2,381,740
36         Iraq         40,222,493         0.50%         434,320           37         Afghanistan         38,928,346         0.50%         652,860           38         Poland         37,846,611         0.50%         306,230           39         Canada         37,742,154         0.50%         9,093,510           40         Morocco         36,910,560         0.50%         446,300           41         Saudi Arabia         34,813,871         0.40%         2,149,690           42         Uzbekistan         33,469,203         0.40%         425,400           43         Peru         32,971,854         0.40%         1,280,000           44         Angola         32,866,272         0.40%         1,246,700           45         Malaysia         32,365,999         0.40%         328,550           46         Mozambique         31,255,435         0.40%         786,380           47         Ghana         31,072,940         0.40%         227,540           48         Yemen         29,825,964         0.40%         527,970	34	Sudan	43,849,260	0.60%	1,765,048
37         Afghanistan         38,928,346         0.50%         652,860           38         Poland         37,846,611         0.50%         306,230           39         Canada         37,742,154         0.50%         9,093,510           40         Morocco         36,910,560         0.50%         446,300           41         Saudi Arabia         34,813,871         0.40%         2,149,690           42         Uzbekistan         33,469,203         0.40%         425,400           43         Peru         32,971,854         0.40%         1,280,000           44         Angola         32,866,272         0.40%         1,246,700           45         Malaysia         32,365,999         0.40%         328,550           46         Mozambique         31,255,435         0.40%         786,380           47         Ghana         31,072,940         0.40%         227,540           48         Yemen         29,825,964         0.40%         527,970	35	Ukraine	43,733,762	0.60%	579,320
38         Poland         37,846,611         0.50%         306,230           39         Canada         37,742,154         0.50%         9,093,510           40         Morocco         36,910,560         0.50%         446,300           41         Saudi Arabia         34,813,871         0.40%         2,149,690           42         Uzbekistan         33,469,203         0.40%         425,400           43         Peru         32,971,854         0.40%         1,280,000           44         Angola         32,866,272         0.40%         1,246,700           45         Malaysia         32,365,999         0.40%         328,550           46         Mozambique         31,255,435         0.40%         786,380           47         Ghana         31,072,940         0.40%         227,540           48         Yemen         29,825,964         0.40%         527,970	36	Iraq	40,222,493	0.50%	434,320
39         Canada         37,742,154         0.50%         9,093,510           40         Morocco         36,910,560         0.50%         446,300           41         Saudi Arabia         34,813,871         0.40%         2,149,690           42         Uzbekistan         33,469,203         0.40%         425,400           43         Peru         32,971,854         0.40%         1,280,000           44         Angola         32,866,272         0.40%         1,246,700           45         Malaysia         32,365,999         0.40%         328,550           46         Mozambique         31,255,435         0.40%         786,380           47         Ghana         31,072,940         0.40%         227,540           48         Yemen         29,825,964         0.40%         527,970	37	Afghanistan	38,928,346	0.50%	652,860
40         Morocco         36,910,560         0.50%         446,300           41         Saudi Arabia         34,813,871         0.40%         2,149,690           42         Uzbekistan         33,469,203         0.40%         425,400           43         Peru         32,971,854         0.40%         1,280,000           44         Angola         32,866,272         0.40%         1,246,700           45         Malaysia         32,365,999         0.40%         328,550           46         Mozambique         31,255,435         0.40%         786,380           47         Ghana         31,072,940         0.40%         227,540           48         Yemen         29,825,964         0.40%         527,970	38	Poland	37,846,611	0.50%	306,230
41       Saudi Arabia       34,813,871       0.40%       2,149,690         42       Uzbekistan       33,469,203       0.40%       425,400         43       Peru       32,971,854       0.40%       1,280,000         44       Angola       32,866,272       0.40%       1,246,700         45       Malaysia       32,365,999       0.40%       328,550         46       Mozambique       31,255,435       0.40%       786,380         47       Ghana       31,072,940       0.40%       227,540         48       Yemen       29,825,964       0.40%       527,970	39	Canada	37,742,154	0.50%	9,093,510
42         Uzbekistan         33,469,203         0.40%         425,400           43         Peru         32,971,854         0.40%         1,280,000           44         Angola         32,866,272         0.40%         1,246,700           45         Malaysia         32,365,999         0.40%         328,550           46         Mozambique         31,255,435         0.40%         786,380           47         Ghana         31,072,940         0.40%         227,540           48         Yemen         29,825,964         0.40%         527,970	40	Morocco	36,910,560	0.50%	446,300
43         Peru         32,971,854         0.40%         1,280,000           44         Angola         32,866,272         0.40%         1,246,700           45         Malaysia         32,365,999         0.40%         328,550           46         Mozambique         31,255,435         0.40%         786,380           47         Ghana         31,072,940         0.40%         227,540           48         Yemen         29,825,964         0.40%         527,970	41	Saudi Arabia	34,813,871	0.40%	2,149,690
44       Angola       32,866,272       0.40%       1,246,700         45       Malaysia       32,365,999       0.40%       328,550         46       Mozambique       31,255,435       0.40%       786,380         47       Ghana       31,072,940       0.40%       227,540         48       Yemen       29,825,964       0.40%       527,970	42	Uzbekistan	33,469,203	0.40%	425,400
45       Malaysia       32,365,999       0.40%       328,550         46       Mozambique       31,255,435       0.40%       786,380         47       Ghana       31,072,940       0.40%       227,540         48       Yemen       29,825,964       0.40%       527,970	43	Peru	32,971,854	0.40%	1,280,000
46         Mozambique         31,255,435         0.40%         786,380           47         Ghana         31,072,940         0.40%         227,540           48         Yemen         29,825,964         0.40%         527,970	44	Angola	32,866,272	0.40%	1,246,700
47         Ghana         31,072,940         0.40%         227,540           48         Yemen         29,825,964         0.40%         527,970	45	Malaysia	32,365,999	0.40%	328,550
48 Yemen 29,825,964 0.40% 527,970	46	Mozambique	31,255,435	0.40%	786,380
	47	Ghana	31,072,940	0.40%	227,540
	48	Yemen	29,825,964	0.40%	527,970
	49			0.40%	
50 Venezuela 28,435,940 0.40% 882,050	50	Venezuela	28,435,940	0.40%	882,050

52         Cameroon         26,545,863         0.30%         472,710           53         Côte d'Ivoire         26,378,274         0.30%         318,000           54         North Korea         25,778,816         0.30%         120,410           55         Australia         25,499,884         0.30%         7,682,300           56         Niger         24,206,644         0.30%         1,266,700           57         Sri Lanka         21,413,249         0.30%         62,710           58         Burkina Faso         20,903,273         0.30%         62,710           59         Mali         20,250,833         0.30%         1,220,190           60         Romania         19,237,691         0.20%         230,170           61         Malawi         19,129,952         0.20%         94,280           62         Chile         19,116,201         0.20%         2699,700           64         Zambia         18,383,955         0.20%         743,339           65         Guatemala         17,915,568         0.20%         743,390           66         Ecuador         17,643,054         0.20%         248,360           67         Syria         17,	51	Madagascar	27,691,018	0.40%	581,795
54         North Korea         25,778,816         0.30%         120,410           55         Australia         25,499,884         0.30%         7,682,300           56         Niger         24,206,644         0.30%         1,266,700           57         Sri Lanka         21,413,249         0.30%         62,710           58         Burkina Faso         20,903,273         0.30%         273,600           59         Mali         20,250,833         0.30%         1,220,190           60         Romania         19,237,691         0.20%         230,170           61         Malawi         19,129,952         0.20%         94,280           62         Chile         19,116,201         0.20%         743,532           63         Kazakhstan         18,776,707         0.20%         2,699,700           64         Zambia         18,383,955         0.20%         26,999,700           64         Zambia         17,915,568         0.20%         107,160           65         Guatemala         17,915,568         0.20%         107,160           66         Ecuador         17,643,054         0.20%         248,360           67         Syria         17,	52	Cameroon	26,545,863	0.30%	472,710
55         Australia         25,499,884         0.30%         7,682,300           56         Niger         24,206,644         0.30%         1,266,700           57         Sri Lanka         21,413,249         0.30%         62,710           58         Burkina Faso         20,903,273         0.30%         273,600           59         Mali         20,250,833         0.30%         1,220,190           60         Romania         19,237,691         0.20%         230,170           61         Malawi         19,129,952         0.20%         230,170           61         Malawi         19,129,952         0.20%         94,280           62         Chile         19,116,201         0.20%         248,362           63         Kazakhstan         18,776,707         0.20%         2,699,700           64         Zambia         18,383,955         0.20%         743,390           65         Guatemala         17,915,568         0.20%         1743,390           66         Ecuador         17,643,054         0.20%         248,360           67         Syria         17,500,658         0.20%         183,630           68         Netherlands         17,13	53	Côte d'Ivoire	26,378,274	0.30%	318,000
56         Niger         24,206,644         0.30%         1,266,700           57         Sri Lanka         21,413,249         0.30%         62,710           58         Burkina Faso         20,903,273         0.30%         273,600           59         Mali         20,250,833         0.30%         1,220,190           60         Romania         19,237,691         0.20%         230,170           61         Malawi         19,129,952         0.20%         94,280           62         Chile         19,116,201         0.20%         743,532           63         Kazakhstan         18,767,07         0.20%         2,699,700           64         Zambia         18,383,955         0.20%         743,539           65         Guatemala         17,915,568         0.20%         192,530           66         Ecuador         17,643,054         0.20%         248,360           67         Syria         17,500,658         0.20%         183,630           68         Netherlands         17,134,872         0.20%         33,720           69         Senegal         16,743,927         0.20%         192,530           70         Cambodia         16,718,965	54	North Korea	25,778,816	0.30%	120,410
57         Sri Lanka         21,413,249         0.30%         62,710           58         Burkina Faso         20,903,273         0.30%         273,600           59         Mali         20,250,833         0.30%         1,220,190           60         Romania         19,237,691         0.20%         230,170           61         Malawi         19,129,952         0.20%         94,280           62         Chile         19,116,201         0.20%         743,532           63         Kazakhstan         18,776,707         0.20%         2,699,700           64         Zambia         18,383,955         0.20%         743,390           65         Guatemala         17,915,568         0.20%         107,160           66         Ecuador         17,643,054         0.20%         248,360           67         Syria         17,500,658         0.20%         183,630           68         Netherlands         17,134,872         0.20%         33,720           69         Senegal         16,743,927         0.20%         176,520           71         Chad         16,425,864         0.20%         172,530           72         Somalia         15,893,222 <td>55</td> <td>Australia</td> <td>25,499,884</td> <td>0.30%</td> <td>7,682,300</td>	55	Australia	25,499,884	0.30%	7,682,300
58         Burkina Faso         20,903,273         0.30%         273,600           59         Mali         20,250,833         0.30%         1,220,190           60         Romania         19,237,691         0.20%         230,170           61         Malawi         19,129,952         0.20%         94,280           62         Chile         19,116,201         0.20%         743,532           63         Kazakhstan         18,776,707         0.20%         2,699,700           64         Zambia         18,383,955         0.20%         743,390           65         Guatemala         17,915,568         0.20%         107,160           66         Ecuador         17,643,054         0.20%         248,360           67         Syria         17,500,658         0.20%         183,630           68         Netherlands         17,134,872         0.20%         33,720           69         Senegal         16,743,927         0.20%         176,520           71         Chad         16,425,864         0.20%         176,520           72         Somalia         15,893,222         0.20%         627,340           73         Zimbabwe         14,862,924 <td>56</td> <td>Niger</td> <td>24,206,644</td> <td>0.30%</td> <td>1,266,700</td>	56	Niger	24,206,644	0.30%	1,266,700
59         Mali         20,250,833         0.30%         1,220,190           60         Romania         19,237,691         0.20%         230,170           61         Malawi         19,129,952         0.20%         94,280           62         Chile         19,116,201         0.20%         743,532           63         Kazakhstan         18,776,707         0.20%         2,699,700           64         Zambia         18,383,955         0.20%         743,390           65         Guatemala         17,915,568         0.20%         107,160           66         Ecuador         17,643,054         0.20%         248,360           67         Syria         17,500,658         0.20%         183,630           68         Netherlands         17,134,872         0.20%         183,630           69         Senegal         16,743,927         0.20%         192,530           70         Cambodia         16,718,965         0.20%         176,520           71         Chad         16,425,864         0.20%         1,259,200           72         Somalia         15,893,222         0.20%         627,340           73         Zimbabwe         14,862,924 <td>57</td> <td>Sri Lanka</td> <td>21,413,249</td> <td>0.30%</td> <td>62,710</td>	57	Sri Lanka	21,413,249	0.30%	62,710
60         Romania         19,237,691         0.20%         230,170           61         Malawi         19,129,952         0.20%         94,280           62         Chile         19,116,201         0.20%         743,532           63         Kazakhstan         18,776,707         0.20%         2,699,700           64         Zambia         18,383,955         0.20%         743,390           65         Guatemala         17,915,568         0.20%         107,160           66         Ecuador         17,643,054         0.20%         248,360           67         Syria         17,500,658         0.20%         183,630           68         Netherlands         17,134,872         0.20%         33,720           69         Senegal         16,743,927         0.20%         192,530           70         Cambodia         16,718,965         0.20%         176,520           71         Chad         16,425,864         0.20%         172,592,00           72         Somalia         15,893,222         0.20%         627,340           73         Zimbabwe         14,862,924         0.20%         627,340           74         Guinea         13,132,795 <td>58</td> <td>Burkina Faso</td> <td>20,903,273</td> <td>0.30%</td> <td>273,600</td>	58	Burkina Faso	20,903,273	0.30%	273,600
61         Malawi         19,129,952         0.20%         94,280           62         Chile         19,116,201         0.20%         743,532           63         Kazakhstan         18,776,707         0.20%         2,699,700           64         Zambia         18,383,955         0.20%         743,390           65         Guatemala         17,915,568         0.20%         107,160           66         Ecuador         17,643,054         0.20%         248,360           67         Syria         17,500,658         0.20%         183,630           68         Netherlands         17,134,872         0.20%         33,720           69         Senegal         16,743,927         0.20%         192,530           70         Cambodia         16,718,965         0.20%         176,520           71         Chad         16,425,864         0.20%         1,259,200           72         Somalia         15,893,222         0.20%         627,340           73         Zimbabwe         14,862,924         0.20%         386,850           74         Guinea         13,132,795         0.20%         245,720           75         Rwanda         12,952,218	59	Mali	20,250,833	0.30%	1,220,190
62         Chile         19,116,201         0.20%         743,532           63         Kazakhstan         18,776,707         0.20%         2,699,700           64         Zambia         18,383,955         0.20%         743,390           65         Guatemala         17,915,568         0.20%         107,160           66         Ecuador         17,643,054         0.20%         248,360           67         Syria         17,500,658         0.20%         183,630           68         Netherlands         17,134,872         0.20%         33,720           69         Senegal         16,743,927         0.20%         192,530           70         Cambodia         16,718,965         0.20%         176,520           71         Chad         16,425,864         0.20%         1,259,200           72         Somalia         15,893,222         0.20%         627,340           73         Zimbabwe         14,862,924         0.20%         245,720           75         Rwanda         12,952,218         0.20%         245,720           75         Rwanda         12,123,200         0.20%         112,760           77         Burundi         11,890,784 <td>60</td> <td>Romania</td> <td>19,237,691</td> <td>0.20%</td> <td>230,170</td>	60	Romania	19,237,691	0.20%	230,170
63         Kazakhstan         18,776,707         0.20%         2,699,700           64         Zambia         18,383,955         0.20%         743,390           65         Guatemala         17,915,568         0.20%         107,160           66         Ecuador         17,643,054         0.20%         248,360           67         Syria         17,500,658         0.20%         183,630           68         Netherlands         17,134,872         0.20%         33,720           69         Senegal         16,743,927         0.20%         192,530           70         Cambodia         16,718,965         0.20%         176,520           71         Chad         16,425,864         0.20%         12,59,200           72         Somalia         15,893,222         0.20%         627,340           73         Zimbabwe         14,862,924         0.20%         245,720           75         Rwanda         12,952,218         0.20%         24,670           76         Benin         12,123,200         0.20%         112,760           77         Burundi         11,890,784         0.20%         25,680           78         Tunisia         11,818,619	61	Malawi	19,129,952	0.20%	94,280
64         Zambia         18,383,955         0.20%         743,390           65         Guatemala         17,915,568         0.20%         107,160           66         Ecuador         17,643,054         0.20%         248,360           67         Syria         17,500,658         0.20%         183,630           68         Netherlands         17,134,872         0.20%         33,720           69         Senegal         16,743,927         0.20%         192,530           70         Cambodia         16,718,965         0.20%         176,520           71         Chad         16,425,864         0.20%         1,259,200           72         Somalia         15,893,222         0.20%         627,340           73         Zimbabwe         14,862,924         0.20%         386,850           74         Guinea         13,132,795         0.20%         245,720           75         Rwanda         12,952,218         0.20%         24,670           76         Benin         12,123,200         0.20%         112,760           77         Burundi         11,890,784         0.20%         25,680           79         Bolivia         11,673,021	62	Chile	19,116,201	0.20%	743,532
65         Guatemala         17,915,568         0.20%         107,160           66         Ecuador         17,643,054         0.20%         248,360           67         Syria         17,500,658         0.20%         183,630           68         Netherlands         17,134,872         0.20%         33,720           69         Senegal         16,743,927         0.20%         192,530           70         Cambodia         16,718,965         0.20%         176,520           71         Chad         16,425,864         0.20%         12,259,200           72         Somalia         15,893,222         0.20%         627,340           73         Zimbabwe         14,862,924         0.20%         386,850           74         Guinea         13,132,795         0.20%         245,720           75         Rwanda         12,952,218         0.20%         24,670           76         Benin         12,123,200         0.20%         112,760           77         Burundi         11,890,784         0.20%         25,680           78         Tunisia         11,818,619         0.20%         155,360           79         Bolivia         11,673,021	63	Kazakhstan	18,776,707	0.20%	2,699,700
66         Ecuador         17,643,054         0.20%         248,360           67         Syria         17,500,658         0.20%         183,630           68         Netherlands         17,134,872         0.20%         33,720           69         Senegal         16,743,927         0.20%         192,530           70         Cambodia         16,718,965         0.20%         176,520           71         Chad         16,425,864         0.20%         1,259,200           72         Somalia         15,893,222         0.20%         627,340           73         Zimbabwe         14,862,924         0.20%         386,850           74         Guinea         13,132,795         0.20%         245,720           75         Rwanda         12,952,218         0.20%         24,670           76         Benin         12,123,200         0.20%         112,760           77         Burundi         11,890,784         0.20%         25,680           78         Tunisia         11,818,619         0.20%         155,360           79         Bolivia         11,673,021         0.10%         1,083,300           80         Belgium         11,589,623	64	Zambia	18,383,955	0.20%	743,390
67         Syria         17,500,658         0.20%         183,630           68         Netherlands         17,134,872         0.20%         33,720           69         Senegal         16,743,927         0.20%         192,530           70         Cambodia         16,718,965         0.20%         176,520           71         Chad         16,425,864         0.20%         1,259,200           72         Somalia         15,893,222         0.20%         627,340           73         Zimbabwe         14,862,924         0.20%         386,850           74         Guinea         13,132,795         0.20%         245,720           75         Rwanda         12,952,218         0.20%         24,670           76         Benin         12,123,200         0.20%         112,760           77         Burundi         11,890,784         0.20%         25,680           78         Tunisia         11,818,619         0.20%         155,360           79         Bolivia         11,589,623         0.10%         1,083,300           80         Belgium         11,589,623         0.10%         27,560           82         Cuba         11,326,616	65	Guatemala	17,915,568	0.20%	107,160
68         Netherlands         17,134,872         0.20%         33,720           69         Senegal         16,743,927         0.20%         192,530           70         Cambodia         16,718,965         0.20%         176,520           71         Chad         16,425,864         0.20%         1,259,200           72         Somalia         15,893,222         0.20%         627,340           73         Zimbabwe         14,862,924         0.20%         386,850           74         Guinea         13,132,795         0.20%         245,720           75         Rwanda         12,952,218         0.20%         24,670           76         Benin         12,123,200         0.20%         112,760           77         Burundi         11,890,784         0.20%         25,680           78         Tunisia         11,818,619         0.20%         155,360           79         Bolivia         11,673,021         0.10%         1,083,300           80         Belgium         11,589,623         0.10%         27,560           82         Cuba         11,326,616         0.10%         27,560           82         Cuba         11,326,616 <t< td=""><td>66</td><td>Ecuador</td><td>17,643,054</td><td>0.20%</td><td>248,360</td></t<>	66	Ecuador	17,643,054	0.20%	248,360
69         Senegal         16,743,927         0.20%         192,530           70         Cambodia         16,718,965         0.20%         176,520           71         Chad         16,425,864         0.20%         1,259,200           72         Somalia         15,893,222         0.20%         627,340           73         Zimbabwe         14,862,924         0.20%         386,850           74         Guinea         13,132,795         0.20%         245,720           75         Rwanda         12,952,218         0.20%         24,670           76         Benin         12,123,200         0.20%         112,760           77         Burundi         11,890,784         0.20%         25,680           78         Tunisia         11,818,619         0.20%         155,360           79         Bolivia         11,673,021         0.10%         1,083,300           80         Belgium         11,589,623         0.10%         30,280           81         Haiti         11,402,528         0.10%         27,560           82         Cuba         11,326,616         0.10%         106,440           83         South Sudan         11,193,725	67	Syria	17,500,658	0.20%	183,630
70         Cambodia         16,718,965         0.20%         176,520           71         Chad         16,425,864         0.20%         1,259,200           72         Somalia         15,893,222         0.20%         627,340           73         Zimbabwe         14,862,924         0.20%         386,850           74         Guinea         13,132,795         0.20%         245,720           75         Rwanda         12,952,218         0.20%         24,670           76         Benin         12,123,200         0.20%         112,760           77         Burundi         11,890,784         0.20%         25,680           78         Tunisia         11,818,619         0.20%         155,360           79         Bolivia         11,673,021         0.10%         1,083,300           80         Belgium         11,589,623         0.10%         30,280           81         Haiti         11,402,528         0.10%         27,560           82         Cuba         11,326,616         0.10%         106,440           83         South Sudan         11,193,725         0.10%         610,952           84         Dominican Republic         10,847,910 <td>68</td> <td>Netherlands</td> <td>17,134,872</td> <td>0.20%</td> <td>33,720</td>	68	Netherlands	17,134,872	0.20%	33,720
71         Chad         16,425,864         0.20%         1,259,200           72         Somalia         15,893,222         0.20%         627,340           73         Zimbabwe         14,862,924         0.20%         386,850           74         Guinea         13,132,795         0.20%         245,720           75         Rwanda         12,952,218         0.20%         24,670           76         Benin         12,123,200         0.20%         112,760           77         Burundi         11,890,784         0.20%         25,680           78         Tunisia         11,818,619         0.20%         155,360           79         Bolivia         11,673,021         0.10%         1,083,300           80         Belgium         11,589,623         0.10%         30,280           81         Haiti         11,402,528         0.10%         27,560           82         Cuba         11,326,616         0.10%         106,440           83         South Sudan         11,193,725         0.10%         610,952           84         Dominican Republic         10,847,910         0.10%         48,320           85         Czech Republic (Czechia) <t< td=""><td>69</td><td>Senegal</td><td>16,743,927</td><td>0.20%</td><td>192,530</td></t<>	69	Senegal	16,743,927	0.20%	192,530
72         Somalia         15,893,222         0.20%         627,340           73         Zimbabwe         14,862,924         0.20%         386,850           74         Guinea         13,132,795         0.20%         245,720           75         Rwanda         12,952,218         0.20%         24,670           76         Benin         12,123,200         0.20%         112,760           77         Burundi         11,890,784         0.20%         25,680           78         Tunisia         11,818,619         0.20%         155,360           79         Bolivia         11,589,623         0.10%         1,083,300           80         Belgium         11,589,623         0.10%         30,280           81         Haiti         11,402,528         0.10%         27,560           82         Cuba         11,326,616         0.10%         106,440           83         South Sudan         11,193,725         0.10%         610,952           84         Dominican Republic         10,847,910         0.10%         48,320           85         Czech Republic (Czechia)         10,708,981         0.10%         77,240           86         Greece <td< td=""><td>70</td><td>Cambodia</td><td>16,718,965</td><td>0.20%</td><td>176,520</td></td<>	70	Cambodia	16,718,965	0.20%	176,520
73         Zimbabwe         14,862,924         0.20%         386,850           74         Guinea         13,132,795         0.20%         245,720           75         Rwanda         12,952,218         0.20%         24,670           76         Benin         12,123,200         0.20%         112,760           77         Burundi         11,890,784         0.20%         25,680           78         Tunisia         11,818,619         0.20%         155,360           79         Bolivia         11,673,021         0.10%         1,083,300           80         Belgium         11,589,623         0.10%         30,280           81         Haiti         11,402,528         0.10%         27,560           82         Cuba         11,326,616         0.10%         106,440           83         South Sudan         11,193,725         0.10%         610,952           84         Dominican Republic         10,847,910         0.10%         48,320           85         Czech Republic (Czechia)         10,708,981         0.10%         77,240           86         Greece         10,423,054         0.10%         128,900           87         Jordan	71	Chad	16,425,864	0.20%	1,259,200
74         Guinea         13,132,795         0.20%         245,720           75         Rwanda         12,952,218         0.20%         24,670           76         Benin         12,123,200         0.20%         112,760           77         Burundi         11,890,784         0.20%         25,680           78         Tunisia         11,818,619         0.20%         155,360           79         Bolivia         11,673,021         0.10%         1,083,300           80         Belgium         11,589,623         0.10%         30,280           81         Haiti         11,402,528         0.10%         27,560           82         Cuba         11,326,616         0.10%         106,440           83         South Sudan         11,193,725         0.10%         610,952           84         Dominican Republic         10,847,910         0.10%         48,320           85         Czech Republic (Czechia)         10,708,981         0.10%         77,240           86         Greece         10,423,054         0.10%         128,900           87         Jordan         10,203,134         0.10%         88,780           88         Portugal         1	72	Somalia	15,893,222	0.20%	627,340
75         Rwanda         12,952,218         0.20%         24,670           76         Benin         12,123,200         0.20%         112,760           77         Burundi         11,890,784         0.20%         25,680           78         Tunisia         11,818,619         0.20%         155,360           79         Bolivia         11,673,021         0.10%         1,083,300           80         Belgium         11,589,623         0.10%         30,280           81         Haiti         11,402,528         0.10%         27,560           82         Cuba         11,326,616         0.10%         106,440           83         South Sudan         11,193,725         0.10%         610,952           84         Dominican Republic         10,847,910         0.10%         48,320           85         Czech Republic (Czechia)         10,708,981         0.10%         77,240           86         Greece         10,423,054         0.10%         128,900           87         Jordan         10,203,134         0.10%         88,780           88         Portugal         10,196,709         0.10%         91,590           89         Azerbaijan <t< td=""><td>73</td><td>Zimbabwe</td><td>14,862,924</td><td>0.20%</td><td>386,850</td></t<>	73	Zimbabwe	14,862,924	0.20%	386,850
76         Benin         12,123,200         0.20%         112,760           77         Burundi         11,890,784         0.20%         25,680           78         Tunisia         11,818,619         0.20%         155,360           79         Bolivia         11,673,021         0.10%         1,083,300           80         Belgium         11,589,623         0.10%         30,280           81         Haiti         11,402,528         0.10%         27,560           82         Cuba         11,326,616         0.10%         106,440           83         South Sudan         11,193,725         0.10%         610,952           84         Dominican Republic         10,847,910         0.10%         48,320           85         Czech Republic (Czechia)         10,708,981         0.10%         77,240           86         Greece         10,423,054         0.10%         128,900           87         Jordan         10,203,134         0.10%         88,780           88         Portugal         10,196,709         0.10%         91,590           89         Azerbaijan         10,139,177         0.10%         82,658	74	Guinea	13,132,795	0.20%	245,720
77         Burundi         11,890,784         0.20%         25,680           78         Tunisia         11,818,619         0.20%         155,360           79         Bolivia         11,673,021         0.10%         1,083,300           80         Belgium         11,589,623         0.10%         30,280           81         Haiti         11,402,528         0.10%         27,560           82         Cuba         11,326,616         0.10%         106,440           83         South Sudan         11,193,725         0.10%         610,952           84         Dominican Republic         10,847,910         0.10%         48,320           85         Czech Republic (Czechia)         10,708,981         0.10%         77,240           86         Greece         10,423,054         0.10%         128,900           87         Jordan         10,203,134         0.10%         88,780           88         Portugal         10,196,709         0.10%         91,590           89         Azerbaijan         10,139,177         0.10%         82,658	75	Rwanda	12,952,218	0.20%	24,670
78         Tunisia         11,818,619         0.20%         155,360           79         Bolivia         11,673,021         0.10%         1,083,300           80         Belgium         11,589,623         0.10%         30,280           81         Haiti         11,402,528         0.10%         27,560           82         Cuba         11,326,616         0.10%         106,440           83         South Sudan         11,193,725         0.10%         610,952           84         Dominican Republic         10,847,910         0.10%         48,320           85         Czech Republic (Czechia)         10,708,981         0.10%         77,240           86         Greece         10,423,054         0.10%         128,900           87         Jordan         10,203,134         0.10%         88,780           88         Portugal         10,196,709         0.10%         91,590           89         Azerbaijan         10,139,177         0.10%         82,658	76	Benin	12,123,200	0.20%	112,760
79         Bolivia         11,673,021         0.10%         1,083,300           80         Belgium         11,589,623         0.10%         30,280           81         Haiti         11,402,528         0.10%         27,560           82         Cuba         11,326,616         0.10%         106,440           83         South Sudan         11,193,725         0.10%         610,952           84         Dominican Republic         10,847,910         0.10%         48,320           85         Czech Republic (Czechia)         10,708,981         0.10%         77,240           86         Greece         10,423,054         0.10%         128,900           87         Jordan         10,203,134         0.10%         88,780           88         Portugal         10,196,709         0.10%         91,590           89         Azerbaijan         10,139,177         0.10%         82,658	77	Burundi	11,890,784	0.20%	25,680
80         Belgium         11,589,623         0.10%         30,280           81         Haiti         11,402,528         0.10%         27,560           82         Cuba         11,326,616         0.10%         106,440           83         South Sudan         11,193,725         0.10%         610,952           84         Dominican Republic         10,847,910         0.10%         48,320           85         Czech Republic (Czechia)         10,708,981         0.10%         77,240           86         Greece         10,423,054         0.10%         128,900           87         Jordan         10,203,134         0.10%         88,780           88         Portugal         10,196,709         0.10%         91,590           89         Azerbaijan         10,139,177         0.10%         82,658	78	Tunisia	11,818,619	0.20%	155,360
81         Haiti         11,402,528         0.10%         27,560           82         Cuba         11,326,616         0.10%         106,440           83         South Sudan         11,193,725         0.10%         610,952           84         Dominican Republic         10,847,910         0.10%         48,320           85         Czech Republic (Czechia)         10,708,981         0.10%         77,240           86         Greece         10,423,054         0.10%         128,900           87         Jordan         10,203,134         0.10%         88,780           88         Portugal         10,196,709         0.10%         91,590           89         Azerbaijan         10,139,177         0.10%         82,658	79	Bolivia	11,673,021	0.10%	1,083,300
82         Cuba         11,326,616         0.10%         106,440           83         South Sudan         11,193,725         0.10%         610,952           84         Dominican Republic         10,847,910         0.10%         48,320           85         Czech Republic (Czechia)         10,708,981         0.10%         77,240           86         Greece         10,423,054         0.10%         128,900           87         Jordan         10,203,134         0.10%         88,780           88         Portugal         10,196,709         0.10%         91,590           89         Azerbaijan         10,139,177         0.10%         82,658	80	Belgium	11,589,623	0.10%	30,280
83         South Sudan         11,193,725         0.10%         610,952           84         Dominican Republic         10,847,910         0.10%         48,320           85         Czech Republic (Czechia)         10,708,981         0.10%         77,240           86         Greece         10,423,054         0.10%         128,900           87         Jordan         10,203,134         0.10%         88,780           88         Portugal         10,196,709         0.10%         91,590           89         Azerbaijan         10,139,177         0.10%         82,658	81	Haiti	11,402,528	0.10%	27,560
84         Dominican Republic         10,847,910         0.10%         48,320           85         Czech Republic (Czechia)         10,708,981         0.10%         77,240           86         Greece         10,423,054         0.10%         128,900           87         Jordan         10,203,134         0.10%         88,780           88         Portugal         10,196,709         0.10%         91,590           89         Azerbaijan         10,139,177         0.10%         82,658	82	Cuba	11,326,616	0.10%	106,440
85         Czech Republic (Czechia)         10,708,981         0.10%         77,240           86         Greece         10,423,054         0.10%         128,900           87         Jordan         10,203,134         0.10%         88,780           88         Portugal         10,196,709         0.10%         91,590           89         Azerbaijan         10,139,177         0.10%         82,658	83	South Sudan	11,193,725	0.10%	610,952
86         Greece         10,423,054         0.10%         128,900           87         Jordan         10,203,134         0.10%         88,780           88         Portugal         10,196,709         0.10%         91,590           89         Azerbaijan         10,139,177         0.10%         82,658	84	Dominican Republic	10,847,910	0.10%	48,320
87         Jordan         10,203,134         0.10%         88,780           88         Portugal         10,196,709         0.10%         91,590           89         Azerbaijan         10,139,177         0.10%         82,658	85	Czech Republic (Czechia)	10,708,981	0.10%	77,240
88         Portugal         10,196,709         0.10%         91,590           89         Azerbaijan         10,139,177         0.10%         82,658	86	Greece	10,423,054	0.10%	128,900
89 Azerbaijan 10,139,177 0.10% 82,658	87	Jordan	10,203,134	0.10%	88,780
	88	Portugal	10,196,709	0.10%	91,590
90 Sweden 10,099,265 0.10% 410,340	89	Azerbaijan	10,139,177	0.10%	82,658
	90	Sweden	10,099,265	0.10%	410,340

92         United Arab Emirates         9,890,402         0.10%         83,600           93         Hungary         9,660,351         0.10%         90,530           94         Tajikistan         9,537,645         0.10%         139,960           95         Belarus         9,449,323         0.10%         202,910           96         Austria         9,006,398         0.10%         82,409           97         Papua New Guinea         8,947,024         0.10%         452,860           98         Serbia         8,737,371         0.10%         452,860           99         Israel         8,655,535         0.10%         21,640           100         Switzerland         8,654,622         0.10%         39,516           101         Togo         8,278,724         0.10%         54,390           102         Sierra Leone         7,976,983         0.10%         72,180           103         Laos         7,275,560         0.10%         397,300           104         Paraguay         7,132,538         0.10%         397,300           105         Bulgaria         6,948,445         0.10%         108,560           106         Libya         6,871,	91	Honduras	9,904,607	0.10%	111,890
94         Tajikistan         9,537,645         0.10%         139,960           95         Belarus         9,449,323         0.10%         202,910           96         Austria         9,006,398         0.10%         82,409           97         Papua New Guinea         8,947,024         0.10%         452,860           98         Serbia         8,737,371         0.10%         87,460           99         Israel         8,655,535         0.10%         21,640           100         Switzerland         8,654,622         0.10%         39,516           101         Togo         8,278,724         0.10%         54,390           102         Sierra Leone         7,976,983         0.10%         72,180           103         Laos         7,275,560         0.10%         230,800           104         Paraguay         7,132,538         0.10%         397,300           105         Bulgaria         6,948,445         0.10%         108,560           106         Libya         6,871,292         0.10%         1,759,540           107         Lebanon         6,825,445         0.10%         10,230           108         Nicaragua         6,624,554 <td>92</td> <td>United Arab Emirates</td> <td>9,890,402</td> <td>0.10%</td> <td>83,600</td>	92	United Arab Emirates	9,890,402	0.10%	83,600
95         Belarus         9,449,323         0.10%         202,910           96         Austria         9,006,398         0.10%         82,409           97         Papua New Guinea         8,947,024         0.10%         452,860           98         Serbia         8,737,371         0.10%         87,460           99         Israel         8,655,535         0.10%         21,640           100         Switzerland         8,654,622         0.10%         39,516           101         Togo         8,278,724         0.10%         54,390           102         Sierra Leone         7,976,983         0.10%         72,180           103         Laos         7,275,560         0.10%         230,800           104         Paraguay         7,132,538         0.10%         397,300           105         Bulgaria         6,948,445         0.10%         108,560           106         Libya         6,821,292         0.10%         1,759,540           107         Lebanon         6,825,445         0.10%         120,340           109         Kyrgyzstan         6,524,195         0.10%         120,340           109         Kyrgyzstan         6,524,195<	93	Hungary	9,660,351	0.10%	90,530
96         Austria         9,006,398         0.10%         82,409           97         Papua New Guinea         8,947,024         0.10%         452,860           98         Serbia         8,737,371         0.10%         87,460           99         Israel         8,655,535         0.10%         21,640           100         Switzerland         8,654,622         0.10%         39,516           101         Togo         8,278,724         0.10%         54,390           102         Sierra Leone         7,976,983         0.10%         72,180           103         Laos         7,275,560         0.10%         230,800           104         Paraguay         7,132,538         0.10%         397,300           105         Bulgaria         6,948,445         0.10%         108,560           106         Libya         6,871,292         0.10%         1,759,540           107         Lebanon         6,825,445         0.10%         10,230           108         Nicaragua         6,624,554         0.10%         120,340           109         Kyrgyzstan         6,524,195         0.10%         20,720           111         Turkmenistan         6,031,2	94	Tajikistan	9,537,645	0.10%	139,960
97         Papua New Guinea         8,947,024         0.10%         452,860           98         Serbia         8,737,371         0.10%         87,460           99         Israel         8,655,535         0.10%         21,640           100         Switzerland         8,654,622         0.10%         39,516           101         Togo         8,278,724         0.10%         54,390           102         Sierra Leone         7,976,983         0.10%         72,180           103         Laos         7,275,560         0.10%         230,800           104         Paraguay         7,132,538         0.10%         397,300           105         Bulgaria         6,948,445         0.10%         108,560           106         Libya         6,871,292         0.10%         1,759,540           107         Lebanon         6,825,445         0.10%         10,230           108         Nicaragua         6,624,554         0.10%         102,340           109         Kyrgyzstan         6,524,195         0.10%         191,800           110         El Salvador         6,486,205         0.10%         20,720           111         Turkmenistan         6	95	Belarus	9,449,323	0.10%	202,910
98         Serbia         8,737,371         0.10%         87,460           99         Israel         8,655,535         0.10%         21,640           100         Switzerland         8,655,535         0.10%         39,516           101         Togo         8,278,724         0.10%         54,390           102         Sierra Leone         7,976,983         0.10%         72,180           103         Laos         7,275,560         0.10%         230,800           104         Paraguay         7,132,538         0.10%         397,300           105         Bulgaria         6,948,445         0.10%         108,560           106         Libya         6,871,292         0.10%         1,759,540           107         Lebanon         6,825,445         0.10%         10,230           108         Nicaragua         6,624,554         0.10%         120,340           109         Kyrgyzstan         6,524,195         0.10%         191,800           110         El Salvador         6,486,205         0.10%         20,720           111         Turkmenistan         6,031,200         0.10%         469,930           112         Singapore         5,850,3	96	Austria	9,006,398	0.10%	82,409
99         Israel         8,655,535         0.10%         21,640           100         Switzerland         8,654,622         0.10%         39,516           101         Togo         8,278,724         0.10%         54,390           102         Sierra Leone         7,976,983         0.10%         72,180           103         Laos         7,275,560         0.10%         230,800           104         Paraguay         7,132,538         0.10%         397,300           105         Bulgaria         6,948,445         0.10%         108,560           106         Libya         6,871,292         0.10%         1,759,540           107         Lebanon         6,825,445         0.10%         10,230           108         Nicaragua         6,624,554         0.10%         120,340           109         Kyrgyzstan         6,524,195         0.10%         191,800           110         El Salvador         6,486,205         0.10%         20,720           111         Turkmenistan         6,031,200         0.10%         469,930           112         Singapore         5,850,342         0.10%         42,430           114         Finland         5,540	97	Papua New Guinea	8,947,024	0.10%	452,860
100         Switzerland         8,654,622         0.10%         39,516           101         Togo         8,278,724         0.10%         54,390           102         Sierra Leone         7,976,983         0.10%         72,180           103         Laos         7,275,560         0.10%         230,800           104         Paraguay         7,132,538         0.10%         397,300           105         Bulgaria         6,948,445         0.10%         108,560           106         Libya         6,871,292         0.10%         17,759,540           107         Lebanon         6,825,445         0.10%         10,230           108         Nicaragua         6,624,554         0.10%         120,340           109         Kyrgyzstan         6,524,195         0.10%         120,340           109         Kyrgyzstan         6,524,195         0.10%         191,800           110         El Salvador         6,486,205         0.10%         191,800           110         El Salvador         6,486,205         0.10%         20,720           111         Turkmenistan         6,031,200         0.10%         469,930           112         Singapore	98	Serbia	8,737,371	0.10%	87,460
101         Togo         8,278,724         0.10%         54,390           102         Sierra Leone         7,976,983         0.10%         72,180           103         Laos         7,275,560         0.10%         230,800           104         Paraguay         7,132,538         0.10%         397,300           105         Bulgaria         6,948,445         0.10%         108,560           106         Libya         6,871,292         0.10%         1,759,540           107         Lebanon         6,825,445         0.10%         10,230           108         Nicaragua         6,624,554         0.10%         120,340           109         Kyrgyzstan         6,524,195         0.10%         191,800           110         El Salvador         6,486,205         0.10%         191,800           110         El Salvador         6,486,205         0.10%         20,720           111         Turkmenistan         6,031,200         0.10%         469,930           112         Singapore         5,850,342         0.10%         469,930           113         Denmark         5,792,202         0.10%         42,430           114         Finland         5	99	Israel	8,655,535	0.10%	21,640
102         Sierra Leone         7,976,983         0.10%         72,180           103         Laos         7,275,560         0.10%         230,800           104         Paraguay         7,132,538         0.10%         397,300           105         Bulgaria         6,948,445         0.10%         108,560           106         Libya         6,871,292         0.10%         1,759,540           107         Lebanon         6,825,445         0.10%         10,230           108         Nicaragua         6,624,554         0.10%         120,340           109         Kyrgyzstan         6,524,195         0.10%         191,800           110         El Salvador         6,486,205         0.10%         20,720           111         Turkmenistan         6,031,200         0.10%         469,930           112         Singapore         5,850,342         0.10%         469,930           113         Denmark         5,792,202         0.10%         42,430           114         Finland         5,540,720         0.10%         303,890           115         Congo         5,518,087         0.10%         341,500           116         Slovakia         5,	100	Switzerland	8,654,622	0.10%	39,516
103         Laos         7,275,560         0.10%         230,800           104         Paraguay         7,132,538         0.10%         397,300           105         Bulgaria         6,948,445         0.10%         108,560           106         Libya         6,871,292         0.10%         1,759,540           107         Lebanon         6,825,445         0.10%         10,230           108         Nicaragua         6,624,554         0.10%         120,340           109         Kyrgyzstan         6,524,195         0.10%         120,340           110         El Salvador         6,486,205         0.10%         20,720           111         Turkmenistan         6,031,200         0.10%         469,930           112         Singapore         5,850,342         0.10%         700           113         Denmark         5,792,202         0.10%         42,430           114         Finland         5,540,720         0.10%         303,890           115         Congo         5,518,087         0.10%         341,500           116         Slovakia         5,459,642         0.10%         48,088           117         Norway         5,421,241 <td>101</td> <td>Togo</td> <td>8,278,724</td> <td>0.10%</td> <td>54,390</td>	101	Togo	8,278,724	0.10%	54,390
104         Paraguay         7,132,538         0.10%         397,300           105         Bulgaria         6,948,445         0.10%         108,560           106         Libya         6,871,292         0.10%         1,759,540           107         Lebanon         6,825,445         0.10%         10,230           108         Nicaragua         6,624,554         0.10%         120,340           109         Kyrgyzstan         6,524,195         0.10%         191,800           110         El Salvador         6,486,205         0.10%         20,720           111         Turkmenistan         6,031,200         0.10%         469,930           112         Singapore         5,850,342         0.10%         469,930           113         Denmark         5,792,202         0.10%         42,430           114         Finland         5,540,720         0.10%         303,890           115         Congo         5,518,087         0.10%         341,500           116         Slovakia         5,459,642         0.10%         48,088           117         Norway         5,421,241         0.10%         365,268           118         Oman         5,106,62	102	Sierra Leone	7,976,983	0.10%	72,180
105         Bulgaria         6,948,445         0.10%         108,560           106         Libya         6,871,292         0.10%         1,759,540           107         Lebanon         6,825,445         0.10%         10,230           108         Nicaragua         6,624,554         0.10%         120,340           109         Kyrgyzstan         6,524,195         0.10%         191,800           110         El Salvador         6,486,205         0.10%         20,720           111         Turkmenistan         6,031,200         0.10%         469,930           112         Singapore         5,850,342         0.10%         700           113         Denmark         5,792,202         0.10%         42,430           114         Finland         5,540,720         0.10%         303,890           115         Congo         5,518,087         0.10%         341,500           116         Slovakia         5,459,642         0.10%         365,268           117         Norway         5,421,241         0.10%         365,268           118         Oman         5,106,626         0.10%         309,500           119         State of Palestine         5	103	Laos	7,275,560	0.10%	230,800
106         Libya         6,871,292         0.10%         1,759,540           107         Lebanon         6,825,445         0.10%         10,230           108         Nicaragua         6,624,554         0.10%         120,340           109         Kyrgyzstan         6,524,195         0.10%         191,800           110         El Salvador         6,486,205         0.10%         20,720           111         Turkmenistan         6,031,200         0.10%         469,930           112         Singapore         5,850,342         0.10%         700           113         Denmark         5,792,202         0.10%         42,430           114         Finland         5,540,720         0.10%         303,890           115         Congo         5,518,087         0.10%         341,500           116         Slovakia         5,459,642         0.10%         48,088           117         Norway         5,421,241         0.10%         365,268           118         Oman         5,106,626         0.10%         309,500           119         State of Palestine         5,101,414         0.10%         6,020           120         Costa Rica         5,	104	Paraguay	7,132,538	0.10%	397,300
107         Lebanon         6,825,445         0.10%         10,230           108         Nicaragua         6,624,554         0.10%         120,340           109         Kyrgyzstan         6,524,195         0.10%         191,800           110         El Salvador         6,486,205         0.10%         20,720           111         Turkmenistan         6,031,200         0.10%         469,930           112         Singapore         5,850,342         0.10%         700           113         Denmark         5,792,202         0.10%         42,430           114         Finland         5,540,720         0.10%         303,890           115         Congo         5,518,087         0.10%         341,500           116         Slovakia         5,459,642         0.10%         365,268           118         Oman         5,106,626         0.10%         309,500           119         State of Palestine         5,101,414         0.10%         6,020           120         Costa Rica         5,094,118         0.10%         51,060           121         Liberia         5,057,681         0.10%         68,890           122         Ireland         4,	105	Bulgaria	6,948,445	0.10%	108,560
108         Nicaragua         6,624,554         0.10%         120,340           109         Kyrgyzstan         6,524,195         0.10%         191,800           110         El Salvador         6,486,205         0.10%         20,720           111         Turkmenistan         6,031,200         0.10%         469,930           112         Singapore         5,850,342         0.10%         700           113         Denmark         5,792,202         0.10%         42,430           114         Finland         5,540,720         0.10%         303,890           115         Congo         5,518,087         0.10%         341,500           116         Slovakia         5,459,642         0.10%         48,088           117         Norway         5,421,241         0.10%         365,268           118         Oman         5,106,626         0.10%         309,500           119         State of Palestine         5,101,414         0.10%         6,020           120         Costa Rica         5,094,118         0.10%         51,060           121         Liberia         5,057,681         0.10%         96,320           122         Ireland         4,9	106	Libya	6,871,292	0.10%	1,759,540
109         Kyrgyzstan         6,524,195         0.10%         191,800           110         El Salvador         6,486,205         0.10%         20,720           111         Turkmenistan         6,031,200         0.10%         469,930           112         Singapore         5,850,342         0.10%         700           113         Denmark         5,792,202         0.10%         42,430           114         Finland         5,540,720         0.10%         303,890           115         Congo         5,518,087         0.10%         341,500           116         Slovakia         5,459,642         0.10%         365,268           118         Oman         5,106,626         0.10%         309,500           119         State of Palestine         5,101,414         0.10%         6,020           120         Costa Rica         5,094,118         0.10%         51,060           121         Liberia         5,057,681         0.10%         96,320           122         Ireland         4,937,786         0.10%         68,890           123         Central African Republic         4,829,767         0.10%         622,980           124         New Zealand<	107	Lebanon	6,825,445	0.10%	10,230
110         El Salvador         6,486,205         0.10%         20,720           111         Turkmenistan         6,031,200         0.10%         469,930           112         Singapore         5,850,342         0.10%         700           113         Denmark         5,792,202         0.10%         42,430           114         Finland         5,540,720         0.10%         303,890           115         Congo         5,518,087         0.10%         341,500           116         Slovakia         5,459,642         0.10%         48,088           117         Norway         5,421,241         0.10%         365,268           118         Oman         5,106,626         0.10%         309,500           119         State of Palestine         5,101,414         0.10%         6,020           120         Costa Rica         5,094,118         0.10%         51,060           121         Liberia         5,057,681         0.10%         96,320           122         Ireland         4,937,786         0.10%         68,890           123         Central African Republic         4,829,767         0.10%         622,980           124         New Zealand	108	Nicaragua	6,624,554	0.10%	120,340
111         Turkmenistan         6,031,200         0.10%         469,930           112         Singapore         5,850,342         0.10%         700           113         Denmark         5,792,202         0.10%         42,430           114         Finland         5,540,720         0.10%         303,890           115         Congo         5,518,087         0.10%         341,500           116         Slovakia         5,459,642         0.10%         48,088           117         Norway         5,421,241         0.10%         365,268           118         Oman         5,106,626         0.10%         309,500           119         State of Palestine         5,101,414         0.10%         6,020           120         Costa Rica         5,094,118         0.10%         51,060           121         Liberia         5,057,681         0.10%         96,320           122         Ireland         4,937,786         0.10%         68,890           123         Central African Republic         4,829,767         0.10%         622,980           124         New Zealand         4,822,233         0.10%         263,310           125         Mauritania	109		6,524,195	0.10%	191,800
112         Singapore         5,850,342         0.10%         700           113         Denmark         5,792,202         0.10%         42,430           114         Finland         5,540,720         0.10%         303,890           115         Congo         5,518,087         0.10%         341,500           116         Slovakia         5,459,642         0.10%         48,088           117         Norway         5,421,241         0.10%         365,268           118         Oman         5,106,626         0.10%         309,500           119         State of Palestine         5,101,414         0.10%         6,020           120         Costa Rica         5,094,118         0.10%         51,060           121         Liberia         5,057,681         0.10%         96,320           122         Ireland         4,937,786         0.10%         68,890           123         Central African Republic         4,829,767         0.10%         622,980           124         New Zealand         4,822,233         0.10%         263,310           125         Mauritania         4,649,658         0.10%         1,030,700           126         Panama	110	El Salvador	6,486,205	0.10%	20,720
113         Denmark         5,792,202         0.10%         42,430           114         Finland         5,540,720         0.10%         303,890           115         Congo         5,518,087         0.10%         341,500           116         Slovakia         5,459,642         0.10%         48,088           117         Norway         5,421,241         0.10%         365,268           118         Oman         5,106,626         0.10%         309,500           119         State of Palestine         5,101,414         0.10%         6,020           120         Costa Rica         5,094,118         0.10%         51,060           121         Liberia         5,057,681         0.10%         96,320           122         Ireland         4,937,786         0.10%         68,890           123         Central African Republic         4,829,767         0.10%         622,980           124         New Zealand         4,822,233         0.10%         263,310           125         Mauritania         4,649,658         0.10%         1,030,700           126         Panama         4,314,767         0.10%         74,340           127         Kuwait	111	Turkmenistan	6,031,200	0.10%	469,930
114         Finland         5,540,720         0.10%         303,890           115         Congo         5,518,087         0.10%         341,500           116         Slovakia         5,459,642         0.10%         48,088           117         Norway         5,421,241         0.10%         365,268           118         Oman         5,106,626         0.10%         309,500           119         State of Palestine         5,101,414         0.10%         6,020           120         Costa Rica         5,094,118         0.10%         51,060           121         Liberia         5,057,681         0.10%         96,320           122         Ireland         4,937,786         0.10%         68,890           123         Central African Republic         4,829,767         0.10%         622,980           124         New Zealand         4,822,233         0.10%         263,310           125         Mauritania         4,649,658         0.10%         1,030,700           126         Panama         4,314,767         0.10%         74,340           127         Kuwait         4,270,571         0.10%         74,340           129         Moldova	112	Singapore	5,850,342	0.10%	700
115         Congo         5,518,087         0.10%         341,500           116         Slovakia         5,459,642         0.10%         48,088           117         Norway         5,421,241         0.10%         365,268           118         Oman         5,106,626         0.10%         309,500           119         State of Palestine         5,101,414         0.10%         6,020           120         Costa Rica         5,094,118         0.10%         51,060           121         Liberia         5,057,681         0.10%         96,320           122         Ireland         4,937,786         0.10%         68,890           123         Central African Republic         4,829,767         0.10%         622,980           124         New Zealand         4,822,233         0.10%         263,310           125         Mauritania         4,649,658         0.10%         1,030,700           126         Panama         4,314,767         0.10%         74,340           127         Kuwait         4,270,571         0.10%         74,340           128         Croatia         4,105,267         0.10%         55,960           129         Moldova	113	Denmark	5,792,202	0.10%	42,430
116         Slovakia         5,459,642         0.10%         48,088           117         Norway         5,421,241         0.10%         365,268           118         Oman         5,106,626         0.10%         309,500           119         State of Palestine         5,101,414         0.10%         6,020           120         Costa Rica         5,094,118         0.10%         51,060           121         Liberia         5,057,681         0.10%         96,320           122         Ireland         4,937,786         0.10%         68,890           123         Central African Republic         4,829,767         0.10%         622,980           124         New Zealand         4,822,233         0.10%         263,310           125         Mauritania         4,649,658         0.10%         1,030,700           126         Panama         4,314,767         0.10%         74,340           127         Kuwait         4,270,571         0.10%         17,820           128         Croatia         4,105,267         0.10%         55,960           129         Moldova         4,033,963         0.10%         32,850	114	Finland	5,540,720	0.10%	303,890
117         Norway         5,421,241         0.10%         365,268           118         Oman         5,106,626         0.10%         309,500           119         State of Palestine         5,101,414         0.10%         6,020           120         Costa Rica         5,094,118         0.10%         51,060           121         Liberia         5,057,681         0.10%         96,320           122         Ireland         4,937,786         0.10%         68,890           123         Central African Republic         4,829,767         0.10%         622,980           124         New Zealand         4,822,233         0.10%         263,310           125         Mauritania         4,649,658         0.10%         1,030,700           126         Panama         4,314,767         0.10%         74,340           127         Kuwait         4,270,571         0.10%         17,820           128         Croatia         4,105,267         0.10%         55,960           129         Moldova         4,033,963         0.10%         32,850	115	Congo	5,518,087	0.10%	341,500
118         Oman         5,106,626         0.10%         309,500           119         State of Palestine         5,101,414         0.10%         6,020           120         Costa Rica         5,094,118         0.10%         51,060           121         Liberia         5,057,681         0.10%         96,320           122         Ireland         4,937,786         0.10%         68,890           123         Central African Republic         4,829,767         0.10%         622,980           124         New Zealand         4,822,233         0.10%         263,310           125         Mauritania         4,649,658         0.10%         1,030,700           126         Panama         4,314,767         0.10%         74,340           127         Kuwait         4,270,571         0.10%         17,820           128         Croatia         4,105,267         0.10%         55,960           129         Moldova         4,033,963         0.10%         32,850	116	Slovakia	5,459,642	0.10%	48,088
119         State of Palestine         5,101,414         0.10%         6,020           120         Costa Rica         5,094,118         0.10%         51,060           121         Liberia         5,057,681         0.10%         96,320           122         Ireland         4,937,786         0.10%         68,890           123         Central African Republic         4,829,767         0.10%         622,980           124         New Zealand         4,822,233         0.10%         263,310           125         Mauritania         4,649,658         0.10%         1,030,700           126         Panama         4,314,767         0.10%         74,340           127         Kuwait         4,270,571         0.10%         17,820           128         Croatia         4,105,267         0.10%         55,960           129         Moldova         4,033,963         0.10%         32,850	117	Norway	5,421,241	0.10%	365,268
120         Costa Rica         5,094,118         0.10%         51,060           121         Liberia         5,057,681         0.10%         96,320           122         Ireland         4,937,786         0.10%         68,890           123         Central African Republic         4,829,767         0.10%         622,980           124         New Zealand         4,822,233         0.10%         263,310           125         Mauritania         4,649,658         0.10%         1,030,700           126         Panama         4,314,767         0.10%         74,340           127         Kuwait         4,270,571         0.10%         17,820           128         Croatia         4,105,267         0.10%         55,960           129         Moldova         4,033,963         0.10%         32,850	118	Oman	5,106,626	0.10%	309,500
121         Liberia         5,057,681         0.10%         96,320           122         Ireland         4,937,786         0.10%         68,890           123         Central African Republic         4,829,767         0.10%         622,980           124         New Zealand         4,822,233         0.10%         263,310           125         Mauritania         4,649,658         0.10%         1,030,700           126         Panama         4,314,767         0.10%         74,340           127         Kuwait         4,270,571         0.10%         17,820           128         Croatia         4,105,267         0.10%         55,960           129         Moldova         4,033,963         0.10%         32,850	119	State of Palestine	5,101,414	0.10%	6,020
122         Ireland         4,937,786         0.10%         68,890           123         Central African Republic         4,829,767         0.10%         622,980           124         New Zealand         4,822,233         0.10%         263,310           125         Mauritania         4,649,658         0.10%         1,030,700           126         Panama         4,314,767         0.10%         74,340           127         Kuwait         4,270,571         0.10%         17,820           128         Croatia         4,105,267         0.10%         55,960           129         Moldova         4,033,963         0.10%         32,850	120	Costa Rica	5,094,118	0.10%	51,060
123         Central African Republic         4,829,767         0.10%         622,980           124         New Zealand         4,822,233         0.10%         263,310           125         Mauritania         4,649,658         0.10%         1,030,700           126         Panama         4,314,767         0.10%         74,340           127         Kuwait         4,270,571         0.10%         17,820           128         Croatia         4,105,267         0.10%         55,960           129         Moldova         4,033,963         0.10%         32,850	121	Liberia	5,057,681	0.10%	96,320
124         New Zealand         4,822,233         0.10%         263,310           125         Mauritania         4,649,658         0.10%         1,030,700           126         Panama         4,314,767         0.10%         74,340           127         Kuwait         4,270,571         0.10%         17,820           128         Croatia         4,105,267         0.10%         55,960           129         Moldova         4,033,963         0.10%         32,850	122	Ireland	4,937,786	0.10%	68,890
125         Mauritania         4,649,658         0.10%         1,030,700           126         Panama         4,314,767         0.10%         74,340           127         Kuwait         4,270,571         0.10%         17,820           128         Croatia         4,105,267         0.10%         55,960           129         Moldova         4,033,963         0.10%         32,850	123	Central African Republic	4,829,767	0.10%	622,980
126       Panama       4,314,767       0.10%       74,340         127       Kuwait       4,270,571       0.10%       17,820         128       Croatia       4,105,267       0.10%       55,960         129       Moldova       4,033,963       0.10%       32,850	124	New Zealand	4,822,233	0.10%	263,310
127         Kuwait         4,270,571         0.10%         17,820           128         Croatia         4,105,267         0.10%         55,960           129         Moldova         4,033,963         0.10%         32,850	125	Mauritania	4,649,658	0.10%	1,030,700
128         Croatia         4,105,267         0.10%         55,960           129         Moldova         4,033,963         0.10%         32,850	126	Panama	4,314,767	0.10%	74,340
129 Moldova 4,033,963 0.10% 32,850	127	Kuwait	4,270,571	0.10%	17,820
129 Moldova 4,033,963 0.10% 32,850	128	Croatia	4,105,267	0.10%	55,960
	129	Moldova		0.10%	
130   Georgia   3,989,107   0.10%   69,490	130	Georgia	3,989,167	0.10%	69,490

131	Eritrea	3,546,421	0%	101,000
132	Uruguay	3,473,730	0%	175,020
133	Bosnia and Herzegovina	3,280,819	0%	51,000
134	Mongolia	3,278,290	0%	1,553,560
135	Armenia	2,963,243	0%	28,470
136	Jamaica	2,961,167	0%	10,830
137	Qatar	2,881,053	0%	11,610
138	Albania	2,877,797	0%	27,400
139	Lithuania	2,722,289	0%	62,674
140	Namibia	2,540,905	0%	823,290
141	Gambia	2,416,668	0%	10,120
142	Botswana	2,351,627	0%	566,730
143	Gabon	2,225,734	0%	257,670
144	Lesotho	2,142,249	0%	30,360
145	North Macedonia	2,083,374	0%	25,220
146	Slovenia	2,078,938	0%	20,140
147	Guinea-Bissau	1,968,001	0%	28,120
148	Latvia	1,886,198	0%	62,200
149	Bahrain	1,701,575	0%	760
150	Equatorial Guinea	1,402,985	0%	28,050
151	Trinidad and Tobago	1,399,488	0%	5,130
152	Estonia	1,326,535	0%	42,390
153	Timor-Leste	1,318,445	0%	14,870
154	Mauritius	1,271,768	0%	2,030
155	Cyprus	1,207,359	0%	9,240
156	Eswatini	1,160,164	0%	17,200
157	Djibouti	988,000	0%	23,180
158	Fiji	896,445	0%	18,270
159	Comoros	869,601	0%	1,861
160	Guyana	786,552	0%	196,850
161	Bhutan	771,608	0%	38,117
162	Solomon Islands	686,884	0%	27,990
163	Montenegro	628,066	0%	13,450
164	Luxembourg	625,978	0%	2,590
165	Suriname	586,632	0%	156,000
166	Cabo Verde	555,987	0%	4,030
167	Micronesia	548,914	0%	700
168	Maldives	540,544	0%	300
169	Malta	441,543	0%	320
170		437,479		5,270

171	Belize	397,628	0%	22,810
172	Bahamas	393,244	0%	10,010
173	Iceland	341,243	0%	100,250
174	Vanuatu	307,145	0%	12,190
175	Barbados	287,375	0%	430
176	Sao Tome & Principe	219,159	0%	960
177	Samoa	198,414	0%	2,830
178	Saint Lucia	183,627	0%	610
179	Kiribati	119,449	0%	810
180	Grenada	112,523	0%	340
181	St. Vincent & Grenadines	110,940	0%	390
182	Tonga	105,695	0%	720
183	Seychelles	98,347	0%	460
184	Antigua and Barbuda	97,929	0%	440
185	Andorra	77,265	0%	470
186	Dominica	71,986	0%	750
187	Marshall Islands	59,190	0%	180
188	Saint Kitts & Nevis	53,199	0%	260
189	Monaco	39,242	0%	1
190	Liechtenstein	38,128	0%	160
191	San Marino	33,931	0%	60
192	Palau	18,094	0%	460
193	Tuvalu	11,792	0%	30
194	Nauru	10,824	0%	20
195	Holy See	801	0%	0

### IV. <u>Largest Nations by Size</u>

A. Top 10 Largest Countries in the World (by total area km²) 2022:

- Russia 17,098,250 km<sup>2</sup>
- Canada 9,879,750 km<sup>2</sup>
- China 9,600,013 km<sup>2</sup>
- United States 9,525,067 9,831,510 km<sup>2</sup>
- Brazil 8,515,770 km<sup>2</sup>
- Australia 7,741,220 km<sup>2</sup>
- India  $-3,287,260 \text{ km}^2$
- Argentina  $-2,780,400 \text{ km}^2$
- Kazakhstan 2,724,902 km²
- Algeria 2,381,741 km²

### V. <u>Superpower Nations</u>

- A. A superpower is a state that possesses military or economic might, or both, and general influence vastly superior to that of other states.
- B. In addition, a global superpower is a nation that's part of the world's trillion-dollar club, an organization consisting of the world's top grossing nations.
- C. A superpower is a state with a dominant position characterized by its extensive ability to exert influence or project power on a global scale.
- D. List of superpower nations in order
  - United States
  - China
  - Russia
  - European Union
  - India

### VI. <u>Nuclear Nations</u>

- A. Nuclear Weapon States (NWS)
  - United States
  - Soviet Union (now Russia)
  - United Kingdom
  - France
  - China
- B. Nations with nuclear tests
  - India
  - Pakistan
  - North Korea
- C. Ambiguous (undeclared) nuclear states
  - Israel

Country	Warheads Deployed	Total	Date of first test			
The five nuclear-weapon states under the NPT						
United States 1,357 5,550 16 July 1945 (Trinity)						
Russia	1,456	6,257	29 August 1949 (RDS-1)			
United Kingdom	120	225	3 October 1952 (Hurricane)			
France 280 290		290	13 February 1960 (Gerboise Bleue)			
China	Unknown	350	16 October 1964 (596)			
	Non-NPT nuclear powers					

India	Unknown	160	18 May 1974 (Smiling Buddha)
Pakistan	0	165	28 May 1998 (Chagai-1)
North Korea	0	45	9-Oct-06
Undeclared nuclear powers			r powers
Israel	0	90	1960–1979

#### D. Former Nuclear States

- South Africa
- Belarus
- Kazakhstan
- Ukraine

### VII. All Nations to be Judged by Jesus Christ

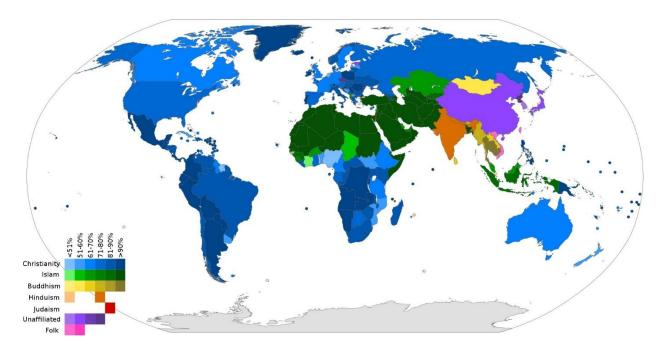
- A. Head and tail nations
- B. Jew and Gentiles nations
- C. Blessed and cursed nations
- D. Matthew 25:31-46
  - 31 When the Son of man shall come in his glory, and all the holy angels with him, then shall he sit upon the throne of his glory:
  - 32 And before him shall be gathered all nations: and he shall separate them one from another, as a shepherd divideth his sheep from the goats:
  - 33 And he shall set the sheep on his right hand, but the goats on the left.
  - 34 Then shall the King say unto them on his right hand, Come, ye blessed of my Father, inherit the kingdom prepared for you from the foundation of the world:
  - 35 For I was an hungred, and ye gave me meat: I was thirsty, and ye gave me drink: I was a stranger, and ye took me in:
  - 36 Naked, and ye clothed me: I was sick, and ye visited me: I was in prison, and ye came unto me.
  - 37 Then shall the righteous answer him, saying, Lord, when saw we thee an hungred, and fed thee? or thirsty, and gave thee drink?
  - 38 When saw we thee a stranger, and took thee in? or naked, and clothed thee?
  - 39 Or when saw we thee sick, or in prison, and came unto thee?
  - 40 And the King shall answer and say unto them, Verily I say unto you, Inasmuch as ye have done it unto one of the least of these my brethren, ye have done it unto me.
  - 41 Then shall he say also unto them on the left hand, Depart from me, ye cursed, into everlasting fire, prepared for the devil and his angels:
  - 42 For I was an hungred, and ye gave me no meat: I was thirsty, and ye gave me no drink:
  - 43 I was a stranger, and ye took me not in: naked, and ye clothed me not: sick, and in prison, and ye visited me not.
  - 44 Then shall they also answer him, saying, Lord, when saw we thee an hungred, or athirst, or a stranger, or naked, or sick, or in prison, and did not minister unto thee?
  - 45 Then shall he answer them, saying, Verily I say unto you, Inasmuch as ye did it not to one of the least of these, ye did it not to me.
  - 46 And these shall go away into everlasting punishment: but the righteous into life eternal.

#### E. Psalm 2:1-12

- 1 Why do the heathen rage, and the people imagine a vain thing?
- 2 The kings of the earth set themselves, and the rulers take counsel together, against the LORD, and against his anointed, saying,
- 3 Let us break their bands asunder, and cast away their cords from us.
- 4 He that sitteth in the heavens shall laugh: the Lord shall have them in derision.
- 5 Then shall he speak unto them in his wrath, and vex them in his sore displeasure.
- 6 Yet have I set my king upon my holy hill of Zion.
- 7 I will declare the decree: the LORD hath said unto me, Thou art my Son; this day have I begotten thee.
- 8 Ask of me, and I shall give thee the heathen for thine inheritance, and the uttermost parts of the earth for thy possession.
- 9 Thou shalt break them with a rod of iron; thou shalt dash them in pieces like a potter's vessel.
- 10 Be wise now therefore, O ye kings: be instructed, ye judges of the earth.
- 11 Serve the LORD with fear, and rejoice with trembling.
- 12 Kiss the Son, lest he be angry, and ye perish from the way, when his wrath is kindled but a little. Blessed are all they that put their trust in him.

### VIII. Nations and Religions

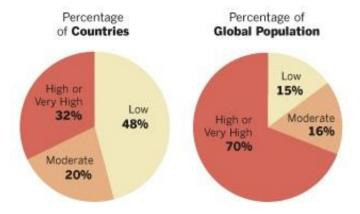
- A. See various images below
- B. Religion and Population



### C. Restriction on Religion

## Global Restrictions on Religion

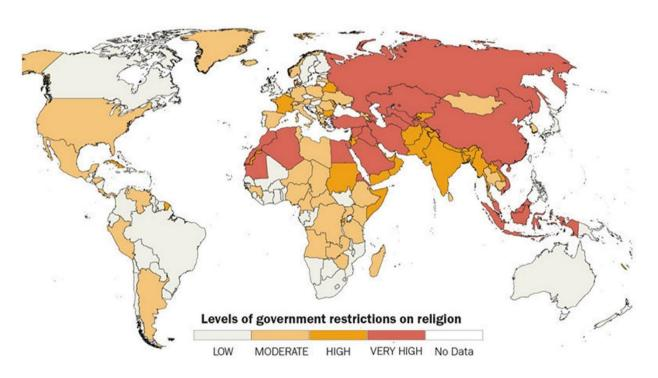
A minority of countries have high restrictions on religion, but these countries contain most of the world's population.



Note: Totals may not add to 100% due to rounding.

Pew Forum on Religion & Public Life Global Restrictions on Religion, December 2009

### D. Countries with Lowest Religious Freedom



### E. Religious Requirements for Office

## Religious Requirements for Heads of State

Countries where the law requires the head of state\* to be ...



<sup>\*</sup>Excludes figure head monarchs in ceremonial monarchies Source: Pew Research Center

### PEW RESEARCH CENTER

#### **Lesson 16: God's World Divisions**

### I. Jesus Simplified our World View

- A. In Acts 1:8 Jesus divides the word into four parts: Jerusalem, Judea, Samaria, and the uttermost parts of the earth.
- B. God sees from the top downward
- C. God sees from the whole to the parts
- D. God sees from the beginning to the end
- E. God sees from the inside out (closest to farthest)

### II. Jerusalem

- A. Jerusalem in our locality
- B. Our town, village, or city
- C. What we do in Jerusalem is a pattern of all other areas

### III. Judea

- A. Judea is our state, province, or department.
- B. Jesus preached in all the cities
- C. Matthew 9:35 And Jesus went about all the cities and villages, teaching in their synagogues, and preaching the gospel of the kingdom, and healing every sickness and every disease among the people.
- D. Matthew 10:23 But when they persecute you in this city, flee ye into another: for verily I say unto you, Ye shall not have gone over the cities of Israel, till the Son of man be come.
- E. Matthew 11:1 And it came to pass, when Jesus had made an end of commanding his twelve disciples, he departed thence to teach and to preach in their cities.
- F. 20 Then began he to upbraid the cities wherein most of his mighty works were done, because they repented not:

### IV. Samaria

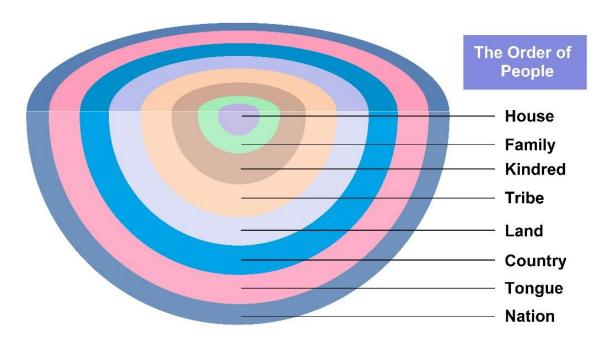
- A. Samaria is our adjoining states, provinces, departments, and countries.
- B. Jesus preached in Samaria (John 4:4)
- C. The Jerusalem church evangelized Samaria
- D. Acts 8:1 And Saul was consenting unto his death. And at that time there was a great persecution against the church which was at Jerusalem; and they were all scattered abroad throughout the regions of Judaea and Samaria, except the apostles.
- E. 5 Then Philip went down to the city of Samaria, and preached Christ unto them.
- F. 14 Now when the apostles which were at Jerusalem heard that Samaria had received the word of God, they sent unto them Peter and John:
- G. Acts 9:31 Then had the churches rest throughout all Judaea and Galilee and Samaria, and were edified; and walking in the fear of the Lord, and in the comfort of the Holy Ghost, were multiplied.

### V. <u>Uttermost Parts of the Earth</u>

- A. All nations
- B. Every creature
- C. Jesus preached in Galilee, a type of the uttermost
- D. Paul made missionary journeys throughout Asia
- E. History shows Paul travelled to Spain and Britain

### VI. Order and Distribution of People

- A. Nation
- B. Tongue
- C. Country
- D. Land
- E. Tribe
- F. Kindred
- G. Family
- H. House



- I. Tribes are part of kindred
- J. Matthew 24:30 And then shall appear the sign of the Son of man in heaven: and then shall all the tribes of the earth mourn, and they shall see the Son of man coming in the clouds of heaven with power and great glory.
- K. Genesis 23:7 And Abraham stood up, and bowed himself to the people of the land, even to the children of Heth.

- L. Genesis 11:6 And the Lord said, Behold, the people is one, and they have all one language; and this they begin to do: and now nothing will be restrained from them, which they have imagined to do.
- M. Genesis 12:1 Now the Lord had said unto Abram, Get thee out of thy country, and from thy kindred, and from thy father's house, unto a land that I will shew thee:
- N. 1 Chronicles 12:29 And of the children of Benjamin, the kindred of Saul, three thousand: for hitherto the greatest part of them had kept the ward of the house of Saul.
- O. Psalm 22:27 All the ends of the world shall remember and turn unto the Lord: and all the kindreds of the nations shall worship before thee.
- P. Psalm 96:7 Give unto the Lord, O ye kindreds of the people, give unto the Lord glory and strength.
- Q. 2 Timothy 3:3
- R. Without natural affection, trucebreakers, false accusers, incontinent, fierce, despisers of those that are good,

### VII. God Wants All Nations to be Saved

- A. The Great Commissions Matthew 28:18-20
- B. Revelation 5:9 And they sung a new song, saying, Thou art worthy to take the book, and to open the seals thereof: for thou wast slain, and hast redeemed us to God by thy blood out of every kindred, and tongue, and people, and nation;
- C. In heaven there are all kindred tongue people nations
- D. Revelation 14:6 And I saw another angel fly in the midst of heaven, having the everlasting gospel to preach unto them that dwell on the earth, and to every nation, and kindred, and tongue, and people,

### VIII. Other Ways to Identify Types of People

- A. Music and cultures
- B. Every culture has their style
- C. Psalms, hymns, and spiritual songs
- D. Musical instruments used to praise God
- E. Men of war weapons and dress
- F. Dress and cultures
- G. Dress varies cultures and times
- H. Women modest vs. the attire of an harlot
- I. Inner adornment

### **Lesson 17: Scriptural Churches Thrive Everywhere**

### I. Churches are Made up of People

- A. Definition of a church:
- B. "A body of baptized believers who have covenanted to carry out the commandments of Jesus Christ."
- C. Churches are local assemblies.
- D. Churches are called-out assemblies.
- E. Churches need not a building to be a church.

### II. Churches are to be Unified

- A. No Jew or Gentile
- B. No separation of the people
- C. No dissimulation or prejudice
- D. All are one in Christ.
- E. All have same care for one another.

### III. Churches Exist All over the World

- A. First church was in Jerusalem.
- B. Churches in Judea and Samaria
- C. Many churches throughout the Roman Empire
- D. Seven churches in Asia Minor mentioned in Revelation 1-3
- E. See chart under Point V below.

### **IV.** Top Ten Countries by Percentage

	Countries by highest percentage of the population that is Christian with at least 10 million Christians						
Rank	Country	% Christian	Christians				
1	Romania	98.00%	21,300,000				
2	Zambia	97.50%	12,800,000				
3	Congo-Kinshasa	95.70%	63,200,000				
4	Peru	95.60%	27,800,000				
5	Mexico	95.00%	107,000,000				
6	Poland	94.30%	36,100,000				
7	Ecuador	94.10%	13,600,000				
8	Greece	93.00%	10,000,000				
9	Colombia	92.50%	42,800,000				
10	Bolivia	92.30%	10,400,000				

## V. Number of "Christians" (All Forms) by Country

Christianity (all forms) by country		
Country or Entity	Number	% Christian
Afghanistan	30,000	0.02%
Albania	580,000	17.00%
Algeria	200,000	0.01%
American Samoa	70,000	98.30%
Andorra	78,000	89.50%
Angola	17,094,000	75%
Anguilla	15,000	90.50%
Antigua and Barbuda	66,000	74.00%
Argentina	34,940,108	77%
Armenia	2,826,000	97.90%
Aruba	98,000	88%
Australia	12,201,600	52.10%
Austria	5,185,959	62%
Azerbaijan	280,000	3.10%
Bahamas	335,975	95%
Bahrain	185,000	15.00%
Bangladesh	420,000	0.40%
Barbados	244,000	74%
Belarus	5,265,000	55.40%
Belgium	6,860,000	65%
Belize	247,000	76.70%
Benin	3,943,000	42.80%
Bermuda	44,000	64.70%
Bhutan	7,000	1.00%
Bolivia	9,730,000	89.00%
Bosnia and Herzegovina	1,622,093	45.94%
Botswana	1,416,000	71.60%
Brazil	180,770,000	90.00%
British Virgin Islands	23,000	94.00%
Brunei	29,000	7.10%
Bulgaria	6,364,000	85.00%
Burkina Faso	3,746,000	22.00%
Burundi	7,662,000	75.00%
Cambodia	148,000	1.00%
Cameroon	13,390,000	70.70%

Cape Verde         487,000         89.10%           Cayman Islands         42,000         73.80%           Central African Republic         2,302,000         80%           Chad         4,150,000         35.00%           Chile         9,900,000         68%           People's Republic of China         49,170,000         3.50%           Colombia         43,560,000         92%           Comoros         15,000         2.10%           Cook Islands         19,000         86%           Congo, Republic of         63,150,000         90.70%           Congo, Republic of         63,150,000         92%           Costa Rica         4,000,000         82%           Cote d'Ivoire         7,075,000         32.80%           Cote d'Ivoire         7,075,000         32.80%           Cyprus         863,000         79%           Czech Republic         1,175,000         34%           Denmark         4,400,754         79%           Dibouti         53,000         6.00%           Dominica         59,000         88.70%           Dominican Republic         9,734,000         83%           East Timor         1,152,000         99.10%	Canada	22,103,000	67.30%
Central African Republic         2,302,000         80%           Chad         4,150,000         35.00%           Chile         9,900,000         68%           People's Republic of China         49,170,000         3.50%           Colombia         43,560,000         92%           Comoros         15,000         2.10%           Cook Islands         19,000         86%           Congo, Republic of         3,409,000         90.70%           Congo, Democratic Republic of         63,150,000         92%           Costa Rica         4,000,000         82%           Côte d'Ivoire         7,075,000         32.80%           Croatia         4,107,000         90.10%           Cuba         6,670,000         65%           Cyprus         863,000         79%           Czech Republic         1,175,000         34%           Denmark         4,400,754         79%           Djibouti         53,000         6.00%           Dominica         59,000         88.70%           Dominica Republic         9,734,000         83%           East Timor         1,152,000         99.10%           Ecuador         14,099,000         94.00% <td>Cape Verde</td> <td>487,000</td> <td>89.10%</td>	Cape Verde	487,000	89.10%
Chad         4,150,000         35.00%           Chile         9,900,000         68%           People's Republic of China         49,170,000         3.50%           Colombia         43,560,000         92%           Comoros         15,000         2.10%           Cook Islands         19,000         86%           Congo, Republic of         3,409,000         90.70%           Congo, Democratic Republic of         63,150,000         92%           Costa Rica         4,000,000         82%           Côte d'Ivoire         7,075,000         32.80%           Croatia         4,107,000         90.10%           Cuba         6,670,000         65%           Cyprus         863,000         79%           Czech Republic         1,175,000         34%           Demmark         4,400,754         79%           Djibouti         53,000         6.00%           Dominica         59,000         88.70%           Dominican Republic         9,734,000         83%           East Timor         1,152,000         99.10%           Egypt         9,029,000         10.00%           Egypt         9,029,000         10.00%	Cayman Islands	42,000	73.80%
Chile         9,900,000         68%           People's Republic of China         49,170,000         3.50%           Colombia         43,560,000         92%           Comoros         15,000         2.10%           Cook Islands         19,000         86%           Congo, Republic of         3,409,000         90.70%           Congo, Democratic Republic of         63,150,000         92%           Costa Rica         4,000,000         82%           Côte d'Ivoire         7,075,000         32.80%           Croatia         4,107,000         90.10%           Cuba         6,670,000         65%           Cyprus         863,000         79%           Czech Republic         1,175,000         34%           Denmark         4,400,754         79%           Dijbouti         53,000         6.00%           Dominica         59,000         88.70%           Dominica Republic         9,734,000         83%           East Timor         1,152,000         99.10%           Ecuador         14,099,000         94.00%           Egypt         9,029,000         10.00%           El Salvador         5,073,000         81.90% <tr< td=""><td>Central African Republic</td><td>2,302,000</td><td>80%</td></tr<>	Central African Republic	2,302,000	80%
People's Republic of China         49,170,000         3.50%           Colombia         43,560,000         92%           Comoros         15,000         2.10%           Cook Islands         19,000         86%           Congo, Republic of         3,409,000         90.70%           Congo, Democratic Republic of         63,150,000         92%           Costa Rica         4,000,000         82%           Côte d'Ivoire         7,075,000         32.80%           Croatia         4,107,000         90.10%           Cuba         6,670,000         65%           Cyprus         863,000         79%           Czech Republic         1,175,000         34%           Denmark         4,400,754         79%           Djibouti         53,000         6.00%           Dominica         59,000         88.70%           Dominica Pepublic         9,734,000         83%           East Timor         1,152,000         99.10%           Ecuador         14,099,000         94.00%           Egypt         9,029,000         10.00%           El Salvador         5,073,000         88.70%           Extonia         310,000         45% <tr< td=""><td>Chad</td><td>4,150,000</td><td>35.00%</td></tr<>	Chad	4,150,000	35.00%
Colombia         43,560,000         92%           Comoros         15,000         2.10%           Cook Islands         19,000         86%           Congo, Republic of         3,409,000         90.70%           Congo, Democratic Republic of         63,150,000         92%           Costa Rica         4,000,000         82%           Côte d'Ivoire         7,075,000         32.80%           Croatia         4,107,000         90.10%           Cuba         6,670,000         65%           Cyprus         863,000         79%           Czech Republic         1,175,000         34%           Denmark         4,400,754         79%           Djibouti         53,000         6.00%           Dominica         59,000         88.70%           Dominica Republic         9,734,000         83%           East Timor         1,152,000         99.10%           Ecuador         14,099,000         94.00%           Egypt         9,029,000         10.00%           El Salvador         5,073,000         81.90%           Extirea         3,577,000         67%           Estonia         310,000         45%           Eswatini	Chile	9,900,000	68%
Comoros         15,000         2.10%           Cook Islands         19,000         86%           Congo, Republic of         3,409,000         90.70%           Congo, Democratic Republic of         63,150,000         92%           Costa Rica         4,000,000         82%           Côte d'Ivoire         7,075,000         32.80%           Croatia         4,107,000         90.10%           Cuba         6,670,000         65%           Cyprus         863,000         79%           Czech Republic         1,175,000         34%           Denmark         4,400,754         79%           Djibouti         53,000         6.00%           Dominica         59,000         88.70%           Dominica Republic         9,734,000         83%           East Timor         1,152,000         99.10%           Ecuador         14,099,000         94.00%           Egypt         9,029,000         10.00%           El Salvador         5,073,000         81.90%           Extirea         3,577,000         67%           Estonia         310,000         45%           Eswatini         994,000         82.70%           Falkland	People's Republic of China	49,170,000	3.50%
Cook Islands         19,000         86%           Congo, Republic of         3,409,000         90.70%           Congo, Democratic Republic of         63,150,000         92%           Costa Rica         4,000,000         82%           Côte d'Ivoire         7,075,000         32.80%           Croatia         4,107,000         90.10%           Cuba         6,670,000         65%           Cyprus         863,000         79%           Czech Republic         1,175,000         34%           Denmark         4,400,754         79%           Djibouti         53,000         6.00%           Dominica         59,000         88.70%           Dominica Republic         9,734,000         83%           East Timor         1,152,000         99.10%           Ecuador         14,099,000         94.00%           Egypt         9,029,000         10.00%           El Salvador         5,073,000         81.90%           Equatorial Guinea         683,000         88.70%           Estonia         310,000         45%           Eswatini         994,000         82.70%           Ethiopia         77,477,000         75%	Colombia	43,560,000	92%
Congo, Republic of         3,409,000         90.70%           Congo, Democratic Republic of         63,150,000         92%           Costa Rica         4,000,000         82%           Côte d'Ivoire         7,075,000         32.80%           Croatia         4,107,000         90.10%           Cuba         6,670,000         65%           Cyprus         863,000         79%           Czech Republic         1,175,000         34%           Denmark         4,400,754         79%           Djibouti         53,000         6.00%           Dominica         59,000         88.70%           Dominica Republic         9,734,000         83%           East Timor         1,152,000         99.10%           Ecuador         14,099,000         94.00%           Egypt         9,029,000         10.00%           El Salvador         5,073,000         81.90%           Equatorial Guinea         683,000         88.70%           Estonia         310,000         45%           Eswatini         994,000         82.70%           Ethiopia         77,477,000         75%           Falkland Islands         3,000         94.30%	Comoros	15,000	2.10%
Congo, Democratic Republic of         63,150,000         92%           Costa Rica         4,000,000         82%           Côte d'Ivoire         7,075,000         32.80%           Croatia         4,107,000         90.10%           Cuba         6,670,000         65%           Cyprus         863,000         79%           Czech Republic         1,175,000         34%           Denmark         4,400,754         79%           Djibouti         53,000         6.00%           Dominica         59,000         88.70%           Dominica Republic         9,734,000         83%           East Timor         1,152,000         99.10%           Ecuador         14,099,000         94.00%           Egypt         9,029,000         10.00%           El Salvador         5,073,000         81.90%           Equatorial Guinea         683,000         88.70%           Estonia         310,000         45%           Eswatini         994,000         82.70%           Ethiopia         77,477,000         75%           Falkland Islands         3,000         94.30%           Faroe Islands         33,000         69.80%	Cook Islands	19,000	86%
Congo, Democratic Republic of         63,150,000         92%           Costa Rica         4,000,000         82%           Côte d'Ivoire         7,075,000         32.80%           Croatia         4,107,000         90.10%           Cuba         6,670,000         65%           Cyprus         863,000         79%           Czech Republic         1,175,000         34%           Denmark         4,400,754         79%           Djibouti         53,000         6.00%           Dominica         59,000         88.70%           Dominica Republic         9,734,000         83%           East Timor         1,152,000         99.10%           Ecuador         14,099,000         94.00%           Egypt         9,029,000         10.00%           El Salvador         5,073,000         81.90%           Equatorial Guinea         683,000         88.70%           Estonia         310,000         45%           Eswatini         994,000         82.70%           Ethiopia         77,477,000         75%           Falkland Islands         3,000         94.30%           Faroe Islands         33,000         69.80%	Congo, Republic of	3,409,000	90.70%
Costa Rica         4,000,000         82%           Côte d'Ivoire         7,075,000         32.80%           Croatia         4,107,000         90.10%           Cuba         6,670,000         65%           Cyprus         863,000         79%           Czech Republic         1,175,000         34%           Denmark         4,400,754         79%           Djibouti         53,000         6.00%           Dominica         59,000         88.70%           Dominican Republic         9,734,000         83%           East Timor         1,152,000         99.10%           Ecuador         14,099,000         94.00%           Egypt         9,029,000         10.00%           El Salvador         5,073,000         81.90%           Equatorial Guinea         683,000         88.70%           Eritrea         3,577,000         67%           Estonia         310,000         45%           Eswatini         994,000         82.70%           Ethiopia         77,477,000         75%           Falkland Islands         3,000         94.30%           Faroe Islands         33,000         95.40%           Frinland		63,150,000	92%
Croatia         4,107,000         90.10%           Cuba         6,670,000         65%           Cyprus         863,000         79%           Czech Republic         1,175,000         34%           Denmark         4,400,754         79%           Djibouti         53,000         6.00%           Dominica         59,000         88.70%           Dominican Republic         9,734,000         83%           East Timor         1,152,000         99.10%           Ecuador         14,099,000         94.00%           Egypt         9,029,000         10.00%           El Salvador         5,073,000         81.90%           Equatorial Guinea         683,000         88.70%           Eritrea         3,577,000         67%           Estonia         310,000         45%           Eswatini         994,000         82.70%           Ethiopia         77,477,000         75%           Falkland Islands         3,000         94.30%           Faroe Islands         33,000         95.40%           Fiji         540,000         64.40%           Finland         3,862,000         69.80%           France         40,00			82%
Cuba         6,670,000         65%           Cyprus         863,000         79%           Czech Republic         1,175,000         34%           Denmark         4,400,754         79%           Djibouti         53,000         6.00%           Dominica         59,000         88.70%           Dominican Republic         9,734,000         83%           East Timor         1,152,000         99.10%           Ecuador         14,099,000         94.00%           Egypt         9,029,000         10.00%           El Salvador         5,073,000         81.90%           Equatorial Guinea         683,000         88.70%           Eritrea         3,577,000         67%           Estonia         310,000         45%           Eswatini         994,000         82.70%           Ethiopia         77,477,000         75%           Falkland Islands         3,000         94.30%           Faroe Islands         33,000         95.40%           Fiji         540,000         69.80%           France         40,000,000         66%           Gabon         1,081,000         88.00%           Gambia         79,000 <td>Côte d'Ivoire</td> <td>7,075,000</td> <td>32.80%</td>	Côte d'Ivoire	7,075,000	32.80%
Cyprus         863,000         79%           Czech Republic         1,175,000         34%           Denmark         4,400,754         79%           Djibouti         53,000         6.00%           Dominica         59,000         88.70%           Dominican Republic         9,734,000         83%           East Timor         1,152,000         99.10%           Ecuador         14,099,000         94.00%           Egypt         9,029,000         10.00%           El Salvador         5,073,000         81.90%           Equatorial Guinea         683,000         88.70%           Eritrea         3,577,000         67%           Estonia         310,000         45%           Eswatini         994,000         82.70%           Ethiopia         77,477,000         75%           Falkland Islands         3,000         94.30%           Faroe Islands         33,000         95.40%           Fiji         540,000         64.40%           Finland         3,862,000         69.80%           France         40,000,000         66%           Gabon         1,081,000         88.00%           Georgia         3,9	Croatia	4,107,000	90.10%
Czech Republic         1,175,000         34%           Denmark         4,400,754         79%           Djibouti         53,000         6.00%           Dominica         59,000         88.70%           Dominican Republic         9,734,000         83%           East Timor         1,152,000         99.10%           Ecuador         14,099,000         94.00%           Egypt         9,029,000         10.00%           El Salvador         5,073,000         81.90%           Equatorial Guinea         683,000         88.70%           Eritrea         3,577,000         67%           Estonia         310,000         45%           Eswatini         994,000         82.70%           Ethiopia         77,477,000         75%           Falkland Islands         3,000         94.30%           Faroe Islands         33,000         95.40%           Fiji         540,000         64.40%           Finland         3,862,000         69.80%           France         40,000,000         66%           Gabon         1,081,000         88.00%           Georgia         3,930,000         88.60%	Cuba	6,670,000	65%
Denmark         4,400,754         79%           Djibouti         53,000         6.00%           Dominica         59,000         88.70%           Dominican Republic         9,734,000         83%           East Timor         1,152,000         99.10%           Ecuador         14,099,000         94.00%           Egypt         9,029,000         10.00%           El Salvador         5,073,000         81.90%           Equatorial Guinea         683,000         88.70%           Eritrea         3,577,000         67%           Estonia         310,000         45%           Eswatini         994,000         82.70%           Ethiopia         77,477,000         75%           Falkland Islands         3,000         94.30%           Faroe Islands         33,000         95.40%           Fiji         540,000         64.40%           Finland         3,862,000         69.80%           France         40,000,000         66%           Gabon         1,081,000         88.00%           Georgia         3,930,000         88.60%	Cyprus	863,000	79%
Denmark         4,400,754         79%           Djibouti         53,000         6.00%           Dominica         59,000         88.70%           Dominican Republic         9,734,000         83%           East Timor         1,152,000         99.10%           Ecuador         14,099,000         94.00%           Egypt         9,029,000         10.00%           El Salvador         5,073,000         81.90%           Equatorial Guinea         683,000         88.70%           Estonia         310,000         45%           Eswatini         994,000         82.70%           Ethiopia         77,477,000         75%           Falkland Islands         3,000         94.30%           Faroe Islands         33,000         95.40%           Fiji         540,000         64.40%           Finland         3,862,000         69.80%           France         40,000,000         66%           Gabon         1,081,000         88.00%           Georgia         3,930,000         88.60%	* *	1,175,000	34%
Dominica         59,000         88.70%           Dominican Republic         9,734,000         83%           East Timor         1,152,000         99.10%           Ecuador         14,099,000         94.00%           Egypt         9,029,000         10.00%           El Salvador         5,073,000         81.90%           Equatorial Guinea         683,000         88.70%           Eritrea         3,577,000         67%           Estonia         310,000         45%           Eswatini         994,000         82.70%           Ethiopia         77,477,000         75%           Falkland Islands         33,000         94.30%           Faroe Islands         33,000         95.40%           Fiji         540,000         64.40%           Finland         3,862,000         69.80%           France         40,000,000         66%           Gabon         1,081,000         88.00%           Gambia         79,000         4.20%           Georgia         3,930,000         88.60%	-	4,400,754	79%
Dominica         59,000         88.70%           Dominican Republic         9,734,000         83%           East Timor         1,152,000         99.10%           Ecuador         14,099,000         94.00%           Egypt         9,029,000         10.00%           El Salvador         5,073,000         81.90%           Equatorial Guinea         683,000         88.70%           Eritrea         3,577,000         67%           Estonia         310,000         45%           Eswatini         994,000         82.70%           Ethiopia         77,477,000         75%           Falkland Islands         33,000         94.30%           Faroe Islands         33,000         95.40%           Fiji         540,000         64.40%           Finland         3,862,000         69.80%           France         40,000,000         66%           Gabon         1,081,000         88.00%           Gambia         79,000         4.20%           Georgia         3,930,000         88.60%	Djibouti	53,000	6.00%
East Timor       1,152,000       99.10%         Ecuador       14,099,000       94.00%         Egypt       9,029,000       10.00%         El Salvador       5,073,000       81.90%         Equatorial Guinea       683,000       88.70%         Eritrea       3,577,000       67%         Estonia       310,000       45%         Eswatini       994,000       82.70%         Ethiopia       77,477,000       75%         Falkland Islands       3,000       94.30%         Faroe Islands       33,000       95.40%         Fiji       540,000       64.40%         Finland       3,862,000       69.80%         France       40,000,000       66%         Gabon       1,081,000       88.00%         Gambia       79,000       4.20%         Georgia       3,930,000       88.60%	Dominica	59,000	88.70%
East Timor       1,152,000       99.10%         Ecuador       14,099,000       94.00%         Egypt       9,029,000       10.00%         El Salvador       5,073,000       81.90%         Equatorial Guinea       683,000       88.70%         Eritrea       3,577,000       67%         Estonia       310,000       45%         Eswatini       994,000       82.70%         Ethiopia       77,477,000       75%         Falkland Islands       3,000       94.30%         Faroe Islands       33,000       95.40%         Fiji       540,000       64.40%         Finland       3,862,000       69.80%         France       40,000,000       66%         Gabon       1,081,000       88.00%         Gambia       79,000       4.20%         Georgia       3,930,000       88.60%	Dominican Republic	9,734,000	83%
Egypt       9,029,000       10.00%         El Salvador       5,073,000       81.90%         Equatorial Guinea       683,000       88.70%         Eritrea       3,577,000       67%         Estonia       310,000       45%         Eswatini       994,000       82.70%         Ethiopia       77,477,000       75%         Falkland Islands       3,000       94.30%         Faroe Islands       33,000       95.40%         Fiji       540,000       64.40%         Finland       3,862,000       69.80%         France       40,000,000       66%         Gabon       1,081,000       88.00%         Gambia       79,000       4.20%         Georgia       3,930,000       88.60%		1,152,000	99.10%
El Salvador       5,073,000       81.90%         Equatorial Guinea       683,000       88.70%         Eritrea       3,577,000       67%         Estonia       310,000       45%         Eswatini       994,000       82.70%         Ethiopia       77,477,000       75%         Falkland Islands       3,000       94.30%         Faroe Islands       33,000       95.40%         Fiji       540,000       64.40%         Finland       3,862,000       69.80%         France       40,000,000       66%         Gabon       1,081,000       88.00%         Gambia       79,000       4.20%         Georgia       3,930,000       88.60%	Ecuador	14,099,000	94.00%
El Salvador       5,073,000       81.90%         Equatorial Guinea       683,000       88.70%         Eritrea       3,577,000       67%         Estonia       310,000       45%         Eswatini       994,000       82.70%         Ethiopia       77,477,000       75%         Falkland Islands       3,000       94.30%         Faroe Islands       33,000       95.40%         Fiji       540,000       64.40%         Finland       3,862,000       69.80%         France       40,000,000       66%         Gabon       1,081,000       88.00%         Gambia       79,000       4.20%         Georgia       3,930,000       88.60%	Egypt	9,029,000	10.00%
Eritrea       3,577,000       67%         Estonia       310,000       45%         Eswatini       994,000       82.70%         Ethiopia       77,477,000       75%         Falkland Islands       3,000       94.30%         Faroe Islands       33,000       95.40%         Fiji       540,000       64.40%         Finland       3,862,000       69.80%         France       40,000,000       66%         Gabon       1,081,000       88.00%         Gambia       79,000       4.20%         Georgia       3,930,000       88.60%		5,073,000	81.90%
Estonia       310,000       45%         Eswatini       994,000       82.70%         Ethiopia       77,477,000       75%         Falkland Islands       3,000       94.30%         Faroe Islands       33,000       95.40%         Fiji       540,000       64.40%         Finland       3,862,000       69.80%         France       40,000,000       66%         Gabon       1,081,000       88.00%         Gambia       79,000       4.20%         Georgia       3,930,000       88.60%	Equatorial Guinea	683,000	88.70%
Eswatini       994,000       82.70%         Ethiopia       77,477,000       75%         Falkland Islands       3,000       94.30%         Faroe Islands       33,000       95.40%         Fiji       540,000       64.40%         Finland       3,862,000       69.80%         France       40,000,000       66%         Gabon       1,081,000       88.00%         Gambia       79,000       4.20%         Georgia       3,930,000       88.60%	Eritrea	3,577,000	67%
Ethiopia       77,477,000       75%         Falkland Islands       3,000       94.30%         Faroe Islands       33,000       95.40%         Fiji       540,000       64.40%         Finland       3,862,000       69.80%         France       40,000,000       66%         Gabon       1,081,000       88.00%         Gambia       79,000       4.20%         Georgia       3,930,000       88.60%	Estonia	310,000	45%
Falkland Islands       3,000       94.30%         Faroe Islands       33,000       95.40%         Fiji       540,000       64.40%         Finland       3,862,000       69.80%         France       40,000,000       66%         Gabon       1,081,000       88.00%         Gambia       79,000       4.20%         Georgia       3,930,000       88.60%	Eswatini	994,000	82.70%
Faroe Islands       33,000       95.40%         Fiji       540,000       64.40%         Finland       3,862,000       69.80%         France       40,000,000       66%         Gabon       1,081,000       88.00%         Gambia       79,000       4.20%         Georgia       3,930,000       88.60%	Ethiopia	77,477,000	75%
Fiji       540,000       64.40%         Finland       3,862,000       69.80%         France       40,000,000       66%         Gabon       1,081,000       88.00%         Gambia       79,000       4.20%         Georgia       3,930,000       88.60%	Falkland Islands	3,000	94.30%
Finland       3,862,000       69.80%         France       40,000,000       66%         Gabon       1,081,000       88.00%         Gambia       79,000       4.20%         Georgia       3,930,000       88.60%	Faroe Islands	33,000	95.40%
Finland       3,862,000       69.80%         France       40,000,000       66%         Gabon       1,081,000       88.00%         Gambia       79,000       4.20%         Georgia       3,930,000       88.60%	Fiji		64.40%
Gabon         1,081,000         88.00%           Gambia         79,000         4.20%           Georgia         3,930,000         88.60%		3,862,000	69.80%
Gabon         1,081,000         88.00%           Gambia         79,000         4.20%           Georgia         3,930,000         88.60%	France	40,000,000	66%
Georgia 3,930,000 88.60%		1,081,000	88.00%
Georgia 3,930,000 88.60%	Gambia	79,000	4.20%
-	Georgia	<u> </u>	88.60%
		44,861,000	

Greece         10,000,000         93%           Greenland         55,000         96.60%           Grenada         101,000         97.30%           Guatemala         14,018,000         87%           Guinea         1,032,000         8.90%           Guinea-Bissau         165,000         10.00%           Guyana         434,000         64%           Haiti         9,597,000         96.00%           Honduras         6,660,000         88%           Hong Kong         835,000         11.80%           Hungary         6,501,000         65.00%           Iceland         273,300         75.10%           India         30,000,000         2.30%           Iran         380,000         0.40%           Iraq         944,000         3.00%           Iraq         944,000         3.00%           Iraq         944,000         3.50%           Italy         53,230,000         83%           Jamaica         1,784,000         65.30%           Japan         2,921,000         2.30%           Jordan         388,000         6.00%           Kenya         34,774,000         85.10%	Ghana	19,300,000	71.20%
Grenada         101,000         97.30%           Guatemala         14,018,000         87%           Guinea         1,032,000         8.90%           Guinea-Bissau         165,000         10.00%           Guyana         434,000         64%           Haiti         9,597,000         96.00%           Honduras         6,660,000         88%           Hong Kong         835,000         11.80%           Hungary         6,501,000         65.00%           Iceland         273,300         75.10%           India         30,000,000         2.30%           Indonesia         28,600,000         10.72%           Iran         380,000         0.40%           Iraq         944,000         3.00%           Ireland         3,992,000         83.80%           Israel         266,000         3.50%           Italy         53,230,000         83%           Jamaica         1,784,000         65.30%           Japan         2,921,000         2.30%           Jordan         388,000         6.00%           Kazakhstan         4,150,000         26.20%           Korea, North         406,000         1.70% <td>Greece</td> <td>10,000,000</td> <td>93%</td>	Greece	10,000,000	93%
Guatemala         14,018,000         87%           Guinea         1,032,000         8.90%           Guinea-Bissau         165,000         10.00%           Guyana         434,000         64%           Haiti         9,597,000         96.00%           Honduras         6,660,000         88%           Hong Kong         835,000         11.80%           Hungary         6,501,000         65.00%           Iceland         273,300         75.10%           India         30,000,000         2.30%           India         30,000,000         2.30%           Indonesia         28,600,000         10.72%           Iran         380,000         0.40%           Iraq         944,000         3.00%           Iraq         944,000         3.00%           Iraly         53,230,000         83%           Jamaica         1,784,000         65.30%           Japan         2,921,000         2.30%           Jordan         388,000         6.00%           Kazakhstan         4,150,000         26.20%           Kenya         34,774,000         85.10%           Korea, North         406,000         1.70%	Greenland	55,000	96.60%
Guinea         1,032,000         8.90%           Guinea-Bissau         165,000         10.00%           Guyana         434,000         64%           Haiti         9,597,000         96.00%           Honduras         6,660,000         88%           Hong Kong         835,000         11.80%           Hungary         6,501,000         65.00%           Iceland         273,300         75.10%           India         30,000,000         2.30%           India         30,000,000         2.30%           Iran         380,000         0.40%           Iraq         944,000         3.00%           Ireland         3,992,000         83.80%           Israel         266,000         3.50%           Italy         53,230,000         83%           Jamaica         1,784,000         65.30%           Japan         2,921,000         2.30%           Jordan         388,000         6.00%           Kazakhstan         4,150,000         26.20%           Kenya         34,774,000         85.10%           Korea, North         406,000         1.70%           Korea, South         14,601,000         27.60%<	Grenada	101,000	97.30%
Guinea-Bissau         165,000         10.00%           Guyana         434,000         64%           Haiti         9,597,000         96.00%           Honduras         6,660,000         88%           Hong Kong         835,000         11.80%           Hungary         6,501,000         65.00%           Iceland         273,300         75.10%           India         30,000,000         2.30%           Indonesia         28,600,000         10.72%           Iran         380,000         0.40%           Iraq         944,000         3.00%           Ireland         3,992,000         83.80%           Israel         266,000         3.50%           Italy         53,230,000         83%           Jamaica         1,784,000         65.30%           Japan         2,921,000         2.30%           Jordan         388,000         6.00%           Kazakhstan         4,150,000         26.20%           Kenya         34,774,000         85.10%           Korea, North         406,000         1.70%           Korea, South         14,601,000         27.60%           Kuwait         458,000         15.	Guatemala	14,018,000	87%
Guyana         434,000         64%           Haiti         9,597,000         96.00%           Honduras         6,660,000         88%           Hong Kong         835,000         11.80%           Hungary         6,501,000         65.00%           Iceland         273,300         75.10%           India         30,000,000         2.30%           India         30,000,000         2.30%           India         380,000         0.40%           Iran         380,000         0.40%           Iran         380,000         0.40%           Iraq         944,000         3.00%           Iraly         392,000         83.80%           Israel         266,000         3.50%           Italy         53,230,000         83%           Jamaica         1,784,000         65.30%           Japan         2,921,000         2.30%           Jordan         388,000         6.00%           Kazakhstan         4,150,000         26.20%           Kenya         34,774,000         85.10%           Korea, North         406,000         1.70%           Korea, South         14,601,000         27.60%	Guinea	1,032,000	8.90%
Haiti         9,597,000         96.00%           Honduras         6,660,000         88%           Hong Kong         835,000         11.80%           Hungary         6,501,000         65.00%           Iceland         273,300         75.10%           India         30,000,000         2.30%           India         380,000         0.40%           Iran         380,000         0.40%           Iraq         944,000         3.00%           Ireland         3,992,000         83.80%           Israel         266,000         3.50%           Italy         53,230,000         83%           Jamaica         1,784,000         65.30%           Japan         2,921,000         2.30%           Jordan         388,000         6.00%           Kazakhstan         4,150,000         26.20%           Kenya         34,774,000         85.10%           Korea, North         406,000         1.70%           Korea, South         14,601,000         27.60%           Kuwait         458,000         15.00%           Kyrgyzstan         944,000         17.00%           Laos         145,000         2.20%	Guinea-Bissau	165,000	10.00%
Honduras         6,660,000         88%           Hong Kong         835,000         11.80%           Hungary         6,501,000         65.00%           Iceland         273,300         75.10%           India         30,000,000         2.30%           Indonesia         28,600,000         10.72%           Iran         380,000         0.40%           Iraq         944,000         3.00%           Ireland         3,992,000         83.80%           Israel         266,000         3.50%           Israel         266,000         3.50%           Jamaica         1,784,000         65.30%           Japan         2,921,000         2.30%           Jordan         388,000         6.00%           Kazakhstan         4,150,000         26.20%           Kenya         34,774,000         85.10%           Korea, North         406,000         1.70%           Korea, South         14,601,000         27.60%           Kuwait         458,000         15.00%           Kyrgyzstan         944,000         17.00%           Laos         145,000         2.20%           Latvia         1,570,000         80% </td <td>Guyana</td> <td>434,000</td> <td>64%</td>	Guyana	434,000	64%
Hong Kong         835,000         11.80%           Hungary         6,501,000         65.00%           Iceland         273,300         75.10%           India         30,000,000         2.30%           Indonesia         28,600,000         10.72%           Iran         380,000         0.40%           Iraq         944,000         3.00%           Ireland         3,992,000         83.80%           Israel         266,000         3.50%           Italy         53,230,000         83%           Jamaica         1,784,000         65.30%           Japan         2,921,000         2.30%           Jordan         388,000         6.00%           Kazakhstan         4,150,000         26.20%           Kenya         34,774,000         85.10%           Korea, North         406,000         1.70%           Korea, South         14,601,000         27.60%           Kuwait         458,000         15.00%           Kyrgyzstan         944,000         17.00%           Laos         145,000         2.20%           Latvia         1,570,000         80%           Lebanon         1,800,000         41.00%	Haiti	9,597,000	96.00%
Hungary         6,501,000         65.00%           Iceland         273,300         75.10%           India         30,000,000         2.30%           Indonesia         28,600,000         10.72%           Iran         380,000         0.40%           Iraq         944,000         3.00%           Ireland         3,992,000         83.80%           Israel         266,000         3.50%           Italy         53,230,000         83%           Jamaica         1,784,000         65.30%           Japan         2,921,000         2.30%           Jordan         388,000         6.00%           Kazakhstan         4,150,000         26.20%           Kenya         34,774,000         85.10%           Korea, North         406,000         1.70%           Korea, South         14,601,000         27.60%           Kuwait         458,000         15.00%           Kyrgyzstan         944,000         17.00%           Laos         145,000         2.20%           Latvia         1,570,000         80%           Lebanon         1,800,000         41.00%           Lesotho         1,876,000         90.00%	Honduras	6,660,000	88%
Iceland         273,300         75.10%           India         30,000,000         2.30%           Indonesia         28,600,000         10.72%           Iran         380,000         0.40%           Iraq         944,000         3.00%           Ireland         3,992,000         83.80%           Israel         266,000         3.50%           Italy         53,230,000         83%           Jamaica         1,784,000         65.30%           Japan         2,921,000         2.30%           Jordan         388,000         6.00%           Kazakhstan         4,150,000         26.20%           Korea, North         406,000         1.70%           Korea, North         406,000         1.70%           Korea, South         14,601,000         27.60%           Kuwait         458,000         15.00%           Kyrgyzstan         944,000         17.00%           Laos         145,000         2.20%           Latvia         1,570,000         80%           Lebanon         1,800,000         41.00%           Lesotho         1,876,000         90.00%           Libya         170,000         2.70% </td <td>Hong Kong</td> <td>835,000</td> <td>11.80%</td>	Hong Kong	835,000	11.80%
India         30,000,000         2.30%           Indonesia         28,600,000         10.72%           Iran         380,000         0.40%           Iraq         944,000         3.00%           Ireland         3,992,000         83.80%           Israel         266,000         3.50%           Italy         53,230,000         83%           Jamaica         1,784,000         65.30%           Japan         2,921,000         2.30%           Jordan         388,000         6.00%           Kazakhstan         4,150,000         26.20%           Kenya         34,774,000         85.10%           Korea, North         406,000         1.70%           Korea, South         14,601,000         27.60%           Kuwait         458,000         15.00%           Kyrgyzstan         944,000         17.00%           Laos         145,000         2.20%           Latvia         1,570,000         80%           Lebanon         1,800,000         41.00%           Lesotho         1,876,000         90.00%           Liberia         1,391,000         85.50%           Libya         170,000         2.70% <td>Hungary</td> <td>6,501,000</td> <td>65.00%</td>	Hungary	6,501,000	65.00%
Indonesia         28,600,000         10.72%           Iran         380,000         0.40%           Iraq         944,000         3.00%           Ireland         3,992,000         83.80%           Israel         266,000         3.50%           Italy         53,230,000         83%           Jamaica         1,784,000         65.30%           Japan         2,921,000         2.30%           Jordan         388,000         6.00%           Kazakhstan         4,150,000         26.20%           Kenya         34,774,000         85.10%           Korea, North         406,000         1.70%           Korea, South         14,601,000         27.60%           Kuwait         458,000         15.00%           Kyrgyzstan         944,000         17.00%           Laos         145,000         2.20%           Latvia         1,570,000         80%           Lebanon         1,800,000         41.00%           Lesotho         1,876,000         90.00%           Liberia         1,391,000         85.50%           Libya         170,000         2.70%           Licchtenstein         30,000         84.4	Iceland	273,300	75.10%
Iran         380,000         0.40%           Iraq         944,000         3.00%           Ireland         3,992,000         83.80%           Israel         266,000         3.50%           Italy         53,230,000         83%           Jamaica         1,784,000         65.30%           Japan         2,921,000         2.30%           Jordan         388,000         6.00%           Kazakhstan         4,150,000         26.20%           Kenya         34,774,000         85.10%           Korea, North         406,000         1.70%           Korea, South         14,601,000         27.60%           Kuwait         458,000         15.00%           Kyrgyzstan         944,000         17.00%           Laos         145,000         2.20%           Latvia         1,570,000         80%           Lebanon         1,800,000         41.00%           Lesotho         1,876,000         90.00%           Liberia         1,391,000         85.50%           Liechtenstein         30,000         84.40%           Lixembourg         360,000         72.40%           Madagascar         22,322,966         <	India	30,000,000	2.30%
Iraq         944,000         3.00%           Ireland         3,992,000         83.80%           Israel         266,000         3.50%           Italy         53,230,000         83%           Jamaica         1,784,000         65,30%           Japan         2,921,000         2,30%           Jordan         388,000         6,00%           Kazakhstan         4,150,000         26,20%           Kenya         34,774,000         85,10%           Korea, North         406,000         1,70%           Korea, South         14,601,000         27,60%           Kuwait         458,000         15,00%           Kyrgyzstan         944,000         17,00%           Laos         145,000         2,20%           Latvia         1,570,000         80%           Lebanon         1,800,000         41.00%           Lesotho         1,876,000         90.00%           Liberia         1,391,000         85.50%           Liechtenstein         30,000         84.40%           Liechtenstein         30,000         86.00%           Madagascar         22,322,966         85.00%	Indonesia	28,600,000	10.72%
Ireland         3,992,000         83.80%           Israel         266,000         3.50%           Italy         53,230,000         83%           Jamaica         1,784,000         65.30%           Japan         2,921,000         2,30%           Jordan         388,000         6.00%           Kazakhstan         4,150,000         26,20%           Kenya         34,774,000         85,10%           Korea, North         406,000         1.70%           Korea, South         14,601,000         27,60%           Kuwait         458,000         15,00%           Kyrgyzstan         944,000         17,00%           Laos         145,000         2,20%           Latvia         1,570,000         80%           Lebanon         1,800,000         41.00%           Lesotho         1,876,000         90.00%           Liberia         1,391,000         85.50%           Lichtenstein         30,000         84.40%           Lichtenstein         30,000         84.40%           Madagascar         22,322,966         85.00%	Iran	380,000	0.40%
Israel         266,000         3.50%           Italy         53,230,000         83%           Jamaica         1,784,000         65.30%           Japan         2,921,000         2.30%           Jordan         388,000         6.00%           Kazakhstan         4,150,000         26.20%           Kenya         34,774,000         85.10%           Korea, North         406,000         1.70%           Korea, South         14,601,000         27.60%           Kuwait         458,000         15.00%           Kyrgyzstan         944,000         17.00%           Laos         145,000         2.20%           Latvia         1,570,000         80%           Lebanon         1,800,000         41.00%           Lesotho         1,876,000         90.00%           Liberia         1,391,000         85.50%           Libya         170,000         2.70%           Liechtenstein         30,000         84.40%           Lithuania         2,827,000         86.00%           Luxembourg         360,000         72.40%           Madagascar         22,322,966         85.00%	Iraq	944,000	3.00%
Italy         53,230,000         83%           Jamaica         1,784,000         65.30%           Japan         2,921,000         2.30%           Jordan         388,000         6.00%           Kazakhstan         4,150,000         26.20%           Kenya         34,774,000         85.10%           Korea, North         406,000         1.70%           Korea, South         14,601,000         27.60%           Kuwait         458,000         15.00%           Kyrgyzstan         944,000         17.00%           Laos         145,000         2.20%           Latvia         1,570,000         80%           Lebanon         1,800,000         41.00%           Lesotho         1,876,000         90.00%           Liberia         1,391,000         85.50%           Libya         170,000         2.70%           Liechtenstein         30,000         84.40%           Lithuania         2,827,000         86.00%           Luxembourg         360,000         72.40%           Madagascar         22,322,966         85.00%	Ireland	3,992,000	83.80%
Jamaica         1,784,000         65.30%           Japan         2,921,000         2.30%           Jordan         388,000         6.00%           Kazakhstan         4,150,000         26.20%           Kenya         34,774,000         85.10%           Korea, North         406,000         1.70%           Korea, South         14,601,000         27.60%           Kuwait         458,000         15.00%           Kyrgyzstan         944,000         17.00%           Laos         145,000         2.20%           Latvia         1,570,000         80%           Lebanon         1,800,000         41.00%           Lesotho         1,876,000         90.00%           Liberia         1,391,000         85.50%           Libya         170,000         2.70%           Liechtenstein         30,000         84.40%           Lithuania         2,827,000         86.00%           Luxembourg         360,000         72.40%           Madagascar         22,322,966         85.00%	Israel	266,000	3.50%
Jamaica         1,784,000         65.30%           Japan         2,921,000         2.30%           Jordan         388,000         6.00%           Kazakhstan         4,150,000         26.20%           Kenya         34,774,000         85.10%           Korea, North         406,000         1.70%           Korea, South         14,601,000         27.60%           Kuwait         458,000         15.00%           Kyrgyzstan         944,000         17.00%           Laos         145,000         2.20%           Latvia         1,570,000         80%           Lebanon         1,800,000         41.00%           Lesotho         1,876,000         90.00%           Liberia         1,391,000         85.50%           Libya         170,000         2.70%           Liechtenstein         30,000         84.40%           Lithuania         2,827,000         86.00%           Luxembourg         360,000         72.40%           Madagascar         22,322,966         85.00%	Italy	53,230,000	
Jordan       388,000       6.00%         Kazakhstan       4,150,000       26.20%         Kenya       34,774,000       85.10%         Korea, North       406,000       1.70%         Korea, South       14,601,000       27.60%         Kuwait       458,000       15.00%         Kyrgyzstan       944,000       17.00%         Laos       145,000       2.20%         Latvia       1,570,000       80%         Lebanon       1,800,000       41.00%         Lesotho       1,876,000       90.00%         Liberia       1,391,000       85.50%         Libya       170,000       2.70%         Liechtenstein       30,000       84.40%         Lithuania       2,827,000       86.00%         Luxembourg       360,000       72.40%         Madagascar       22,322,966       85.00%	Jamaica	1,784,000	65.30%
Kazakhstan4,150,00026.20%Kenya34,774,00085.10%Korea, North406,0001.70%Korea, South14,601,00027.60%Kuwait458,00015.00%Kyrgyzstan944,00017.00%Laos145,0002.20%Latvia1,570,00080%Lebanon1,800,00041.00%Lesotho1,876,00090.00%Liberia1,391,00085.50%Libya170,0002.70%Liechtenstein30,00084.40%Lithuania2,827,00086.00%Luxembourg360,00072.40%Madagascar22,322,96685.00%	Japan	2,921,000	2.30%
Kenya       34,774,000       85.10%         Korea, North       406,000       1.70%         Korea, South       14,601,000       27.60%         Kuwait       458,000       15.00%         Kyrgyzstan       944,000       17.00%         Laos       145,000       2.20%         Latvia       1,570,000       80%         Lebanon       1,800,000       41.00%         Lesotho       1,876,000       90.00%         Liberia       1,391,000       85.50%         Libya       170,000       2.70%         Liechtenstein       30,000       84.40%         Lithuania       2,827,000       86.00%         Luxembourg       360,000       72.40%         Madagascar       22,322,966       85.00%	Jordan	388,000	6.00%
Korea, North         406,000         1.70%           Korea, South         14,601,000         27.60%           Kuwait         458,000         15.00%           Kyrgyzstan         944,000         17.00%           Laos         145,000         2.20%           Latvia         1,570,000         80%           Lebanon         1,800,000         41.00%           Lesotho         1,876,000         90.00%           Liberia         1,391,000         85.50%           Libya         170,000         2.70%           Liechtenstein         30,000         84.40%           Lithuania         2,827,000         86.00%           Luxembourg         360,000         72.40%           Madagascar         22,322,966         85.00%	Kazakhstan	4,150,000	26.20%
Korea, North406,0001.70%Korea, South14,601,00027.60%Kuwait458,00015.00%Kyrgyzstan944,00017.00%Laos145,0002.20%Latvia1,570,00080%Lebanon1,800,00041.00%Lesotho1,876,00090.00%Liberia1,391,00085.50%Libya170,0002.70%Liechtenstein30,00084.40%Lithuania2,827,00086.00%Luxembourg360,00072.40%Madagascar22,322,96685.00%	Kenya	34,774,000	85.10%
Kuwait458,00015.00%Kyrgyzstan944,00017.00%Laos145,0002.20%Latvia1,570,00080%Lebanon1,800,00041.00%Lesotho1,876,00090.00%Liberia1,391,00085.50%Libya170,0002.70%Liechtenstein30,00084.40%Lithuania2,827,00086.00%Luxembourg360,00072.40%Madagascar22,322,96685.00%	•	406,000	1.70%
Kyrgyzstan       944,000       17.00%         Laos       145,000       2.20%         Latvia       1,570,000       80%         Lebanon       1,800,000       41.00%         Lesotho       1,876,000       90.00%         Liberia       1,391,000       85.50%         Libya       170,000       2.70%         Liechtenstein       30,000       84.40%         Lithuania       2,827,000       86.00%         Luxembourg       360,000       72.40%         Madagascar       22,322,966       85.00%	Korea, South	14,601,000	27.60%
Laos         145,000         2.20%           Latvia         1,570,000         80%           Lebanon         1,800,000         41.00%           Lesotho         1,876,000         90.00%           Liberia         1,391,000         85.50%           Libya         170,000         2.70%           Liechtenstein         30,000         84.40%           Lithuania         2,827,000         86.00%           Luxembourg         360,000         72.40%           Madagascar         22,322,966         85.00%	Kuwait	458,000	15.00%
Laos145,0002.20%Latvia1,570,00080%Lebanon1,800,00041.00%Lesotho1,876,00090.00%Liberia1,391,00085.50%Libya170,0002.70%Liechtenstein30,00084.40%Lithuania2,827,00086.00%Luxembourg360,00072.40%Madagascar22,322,96685.00%	Kyrgyzstan	944,000	17.00%
Lebanon       1,800,000       41.00%         Lesotho       1,876,000       90.00%         Liberia       1,391,000       85.50%         Libya       170,000       2.70%         Liechtenstein       30,000       84.40%         Lithuania       2,827,000       86.00%         Luxembourg       360,000       72.40%         Madagascar       22,322,966       85.00%		145,000	2.20%
Lesotho       1,876,000       90.00%         Liberia       1,391,000       85.50%         Libya       170,000       2.70%         Liechtenstein       30,000       84.40%         Lithuania       2,827,000       86.00%         Luxembourg       360,000       72.40%         Madagascar       22,322,966       85.00%	Latvia	1,570,000	80%
Liberia       1,391,000       85.50%         Libya       170,000       2.70%         Liechtenstein       30,000       84.40%         Lithuania       2,827,000       86.00%         Luxembourg       360,000       72.40%         Madagascar       22,322,966       85.00%	Lebanon	1,800,000	41.00%
Liberia       1,391,000       85.50%         Libya       170,000       2.70%         Liechtenstein       30,000       84.40%         Lithuania       2,827,000       86.00%         Luxembourg       360,000       72.40%         Madagascar       22,322,966       85.00%	Lesotho		90.00%
Libya       170,000       2.70%         Liechtenstein       30,000       84.40%         Lithuania       2,827,000       86.00%         Luxembourg       360,000       72.40%         Madagascar       22,322,966       85.00%		1,391,000	
Liechtenstein       30,000       84.40%         Lithuania       2,827,000       86.00%         Luxembourg       360,000       72.40%         Madagascar       22,322,966       85.00%			
Lithuania       2,827,000       86.00%         Luxembourg       360,000       72.40%         Madagascar       22,322,966       85.00%		30,000	84.40%
Luxembourg         360,000         72.40%           Madagascar         22,322,966         85.00%		2,827,000	86.00%
Madagascar 22,322,966 85.00%		360,000	

Malaysia	2,820,000	9.20%
Maldives	300	0.08%
Mali	348,000	2.40%
Malta	400,000	91.60%
Mauritania	5,000	0.14%
Mauritius	418,000	32.20%
Mexico	111,959,525	88.90%
Micronesia, Federated States of	106,000	95.40%
Moldova	3,480,000	95.30%
Monaco	30,000	82.60%
Mongolia	42,859	1.30%
Montenegro	500,000	78.80%
Morocco	336,000	1%
Mozambique	13,121,000	56.10%
Myanmar	3,790,000	6.20%
Namibia	1,991,000	90.00%
Nepal	269,000	0.90%
Netherlands	7,900,000	43.80%
New Zealand	1,738,638	37.00%
Nicaragua	5,217,000	84.60%
Niger	85,000	0.50%
Nigeria	107,000,000	58%
North Macedonia	1,468,532	70.70%
Norway	3,844,000	76.70%
Oman	180,000	6.50%
Pakistan	3,300,000	1.60%
Palau	16,000	77.90%
Panama	3,057,000	92.00%
Papua New Guinea	6,800,000	97%
Paraguay	6,260,000	96%
Peru	27,635,000	87%
Philippines	86,500,000	85%
Pitcairn Islands	50	100.00%
Poland	36,090,000	94.30%
Portugal	10,110,000	84.30%
Puerto Rico	3,878,000	89%
Qatar	263,000	13.80%
Romania	18,067,000	98.00%
Russia	99,775,000	46.60%
Rwanda	9,619,000	93.60%

Saudi Arabia         1,500,000         5%           Senegal         570,000         4.20%           Serbia         7,260,000         91.00%           Seychelles         80,000         94.70%           Sierra Leone         1,294,000         20,90%           Singapore         900,000         18.00%           Slovakia         4,730,000         80.00%           Slovenia         1,610,000         68.00%           Somalia         1,000         0.01%           South Africa         43,090,000         79.80%           South Sudan         6,010,000         60.50%           Spain         28,000,000         59.20%           Sri Lanka         1,531,000         7.50%           Sudan         525,000         1.50%           Suriname         262,000         51.60%           Sweden         6,577,478         64.30%           Switzerland         5,700,000         69.10%           Syria         1,800,000         10.00%           Tajikistan         110,000         1.40%           Tazania         31,342,000         61.40%           Togo         1,966,000         29.00%           Tonga         84,	San Marino	31,000	91.60%
Serbia         7,260,000         91.00%           Seychelles         80,000         94.70%           Sierra Leone         1,294,000         20.90%           Singapore         900,000         18.00%           Slovakia         4,730,000         80.00%           Slovenia         1,610,000         68.00%           Somalia         1,000         0.01%           South Africa         43,090,000         79.80%           South Sudan         6,010,000         60.50%           Spain         28,000,000         59.20%           Sri Lanka         1,531,000         7.50%           Sudan         525,000         1.50%           Suriname         262,000         51.60%           Sweden         6,577,478         64.30%           Switzerland         5,700,000         69.10%           Syria         1,800,000         10.00%           Tajikistan         110,000         1.40%           Tanzania         31,342,000         61.40%           Togo         1,966,000         29.00%           Toga         84,000         81.00%           Turkey         310,000         0.20%           Turkey         310,000 </td <td>Saudi Arabia</td> <td>1,500,000</td> <td>5%</td>	Saudi Arabia	1,500,000	5%
Seychelles         80,000         94,70%           Sierra Leone         1,294,000         20,90%           Singapore         900,000         18,00%           Slovakia         4,730,000         80,00%           Slovenia         1,610,000         68,00%           Somalia         1,000         0.01%           South Africa         43,090,000         79.80%           South Sudan         6,010,000         60.50%           Spain         28,000,000         59.20%           Sri Lanka         1,531,000         7.50%           Sudan         525,000         1.50%           Suriname         262,000         51.60%           Sweden         6,577,478         64.30%           Switzerland         5,700,000         69.10%           Syria         1,800,000         10.00%           Tajikistan         110,000         1.40%           Tanzania         31,342,000         61.40%           Togo         1,966,000         29.00%           Toga         84,000         81.00%           Trinidad and Tobago         774,000         57.60%           Turkey         310,000         0.20%           Uganda <t< td=""><td>Senegal</td><td>570,000</td><td>4.20%</td></t<>	Senegal	570,000	4.20%
Sierra Leone         1,294,000         20,90%           Singapore         900,000         18.00%           Slovakia         4,730,000         80.00%           Slovenia         1,610,000         68.00%           Somalia         1,000         0.01%           South Africa         43,090,000         79.80%           South Sudan         6,010,000         60.50%           Spain         28,000,000         59.20%           Sri Lanka         1,531,000         7.50%           Sudan         525,000         1.50%           Suriname         262,000         51.60%           Sweden         6,577,478         64.30%           Switzerland         5,700,000         69.10%           Syria         1,800,000         10.00%           Tajikistan         110,000         1.40%           Tanzania         31,342,000         61.40%           Thailand         778,000         1.20%           Togo         1,966,000         29.00%           Tonga         84,000         81.00%           Turisia         50,000         0.10%           Turkey         310,000         0.20%           Turkey         310,000	Serbia	7,260,000	91.00%
Singapore         900,000         18.00%           Slovakia         4,730,000         80.00%           Slovenia         1,610,000         68.00%           Somalia         1,000         0.01%           South Africa         43,090,000         79.80%           South Sudan         6,010,000         60.50%           Spain         28,000,000         59.20%           Sri Lanka         1,531,000         7.50%           Sudan         525,000         1.50%           Suriname         262,000         51.60%           Sweden         6,577,478         64.30%           Switzerland         5,700,000         69.10%           Syria         1,800,000         10.00%           Tajikistan         110,000         1.40%           Tanzania         31,342,000         61.40%           Thailand         778,000         1.20%           Togo         1,966,000         29.00%           Tonga         84,000         81.00%           Turisia         50,000         0.10%           Turkey         310,000         0.20%           Turkey         310,000         9.20%           United Arab Emirates         940,000<	Seychelles	80,000	94.70%
Slovakia         4,730,000         80.00%           Slovenia         1,610,000         68.00%           Somalia         1,000         0.01%           South Africa         43,090,000         79.80%           South Sudan         6,010,000         60.50%           Spain         28,000,000         59.20%           Sri Lanka         1,531,000         7.50%           Sudan         525,000         1.50%           Suriname         262,000         51.60%           Sweden         6,577,478         64.30%           Switzerland         5,700,000         69.10%           Syria         1,800,000         10.00%           Tajikistan         110,000         1.40%           Tanzania         31,342,000         61.40%           Togo         1,966,000         29.00%           Toga         84,000         81.00%           Trinidad and Tobago         774,000         57.60%           Turkey         310,000         0.20%           Turkey         310,000         9.00%           Uganda         29,943,000         88.60%           Ukraine         34,830,000         81.90%           United Kingdom <t< td=""><td>Sierra Leone</td><td>1,294,000</td><td>20.90%</td></t<>	Sierra Leone	1,294,000	20.90%
Slovakia         4,730,000         80.00%           Slovenia         1,610,000         68.00%           Somalia         1,000         0.01%           South Africa         43,090,000         79.80%           South Sudan         6,010,000         60.50%           Spain         28,000,000         59.20%           Sri Lanka         1,531,000         7.50%           Sudan         525,000         1.50%           Suriname         262,000         51.60%           Sweden         6,577,478         64.30%           Switzerland         5,700,000         69.10%           Syria         1,800,000         10.00%           Tajikistan         110,000         1.40%           Tanzania         31,342,000         61.40%           Tanzania         31,342,000         61.40%           Togo         1,966,000         29.00%           Toga         84,000         81.00%           Trinidad and Tobago         774,000         57.60%           Turisia         50,000         0.10%           Turkey         310,000         0.20%           Uganda         29,943,000         88.60%           Urited Kingdom         <	Singapore	900,000	18.00%
Somalia         1,000         0.01%           South Africa         43,090,000         79.80%           South Sudan         6,010,000         60.50%           Spain         28,000,000         59.20%           Sri Lanka         1,531,000         7.50%           Sudan         525,000         1.50%           Suriname         262,000         51.60%           Sweden         6,577,478         64.30%           Switzerland         5,700,000         69.10%           Syria         1,800,000         10.00%           Tajikistan         110,000         1.40%           Tanzania         31,342,000         61.40%           Thailand         778,000         1.20%           Togo         1,966,000         29.00%           Tonga         84,000         81.00%           Trinidad and Tobago         774,000         57.60%           Turkey         310,000         0.20%           Turkey         310,000         9.00%           Uganda         29,943,000         88.60%           Ukraine         34,830,000         81.90%           United Kingdom         33,200,000         59.30%           United States		4,730,000	80.00%
South Africa         43,090,000         79.80%           South Sudan         6,010,000         60.50%           Spain         28,000,000         59.20%           Sri Lanka         1,531,000         7.50%           Sudan         525,000         1.50%           Suriname         262,000         51.60%           Sweden         6,577,478         64.30%           Switzerland         5,700,000         69.10%           Syria         1,800,000         10.00%           Tajikistan         110,000         1.40%           Tanzania         31,342,000         61.40%           Thailand         778,000         1.20%           Togo         1,966,000         29.00%           Tonga         84,000         81.00%           Tunisia         50,000         0.10%           Turkey         310,000         57.60%           Turkey         310,000         0.20%           Uganda         29,943,000         88.60%           Ukraine         34,830,000         81.90%           United Kingdom         33,200,000         59.30%           United States         213,000,000         59.30%           Uruguay	Slovenia	1,610,000	68.00%
South Sudan         6,010,000         60.50%           Spain         28,000,000         59.20%           Sri Lanka         1,531,000         7.50%           Sudan         525,000         1.50%           Suriname         262,000         51.60%           Sweden         6,577,478         64.30%           Switzerland         5,700,000         69.10%           Syria         1,800,000         10.00%           Tajikistan         110,000         1.40%           Tanzania         31,342,000         61.40%           Togo         1,966,000         29.00%           Toga         84,000         81.00%           Trinidad and Tobago         774,000         57.60%           Turkey         310,000         0.20%           Turkey         310,000         0.20%           Uganda         29,943,000         88.60%           Ukraine         34,830,000         81.90%           United Arab Emirates         940,000         9.00%           United States         213,000,000         73%           Uruguay         1,941,000         58.10%           Venezuela         28,340,000         88.00%           Vietnam	Somalia	1,000	0.01%
Spain         28,000,000         59.20%           Sri Lanka         1,531,000         7.50%           Sudan         525,000         1.50%           Suriname         262,000         51.60%           Sweden         6,577,478         64.30%           Switzerland         5,700,000         69.10%           Syria         1,800,000         10.00%           Tajikistan         110,000         1.40%           Tanzania         31,342,000         61.40%           Thailand         778,000         1.20%           Togo         1,966,000         29.00%           Tonga         84,000         81.00%           Trinidad and Tobago         774,000         57.60%           Turisia         50,000         0.10%           Turkey         310,000         0.20%           Turkmenistan         466,000         9.00%           Uganda         29,943,000         88.60%           Ukraine         34,830,000         81.90%           United Arab Emirates         940,000         9.00%           United States         213,000,000         73%           Uruguay         1,941,000         58.10%           Venezuela	South Africa	43,090,000	79.80%
Spain         28,000,000         59.20%           Sri Lanka         1,531,000         7.50%           Sudan         525,000         1.50%           Suriname         262,000         51.60%           Sweden         6,577,478         64.30%           Switzerland         5,700,000         69.10%           Syria         1,800,000         10.00%           Tajikistan         110,000         1.40%           Tanzania         31,342,000         61.40%           Thailand         778,000         1.20%           Togo         1,966,000         29.00%           Tonga         84,000         81.00%           Trinidad and Tobago         774,000         57.60%           Turisia         50,000         0.10%           Turkey         310,000         0.20%           Turkmenistan         466,000         9.00%           Uganda         29,943,000         88.60%           Ukraine         34,830,000         81.90%           United Arab Emirates         940,000         9.00%           United States         213,000,000         73%           Uruguay         1,941,000         58.10%           Venezuela	South Sudan	6,010,000	60.50%
Sri Lanka         1,531,000         7.50%           Sudan         525,000         1.50%           Suriname         262,000         51.60%           Sweden         6,577,478         64.30%           Switzerland         5,700,000         69.10%           Syria         1,800,000         10.00%           Tajikistan         110,000         1.40%           Tanzania         31,342,000         61.40%           Thailand         778,000         1.20%           Togo         1,966,000         29.00%           Tonga         84,000         81.00%           Trinidad and Tobago         774,000         57.60%           Turkey         310,000         0.20%           Turkey         310,000         0.20%           Turkmenistan         466,000         9.00%           Uganda         29,943,000         88.60%           Ukraine         34,830,000         81.90%           United Kingdom         33,200,000         59.30%           United Kingdom         33,200,000         59.30%           Uruguay         1,941,000         58.10%           Uruguay         1,941,000         58.10%           Venezuela	Spain		59.20%
Suriname         262,000         51.60%           Sweden         6,577,478         64.30%           Switzerland         5,700,000         69.10%           Syria         1,800,000         10.00%           Tajikistan         110,000         1.40%           Tanzania         31,342,000         61.40%           Thailand         778,000         1.20%           Togo         1,966,000         29.00%           Tonga         84,000         81.00%           Trinidad and Tobago         774,000         57.60%           Turkey         310,000         0.20%           Turkey         310,000         0.20%           Uganda         29,943,000         88.60%           Ukraine         34,830,000         81.90%           United Arab Emirates         940,000         9.00%           United States         213,000,000         59.30%           Uruguay         1,941,000         58.10%           Venezuela         28,340,000         88.00%           Veneruela         28,340,000         82.0%           Vietnam         7,038,000         8.20%           Vietnamia         12,939,000         95.50%	•		7.50%
Suriname         262,000         51.60%           Sweden         6,577,478         64.30%           Switzerland         5,700,000         69.10%           Syria         1,800,000         10.00%           Tajikistan         110,000         1.40%           Tanzania         31,342,000         61.40%           Thailand         778,000         1.20%           Togo         1,966,000         29.00%           Tonga         84,000         81.00%           Trinidad and Tobago         774,000         57.60%           Turkey         310,000         0.20%           Turkey         310,000         0.20%           Uganda         29,943,000         88.60%           Ukraine         34,830,000         81.90%           United Arab Emirates         940,000         9.00%           United States         213,000,000         59.30%           Uruguay         1,941,000         58.10%           Venezuela         28,340,000         88.00%           Veneruela         28,340,000         82.0%           Vietnam         7,038,000         8.20%           Vietnamia         12,939,000         95.50%	Sudan	525,000	1.50%
Switzerland         5,700,000         69.10%           Syria         1,800,000         10.00%           Tajikistan         110,000         1.40%           Tanzania         31,342,000         61.40%           Thailand         778,000         1.20%           Togo         1,966,000         29.00%           Tonga         84,000         81.00%           Trinidad and Tobago         774,000         57.60%           Turkey         310,000         0.20%           Turkmenistan         466,000         9.00%           Uganda         29,943,000         88.60%           Ukraine         34,830,000         81.90%           United Arab Emirates         940,000         9.00%           United Kingdom         33,200,000         59.30%           United States         213,000,000         73%           Uruguay         1,941,000         58.10%           Venezuela         28,340,000         88.00%           Vietnam         7,038,000         8.20%           Yemen         41,000         0.01%           Zambia         12,939,000         95.50%	Suriname		51.60%
Switzerland         5,700,000         69.10%           Syria         1,800,000         10.00%           Tajikistan         110,000         1.40%           Tanzania         31,342,000         61.40%           Thailand         778,000         1.20%           Togo         1,966,000         29.00%           Tonga         84,000         81.00%           Trinidad and Tobago         774,000         57.60%           Turkey         310,000         0.20%           Turkmenistan         466,000         9.00%           Uganda         29,943,000         88.60%           Ukraine         34,830,000         81.90%           United Arab Emirates         940,000         9.00%           United Kingdom         33,200,000         59.30%           United States         213,000,000         73%           Uruguay         1,941,000         58.10%           Venezuela         28,340,000         88.00%           Vietnam         7,038,000         8.20%           Yemen         41,000         0.01%           Zambia         12,939,000         95.50%	Sweden	6,577,478	64.30%
Syria         1,800,000         10.00%           Tajikistan         110,000         1.40%           Tanzania         31,342,000         61.40%           Thailand         778,000         1.20%           Togo         1,966,000         29.00%           Tonga         84,000         81.00%           Trinidad and Tobago         774,000         57.60%           Turisia         50,000         0.10%           Turkey         310,000         0.20%           Turkmenistan         466,000         9.00%           Uganda         29,943,000         88.60%           Ukraine         34,830,000         81.90%           United Arab Emirates         940,000         9.00%           United Kingdom         33,200,000         59.30%           United States         213,000,000         73%           Uruguay         1,941,000         58.10%           Venezuela         28,340,000         88.00%           Vietnam         7,038,000         8.20%           Yemen         41,000         0.01%           Zambia         12,939,000         95.50%	Switzerland		
Tajikistan         110,000         1.40%           Tanzania         31,342,000         61.40%           Thailand         778,000         1.20%           Togo         1,966,000         29.00%           Tonga         84,000         81.00%           Trinidad and Tobago         774,000         57.60%           Tunisia         50,000         0.10%           Turkey         310,000         0.20%           Turkmenistan         466,000         9.00%           Uganda         29,943,000         88.60%           Ukraine         34,830,000         81.90%           United Arab Emirates         940,000         9.00%           United Kingdom         33,200,000         59.30%           United States         213,000,000         73%           Uruguay         1,941,000         58.10%           Venezuela         28,340,000         88.00%           Vietnam         7,038,000         8.20%           Yemen         41,000         0.01%           Zambia         12,939,000         95.50%	Syria		10.00%
Tanzania       31,342,000       61.40%         Thailand       778,000       1.20%         Togo       1,966,000       29.00%         Tonga       84,000       81.00%         Trinidad and Tobago       774,000       57.60%         Tunisia       50,000       0.10%         Turkey       310,000       0.20%         Turkmenistan       466,000       9.00%         Uganda       29,943,000       88.60%         Ukraine       34,830,000       81.90%         United Arab Emirates       940,000       9.00%         United Kingdom       33,200,000       59.30%         Uruguay       1,941,000       58.10%         Uzbekistan       710,000       2.60%         Venezuela       28,340,000       88.00%         Vietnam       7,038,000       8.20%         Yemen       41,000       0.01%         Zambia       12,939,000       95.50%	•		1.40%
Thailand       778,000       1.20%         Togo       1,966,000       29.00%         Tonga       84,000       81.00%         Trinidad and Tobago       774,000       57.60%         Tunisia       50,000       0.10%         Turkey       310,000       0.20%         Turkmenistan       466,000       9.00%         Uganda       29,943,000       88.60%         Ukraine       34,830,000       81.90%         United Arab Emirates       940,000       9.00%         United Kingdom       33,200,000       59.30%         Uruguay       1,941,000       58.10%         Uzbekistan       710,000       2.60%         Venezuela       28,340,000       88.00%         Vietnam       7,038,000       8.20%         Yemen       41,000       0.01%         Zambia       12,939,000       95.50%		31,342,000	61.40%
Tonga         84,000         81.00%           Trinidad and Tobago         774,000         57.60%           Tunisia         50,000         0.10%           Turkey         310,000         0.20%           Turkmenistan         466,000         9.00%           Uganda         29,943,000         88.60%           Ukraine         34,830,000         81.90%           United Arab Emirates         940,000         9.00%           United Kingdom         33,200,000         59.30%           United States         213,000,000         73%           Uruguay         1,941,000         58.10%           Uzbekistan         710,000         2.60%           Venezuela         28,340,000         88.00%           Vietnam         7,038,000         8.20%           Yemen         41,000         0.01%           Zambia         12,939,000         95.50%	Thailand	778,000	1.20%
Tonga         84,000         81.00%           Trinidad and Tobago         774,000         57.60%           Tunisia         50,000         0.10%           Turkey         310,000         0.20%           Turkmenistan         466,000         9.00%           Uganda         29,943,000         88.60%           Ukraine         34,830,000         81.90%           United Arab Emirates         940,000         9.00%           United Kingdom         33,200,000         59.30%           United States         213,000,000         73%           Uruguay         1,941,000         58.10%           Uzbekistan         710,000         2.60%           Venezuela         28,340,000         88.00%           Vietnam         7,038,000         8.20%           Yemen         41,000         0.01%           Zambia         12,939,000         95.50%	Togo	1,966,000	29.00%
Trinidad and Tobago         774,000         57.60%           Tunisia         50,000         0.10%           Turkey         310,000         0.20%           Turkmenistan         466,000         9.00%           Uganda         29,943,000         88.60%           Ukraine         34,830,000         81.90%           United Arab Emirates         940,000         9.00%           United Kingdom         33,200,000         59.30%           Uruguay         1,941,000         58.10%           Uzbekistan         710,000         2.60%           Venezuela         28,340,000         88.00%           Vietnam         7,038,000         8.20%           Yemen         41,000         0.01%           Zambia         12,939,000         95.50%		84,000	81.00%
Tunisia       50,000       0.10%         Turkey       310,000       0.20%         Turkmenistan       466,000       9.00%         Uganda       29,943,000       88.60%         Ukraine       34,830,000       81.90%         United Arab Emirates       940,000       9.00%         United Kingdom       33,200,000       59.30%         United States       213,000,000       73%         Uruguay       1,941,000       58.10%         Uzbekistan       710,000       2.60%         Venezuela       28,340,000       88.00%         Vietnam       7,038,000       8.20%         Yemen       41,000       0.01%         Zambia       12,939,000       95.50%	<u> </u>	774,000	57.60%
Turkmenistan       466,000       9.00%         Uganda       29,943,000       88.60%         Ukraine       34,830,000       81.90%         United Arab Emirates       940,000       9.00%         United Kingdom       33,200,000       59.30%         United States       213,000,000       73%         Uruguay       1,941,000       58.10%         Uzbekistan       710,000       2.60%         Venezuela       28,340,000       88.00%         Vietnam       7,038,000       8.20%         Yemen       41,000       0.01%         Zambia       12,939,000       95.50%		50,000	0.10%
Turkmenistan       466,000       9.00%         Uganda       29,943,000       88.60%         Ukraine       34,830,000       81.90%         United Arab Emirates       940,000       9.00%         United Kingdom       33,200,000       59.30%         United States       213,000,000       73%         Uruguay       1,941,000       58.10%         Uzbekistan       710,000       2.60%         Venezuela       28,340,000       88.00%         Vietnam       7,038,000       8.20%         Yemen       41,000       0.01%         Zambia       12,939,000       95.50%	Turkey	310,000	0.20%
Ukraine       34,830,000       81.90%         United Arab Emirates       940,000       9.00%         United Kingdom       33,200,000       59.30%         United States       213,000,000       73%         Uruguay       1,941,000       58.10%         Uzbekistan       710,000       2.60%         Venezuela       28,340,000       88.00%         Vietnam       7,038,000       8.20%         Yemen       41,000       0.01%         Zambia       12,939,000       95.50%	Turkmenistan	466,000	9.00%
Ukraine       34,830,000       81.90%         United Arab Emirates       940,000       9.00%         United Kingdom       33,200,000       59.30%         United States       213,000,000       73%         Uruguay       1,941,000       58.10%         Uzbekistan       710,000       2.60%         Venezuela       28,340,000       88.00%         Vietnam       7,038,000       8.20%         Yemen       41,000       0.01%         Zambia       12,939,000       95.50%	Uganda	29,943,000	88.60%
United Kingdom       33,200,000       59.30%         United States       213,000,000       73%         Uruguay       1,941,000       58.10%         Uzbekistan       710,000       2.60%         Venezuela       28,340,000       88.00%         Vietnam       7,038,000       8.20%         Yemen       41,000       0.01%         Zambia       12,939,000       95.50%	Ukraine	34,830,000	81.90%
United States       213,000,000       73%         Uruguay       1,941,000       58.10%         Uzbekistan       710,000       2.60%         Venezuela       28,340,000       88.00%         Vietnam       7,038,000       8.20%         Yemen       41,000       0.01%         Zambia       12,939,000       95.50%	United Arab Emirates	940,000	9.00%
Uruguay       1,941,000       58.10%         Uzbekistan       710,000       2.60%         Venezuela       28,340,000       88.00%         Vietnam       7,038,000       8.20%         Yemen       41,000       0.01%         Zambia       12,939,000       95.50%	United Kingdom	33,200,000	59.30%
Uruguay       1,941,000       58.10%         Uzbekistan       710,000       2.60%         Venezuela       28,340,000       88.00%         Vietnam       7,038,000       8.20%         Yemen       41,000       0.01%         Zambia       12,939,000       95.50%			73%
Uzbekistan         710,000         2.60%           Venezuela         28,340,000         88.00%           Vietnam         7,038,000         8.20%           Yemen         41,000         0.01%           Zambia         12,939,000         95.50%		1,941,000	
Venezuela       28,340,000       88.00%         Vietnam       7,038,000       8.20%         Yemen       41,000       0.01%         Zambia       12,939,000       95.50%			2.60%
Vietnam       7,038,000       8.20%         Yemen       41,000       0.01%         Zambia       12,939,000       95.50%	Venezuela	28,340,000	
Yemen         41,000         0.01%           Zambia         12,939,000         95.50%			
Zambia 12,939,000 95.50%			
	Zimbabwe	12,500,000	87.00%

Europe	565,560,000	76.20%
Latin America and the Caribbean	531,280,000	90.00%
Africa	526,016,926	62.70%
Asia	375,905,000	12.00%
North America	266,630,000	77.40%
Oceania	25,754,000	73.30%
Middle East-North Africa	16,000,000	5.00%
Total	2,431,209,718	33.40%

#### **Lesson 18: Scriptures to All Nations**

### I. God's Commandment that the Scriptures Go to All Nations

- A. Romans 16:25 Now to him that is of power to stablish you according to my gospel, and the preaching of Jesus Christ, according to the revelation of the mystery, which was kept secret since the world began,
- B. 26 But now is made manifest, and by the scriptures of the prophets, according to the commandment of the everlasting God, made known to all nations for the obedience of faith:
- C. 27 To God only wise, be glory through Jesus Christ for ever. Amen.

### II. All Nations Do Not Have the Word of God

- A. All nations have some people who have heard the gospel
- B. Of the 17,070 people groups, 7,098 are unreached
- C. Statistics (Wycliffe)
  - 7378 total languages in the world
  - Total world population 7.9 billion people
  - 3495 languages with some Scripture 7.04 billion people
  - 717 languages with a complete Bible 5.75 billion people
  - 1582 languages with a complete New Testament (some also have Old Testament portions) 830 million people
  - 1196 languages with some translated Bible portions 457 million people
  - 828 languages have work in progress 67.6 million people
  - 1892 languages need translation (or preparatory work) to begin 145 million people
  - 1119 languages are not vital enough to plan translation work 2.8 million people
  - 44 language communities served by Scripture in another language 4.6 million people
  - 1.51 billion people, speaking 6661 languages, do not have a full Bible in their first language.
  - 145 million people, speaking 1892 languages, still need translation work to begin:
  - Africa 558 languages, 16 million people
  - Americas 119 languages, 2.4 million people
  - Asia 751 languages, 124 million people
  - Europe 59 languages, 2.3 million people
  - Pacific 405 languages, 0.43 million people

### III. Church's Responsibility to Publish and Distribute the Scriptures

- A. New Testament is for all people in the world
- B. Lost benefit from gospel John and Romans
- C. Saved and baptized benefit from the Old and the New Testaments
- D. If every church did some effort in scripture publishing and distribution the world would be saturated with Bibles in a year. Every Baptist in USA giving \$90 would saturate the world.

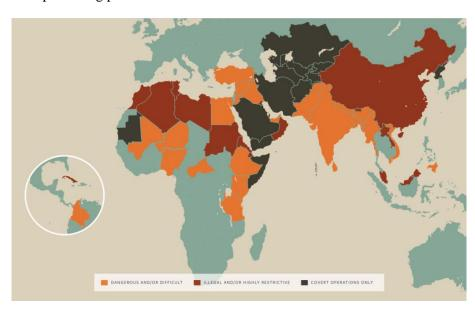
#### **Countries Where the Bible is Persecuted** IV.

- A. 52 countries restrict the Bible
- B. 61.4% of the world's population live in these 52 countriesC. Much of the world lies in these countries

52 countries where the bible is illegal and/or severely persecuted (2020 poulations):		
Covert Operations C	Only	
1. Afghanistan	38,928,346	
2. Iran	83,992,949	
3. Kazakhstan	18,776,707	
4. Kyrgyzstan	6,524,195	
5. Maldives	540,544	
6. Mauritania	4,649,658	
7. North Korea	25,778,816	
8. Saudi Arabia	34,813,871	
9. Somalia	15,893,222	
10. Tajikistan	9,537,645	
11. Turkmenistan	6,031,200	
12. Uzbekistan	33,469,203	
Illegal or Highly Restr	ictive	
13. Yemen	29,825,964	
14. Algeria	43,851,044	
15. Bhutan	771,608	
16. Brunei	437,479	
17. China	1,439,323,776	
18. Cuba	11,326,616	
19. Djibouti	988,000	
20. Eritrea	3,546,421	
21. Kuwait	4,270,571	
22. Laos	7,275,560	
23. Libya	6,871,292	
24. Malaysia	32,365,999	
25. Morocco	36,910,560	
26. Oman	5,106,626	
27. Sudan	43,849,260	
28. Tunisia	11,818,619	
Dangerous and Difficult		
29. Bahrain	1,701,575	

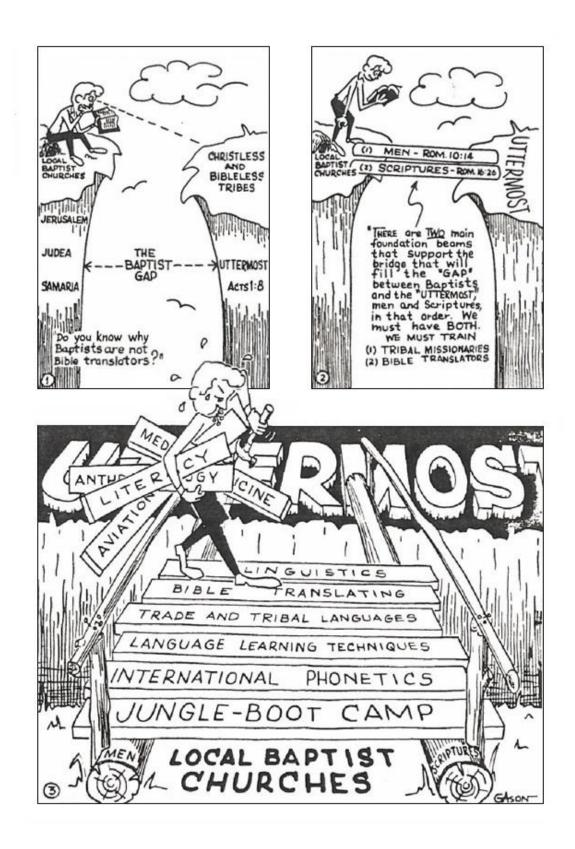
30. Bangladesh	164,689,383
31. Central African Republic	4,829,767
32. Colombia	50,882,891
33. Egypt	102,334,404
34. Ethiopia	114,963,588
35. India	1,380,004,385
36. Iraq	40,222,493
37. Jordan	10,203,134
38. Kenya	53,771,296
39. Lebanon	6,825,445
40. Mali	20,250,833
41. Myanmar (Burma)	54,409,800
42. Nepal	29,136,808
43. Niger	24,206,644
44. Nigeria	206,139,589
45. Pakistan	220,892,340
46. Philippines (Mindanao)	25,700,000
47. Sri Lanka	21,413,249
48. Syria	17,500,658
49. Tanzania	59,734,218
50. Turkey	84,339,067
51. United Arab Emirates	9,890,402
52. Vietnam	97,338,579
Total	4,758,856,299

## D. Map showing parts of the world without Bible freedom



### V. Be Aware of the "Baptist Gap"

- A. Sowers are to sow the seed this is the man and the scriptures
- B. Matthew 13:1 The same day went Jesus out of the house, and sat by the sea side.
- C. 2 And great multitudes were gathered together unto him, so that he went into a ship, and sat; and the whole multitude stood on the shore.
- D. 3 And he spake many things unto them in parables, saying, Behold, a sower went forth to sow:
- E. Missionaries without scriptures is like sowers without seed
- F. Bible colleges, institutes, seminaries, and universities need to teach their students the need to publish and distribute the word of God.
- G. Missionaries and pastors need "good vision" to see the need for scripture distribution.
- H. This work has been neglected for too long.
- I. Planks to close the "Baptist Gap":
  - Good missionary training
  - Language study
  - Ethnology
  - Bible translating
  - Book publishing
  - Fund raising
  - Literacy projects
  - Transportation logistics
- J. Every Baptist church should support missions
- K. Every Baptist church should support scripture work
- L. Missions fund and Scripture fund
- M. Money offered to missionaries to print the word of God on the field.



#### Lesson 19: Breakdown of the World

### I. God's Divisions

- A. Revelation 7:9 After this I beheld, and, lo, a great multitude, which no man could number, of all nations, and kindreds, and people, and tongues, stood before the throne, and before the Lamb, clothed with white robes, and palms in their hands;
- B. Nations
- C. Kindreds
- D. People
- E. Tongues

### II. Nations

- A. A nation is a large body of people united by common descent, history, culture, or language, inhabiting a particular country or territory.
- B. Genesis 10:5 By these were the isles of the Gentiles divided in their lands; every one after his tongue, after their families, in their nations.
- C. 20 These are the sons of Ham, after their families, after their tongues, in their countries, and in their nations.
- D. 31 These are the sons of Shem, after their families, after their tongues, in their lands, after their nations
- E. 32 These are the families of the sons of Noah, after their generations, in their nations: and by these were the nations divided in the earth after the flood.
- F. Genesis 12:2 And I will make of thee a great nation, and I will bless thee, and make thy name great; and thou shalt be a blessing:

### III. Kindreds

- A. Kindred is one's family and relations.
- B. Genesis 12:1 Now the LORD had said unto Abram, Get thee out of thy country, and from thy kindred, and from thy father's house, unto a land that I will shew thee:
- C. Genesis 24:4 But thou shalt go unto my country, and to my kindred, and take a wife unto my son Isaac.
- D. 7 The LORD God of heaven, which took me from my father's house, and from the land of my kindred, and which spake unto me, and that sware unto me, saying, Unto thy seed will I give this land; he shall send his angel before thee, and thou shalt take a wife unto my son from thence.
- E. 38 But thou shalt go unto my father's house, and to my kindred, and take a wife unto my son.
- F. 40 And he said unto me, The LORD, before whom I walk, will send his angel with thee, and prosper thy way; and thou shalt take a wife for my son of my kindred, and of my father's house:
- G. 41 Then shalt thou be clear from this my oath, when thou comest to my kindred; and if they give not thee one, thou shalt be clear from my oath.

- H. Genesis 31:3 And the LORD said unto Jacob, Return unto the land of thy fathers, and to thy kindred; and I will be with thee.
- I. 13 I am the God of Bethel, where thou anointedst the pillar, and where thou vowedst a vow unto me: now arise, get thee out from this land, and return unto the land of thy kindred.

### IV. People

- A. People are the men, women, and children of a particular nation, community, or ethnic group. The inhabit a certain area or place.
- B. People means the entire body of persons who constitute a community or other group by virtue of a common culture, history, etc.
- C. Genesis 11:6 And the LORD said, Behold, the people is one, and they have all one language; and this they begin to do: and now nothing will be restrained from them, which they have imagined to do.
- D. Genesis 17:14 And the uncircumcised man child whose flesh of his foreskin is not circumcised, that soul shall be cut off from his people; he hath broken my covenant.
- E. 16 And I will bless her, and give thee a son also of her: yea, I will bless her, and she shall be a mother of nations; kings of people shall be of her.
- F. Genesis 23:7 And Abraham stood up, and bowed himself to the people of the land, even to the children of Heth.

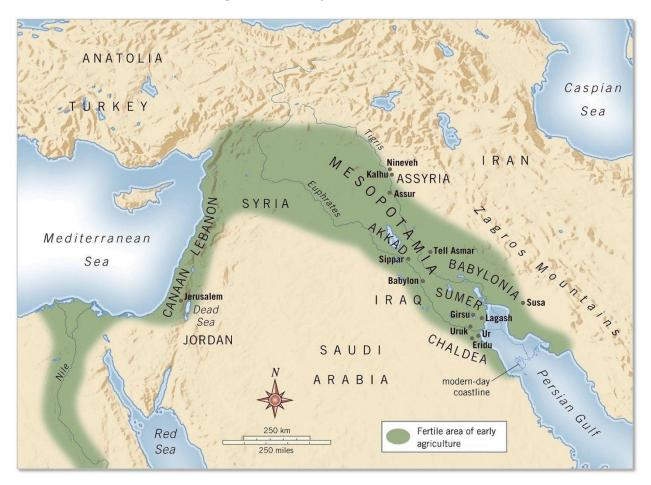
### V. Tongues

- A. A tongue is the language of the people
- B. Genesis 10:5 By these were the isles of the Gentiles divided in their lands; every one after his tongue, after their families, in their nations.
- C. 20 These are the sons of Ham, after their families, after their tongues, in their countries, and in their nations.
- D. 31 These are the sons of Shem, after their families, after their tongues, in their lands, after their nations.
- E. Deuteronomy 28:49 The LORD shall bring a nation against thee from far, from the end of the earth, as swift as the eagle flieth; a nation whose tongue thou shalt not understand;

#### Lesson 20: Mesopotamia and the Fertile Crescent

#### I. Mesopotamia is Part of the Fertile Crescent

- A. Also called Padan-Aram in the Bible
- B. This area is named the Fertile Crescent because of its rich soil
- C. This area is often called the "cradle of civilization"
- D. The Fertile Crescent is located in the Middle East. ...
- E. Irrigation and agriculture developed here because of the fertile soil found near these rivers.
- F. Access to water helped with farming and trade routes.



## II. History of the Fertile Crescent

- A. The Fertile Crescent is traditionally associated in the Jewish, Christian and Muslim faiths with the earthly location of the Garden of Eden.
- B. Since Eden existed before the flood, we do not know what maps looked like before Noah.
- C. We can only assume this is the "birthplace of civilization."
- D. God likely selected part of this area as the Promised Land because of its many advantages.

- Rich soil for cultivating
- · Access to and an abundance of water
- The area has two great northern rivers, the Tigris and Euphrates, running southeasterly at the northern most extremity
- The area has the Nile to its south
- The area has the merchant Mediterranean Sea to the west
- The topographic sphere known as the *Levant* was the perfect place for civilizations to intersect.
- Today, the *Levant* comprises of Israel, Syria, Lebanon, Jordan, and present-day Turkey southeast of the Euphrates.

#### **III.** Connections to Many Lands

- A. The Fertile Crescent serves as a natural land bridge connecting three continents, Africa (south), Europe, (north), Asia (northeast), and the Arab Penisula (east).
- B. The *Levant*, and specifically the land of Canaan, was the ideal place to generate exposure in the ancient world.
- C. Amid the constant influx of international travelers that utilized the region's strategic highways for trade and commerce, the nations would encounter a people and a God unlike any other.
- D. The region includes parts of the modern countries of Israel, Lebanon, Jordan, Syria, northern Egypt, and Iraq, and the Mediterranean Sea coast lies to its west.
- E. To the south of the arc is the Arabian Desert, and at its southeast point is the Persian Gulf.
- F. Geologically, this region corresponds with the intersection of the Iranian, African, and Arabian tectonic plates.

#### IV. Commerce and Religion

- A. From about 2500 BCE, great civilizations arose in the Fertile Crescent.
- B. Trade routes followed the rivers.
- C. The rivers were used as water highways to transport goods
- D. The many people brought many false gods and religions.
- E. Babylon was a center for learning, law, science, mathematics, and art.
- F. Empires arose in Mesopotamia, Egypt, and Phoenicia.

#### **Lesson 21: Groups of People in the New Testament**

#### I. <u>Jews</u>

- A. Seed of Abraham through Isaac and Jacob
- B. Twelve tribes
- C. Asher, Dan, Ephraim, Gad, Issachar, Manasseh, Naphtali, Reuben, Simeon, Zebulun, Judah and Benjamin.
- D. Benjamin and Judah were part of the southern kingdom of Juda that went into Babylonian captivity
- E. The ten northern tribes went into dispersion under Assyrian rule.
- F. Some tribes returned to southern kingdom
- G. 2 Chronicles 11:5, 13-17
- H. 2 Chronicles 15:8-9
- I. 2 Chronicles 35:17-18
- J. Ezra 7:28
- K. Ezra 6:16-17
- L. 144,00 Jews in Revelation (Dan and Ephraim not present)

Genesis 29-30	Numbers 1	Revelation 7 Reuben Simeon		
Reuben	Reuben			
Simeon	Simeon			
Levi	Judah	Levi		
Judah	Dan	Judah		
Dan	Naphtali	Manasseh		
Naphtali	Gad	Naphtali		
Gad	Asher	Gad		
Asher	Issachar	Asher		
Issachar	Zebulun	Issachar		
Zebulun	Ephraim	Zebulun		
Joseph	Manasseh	Joseph		
Benjamin	Benjamin	Benjamin		

#### II. Samaritans

- A. Samaria was the capitol of the northern kingdom of Israel after the divided kingdom after Solomon.
- B. Assyria dispersed these ten tribes and they intermingled with the heathen
- C. Ezekiel 4:13 And the LORD said, Even thus shall the children of Israel eat their defiled bread among the Gentiles, whither I will drive them.
- D. Jews from Judah looked down on the Samaritans as impure Jews
- E. John 8:48 Then answered the Jews, and said unto him, Say we not well that thou art a Samaritan, and hast a devil?

## III. Gentiles

- A. Gentiles are all who are not Jews or Samaritans
- B. Canaanites considered Gentiles
- C. Acts 7:45 Which also our fathers that came after brought in with Jesus into the possession of the Gentiles, whom God drave out before the face of our fathers, unto the days of David;
- D. Jesus ministered in Galilee
- E. Matthew 4:15 The land of Zabulon, and the land of Nephthalim, by the way of the sea, beyond Jordan, Galilee of the Gentiles;
- F. 16 The people which sat in darkness saw great light; and to them which sat in the region and shadow of death light is sprung up.
- G. 17 From that time Jesus began to preach, and to say, Repent: for the kingdom of heaven is at hand.
- H. Matthew 12:18 Behold my servant, whom I have chosen; my beloved, in whom my soul is well pleased: I will put my spirit upon him, and he shall shew judgment to the Gentiles.
- I. 21 And in his name shall the Gentiles trust.

#### IV. Greeks

- A. Acts 6:1 And in those days, when the number of the disciples was multiplied, there arose a murmuring of the Grecians against the Hebrews, because their widows were neglected in the daily ministration.
- B. Acts 11:20 And some of them were men of Cyprus and Cyrene, which, when they were come to Antioch, spake unto the Grecians, preaching the Lord Jesus.
- C. Greeks seek after wisdom
- D. 1 Corinthians 1:22 For the Jews require a sign, and the Greeks seek after wisdom:
- E. 23 But we preach Christ crucified, unto the Jews a stumblingblock, and unto the Greeks foolishness;
- F. 24 But unto them which are called, both Jews and Greeks, Christ the power of God, and the wisdom of God.
- G. Acts 14:1 And it came to pass in Iconium, that they went both together into the synagogue of the Jews, and so spake, that a great multitude both of the Jews and also of the Greeks believed.
- H. Acts 16:1 Then came he to Derbe and Lystra: and, behold, a certain disciple was there, named Timotheus, the son of a certain woman, which was a Jewess, and believed; but his father was a Greek:
- I. 3 Him would Paul have to go forth with him; and took and circumcised him because of the Jews which were in those quarters: for they knew all that his father was a Greek.
- J. Acts 20:21 Testifying both to the Jews, and also to the Greeks, repentance toward God, and faith toward our Lord Jesus Christ.

## V. <u>Barbarians</u>

- A. Barbarians in the new Testament are non-Greek-speaking Gentiles
- B. Persians, Egyptians, Medes and Phoenicians

- C. Acts 28:2 And the barbarous people shewed us no little kindness: for they kindled a fire, and received us every one, because of the present rain, and because of the cold.
- D. 4 And when the barbarians saw the venomous beast hang on his hand, they said among themselves, No doubt this man is a murderer, whom, though he hath escaped the sea, yet vengeance suffereth not to live.
- E. Romans 1:14 I am debtor both to the Greeks, and to the Barbarians; both to the wise, and to the unwise.
- F. 1 Corinthians 14:11 Therefore if I know not the meaning of the voice, I shall be unto him that speaketh a barbarian, and he that speaketh shall be a barbarian unto me.
- G. Colossians 3:11 Where there is neither Greek nor Jew, circumcision nor uncircumcision, Barbarian, Scythian, bond nor free: but Christ is all, and in all.



#### VI. Scythians

- A. Scythian, also called Scyth, Saka, and Sacae, member of a nomadic people, originally of Iranian stock, known from as early as the 9th century bc who migrated westward from Central Asia to southern Russia and Ukraine in the 8th and 7th centuries bc.
- B. The Scythians consisted of "all the pastoral tribes who dwelt to the north of the Black Sea and the Caspian, and were scattered far away toward the east
- C. Colossians 3:11 Where there is neither Greek nor Jew, circumcision nor uncircumcision, Barbarian, Scythian, bond nor free: but Christ is all, and in all.



#### VII. Heathen

- A. Heathen are Gentiles who do not know the God of the Bible, especially in Canaan
- B. Deuteronomy 4:27 And the LORD shall scatter you among the nations, and ye shall be left few in number among the heathen, whither the LORD shall lead you.
- C. Psalm 80:8 Thou hast brought a vine out of Egypt: thou hast cast out the heathen, and planted it.
- D. Psalm 105:44 And gave them the lands of the heathen: and they inherited the labour of the people;
- E. Psalm 135:15 The idols of the heathen are silver and gold, the work of men's hands.
- F. Matthew 6:7 But when ye pray, use not vain repetitions, as the heathen do: for they think that they shall be heard for their much speaking.
- G. Matthew 18:17 And if he shall neglect to hear them, tell it unto the church: but if he neglect to hear the church, let him be unto thee as an heathen man and a publican.
- H. Acts 4:25 Who by the mouth of thy servant David hast said, Why did the heathen rage, and the people imagine vain things?
- I. Galatians 1:16 To reveal his Son in me, that I might preach him among the heathen; immediately I conferred not with flesh and blood:
- J. Galatians 2:9 And when James, Cephas, and John, who seemed to be pillars, perceived the grace that was given unto me, they gave to me and Barnabas the right hands of fellowship; that we should go unto the heathen, and they unto the circumcision.
- K. Galatians 3:8 And the scripture, foreseeing that God would justify the heathen through faith, preached before the gospel unto Abraham, saying, In thee shall all nations be blessed.

#### VIII. Bond and Free

- A. Galatians 3:28 There is neither Jew nor Greek, there is neither bond nor free, there is neither male nor female: for ye are all one in Christ Jesus.
- B. These are slaves or freemen
- C. Free men were Roman citizens
- D. Paul was free born Acts 22:28
- E. Paul had rights as a Roman:
  - To appeal unto Caesar Acts 25:12; 26:32
  - To a fair trial Acts 22:25; 16:37
  - Not to be bound Acts 22:29
  - Protection Acts 23:27
  - Freely travel Romans 15:19

#### IX. Wise and Unwise

- A. Self-definitive
- B. Romans 1:14 I am debtor both to the Greeks, and to the Barbarians; both to the wise, and to the unwise.
- C. Educated and uneducated
- D. Scholar and common man
- E. Literate and illiterate

## X. Lost and Saved

- A. Lost know not Christ as Savior
- B. Matthew 18:11 For the Son of man is come to save that which was lost.
- C. 2 Corinthians 4:3 But if our gospel be hid, it is hid to them that are lost:
- D. 4 In whom the god of this world hath blinded the minds of them which believe not, lest the light of the glorious gospel of Christ, who is the image of God, should shine unto them.

#### XI. Religious Hypocrisy of the Jews

- A. Leaven Matthew 16:6, 12; Luke 12:1
- B. Disfiguring faces when they pray and fast Matthew 6:16
- C. Seeking own righteousness Romans 10:3
- D. Matthew 23 Hypocrite Discourse
- E. Colossians 3:11 Where there is neither Greek nor Jew, circumcision nor uncircumcision, Barbarian, Scythian, bond nor free: but Christ is all, and in all.

#### **Lesson 22: World Powers**

#### I. The Powers are Ordained by God

- A. Matthew 22:21 They say unto him, Caesar's. Then saith he unto them, Render therefore unto Caesar the things which are Caesar's; and unto God the things that are God's.
- B. Romans 13:1 Let every soul be subject unto the higher powers. For there is no power but of God: the powers that be are ordained of God.
- C. 2 Whosoever therefore resisteth the power, resisteth the ordinance of God: and they that resist shall receive to themselves damnation.
- D. 3 For rulers are not a terror to good works, but to the evil. Wilt thou then not be afraid of the power? do that which is good, and thou shalt have praise of the same:
- E. 4 For he is the minister of God to thee for good. But if thou do that which is evil, be afraid; for he beareth not the sword in vain: for he is the minister of God, a revenger to execute wrath upon him that doeth evil.
- F. 5 Wherefore ye must needs be subject, not only for wrath, but also for conscience sake.
- G. 6 For for this cause pay ye tribute also: for they are God's ministers, attending continually upon this very thing.
- H. 7 Render therefore to all their dues: tribute to whom tribute is due; custom to whom custom; fear to whom fear; honour to whom honour.
- I. 8 Owe no man any thing, but to love one another: for he that loveth another hath fulfilled the law.

#### II. Pray for Rulers

- A. 1 Timothy 2:1 I exhort therefore, that, first of all, supplications, prayers, intercessions, and giving of thanks, be made for all men;
- B. 2 For kings, and for all that are in authority; that we may lead a quiet and peaceable life in all godliness and honesty.
- C. 3 For this is good and acceptable in the sight of God our Saviour;
- D. 4 Who will have all men to be saved, and to come unto the knowledge of the truth.
- E. 5 For there is one God, and one mediator between God and men, the man Christ Jesus;
- F. 6 Who gave himself a ransom for all, to be testified in due time.

#### III. <u>Kingdoms in the Bible</u>

- A. Babel
- B. Egypt
- C. Assyria
- D. Babylon
- E. Persia
- F. Greece
- G. Rome

## IV. Top Ten World Powers (2021)

- A. USA GDP \$21.4 trillion, GDP per capita \$65,280
- B. China GDP \$14.3 trillion, GDP per capita \$10,217
- C. Russia GDP \$1.69 trillion, GDP per capita \$11,498
- D. Germany GDP \$3.86 trillion, GDP per capita \$46,468
- E. United Kingdom GDP \$2.83 trillion, GDP per capita \$42,354
- F. Japan GDP \$5.06 trillion, GDP per capita \$40,113
- G. France GDP \$2.72 trillion, GDP per capita \$40,380
- H. South Korea GDP \$1.65 trillion, GDP per capita \$31,846
- I. Saudi Arabia GDP \$793 billion, GDP per capita \$23,140
- J. United Arab Emirates GDP \$42i billion, GDP per capita \$43,103

## V. <u>Contributors to Being a World Power</u>

- A. Military
- B. Wealth
- C. Technology
- D. Information
- E. Communication
- F. Political influence
- G. Media coverage

#### Lesson 23: Believers are Hated by the World

#### I. Hated For Jesus' Name Sake

- A. Mark 13:13 And ye shall be hated of all men for my name's sake: but he that shall endure unto the end, the same shall be saved.
- B. Luke 21:17 And ye shall be hated of all men for my name's sake.
- C. John 15:18 If the world hate you, ye know that it hated me before it hated you.
- D. 19 If ye were of the world, the world would love his own: but because ye are not of the world, but I have chosen you out of the world, therefore the world hateth you.
- E. 1 John 3:13 Marvel not, my brethren, if the world hate you.

## II. Saved are Not of the World

- A. John 15:19 If ye were of the world, the world would love his own: but because ye are not of the world, but I have chosen you out of the world, therefore the world hateth you.
- B. 20 Remember the word that I said unto you, The servant is not greater than his lord. If they have persecuted me, they will also persecute you; if they have kept my saying, they will keep yours also.
- C. 21 But all these things will they do unto you for my name's sake, because they know not him that sent me.

## III. Believers Not Taken Out of the world

- A. John 17:14 I have given them thy word; and the world hath hated them, because they are not of the world, even as I am not of the world.
- B. 15 I pray not that thou shouldest take them out of the world, but that thou shouldest keep them from the evil.
- C. 16 They are not of the world, even as I am not of the world.
- D. 17 Sanctify them through thy truth: thy word is truth.
- E. 18 As thou hast sent me into the world, even so have I also sent them into the world.

#### IV. Jesus' Spiritual Kingdom

- A. Kingdom of God
- B. Spiritual kingdom Romans 14:17
- C. Conversation in heaven Philippians 3:21
- D. In Christ Ephesians 2:6
- E. Born again John 3:3
- F. John 18:36 Jesus answered, My kingdom is not of this world: if my kingdom were of this world, then would my servants fight, that I should not be delivered to the Jews: but now is my kingdom not from hence.

#### Lesson 24: New Testament Places and People Described

#### I. Jerusalem, Judea, and Samaria

- A. Area of Jesus' ministry
- B. First Baptist church is in Jerusalem, built by Jesus Christ

#### II. Galilee

- A. Place of Jesus' main ministry
- B. Gentiles
- C. Matthew 11:20 Then began he to upbraid the cities wherein most of his mighty works were done, because they repented not:
- D. 21 Woe unto thee, Chorazin! woe unto thee, Bethsaida! for if the mighty works, which were done in you, had been done in Tyre and Sidon, they would have repented long ago in sackcloth and ashes.
- E. 22 But I say unto you, It shall be more tolerable for Tyre and Sidon at the day of judgment, than for you.
- F. 23 And thou, Capernaum, which art exalted unto heaven, shalt be brought down to hell: for if the mighty works, which have been done in thee, had been done in Sodom, it would have remained until this day.
- G. 24 But I say unto you, That it shall be more tolerable for the land of Sodom in the day of judgment, than for thee.

#### III. Tyre and Sidon

- A. Syrophoenician Greek
- B. Mark 7:24 And from thence he arose, and went into the borders of Tyre and Sidon, and entered into an house, and would have no man know it: but he could not be hid.
- C. 25 For a certain woman, whose young daughter had an unclean spirit, heard of him, and came and fell at his feet:
- D. 26 The woman was a Greek, a Syrophenician by nation; and she besought him that he would cast forth the devil out of her daughter.
- E. 27 But Jesus said unto her, Let the children first be filled: for it is not meet to take the children's bread, and to cast it unto the dogs.
- F. 28 And she answered and said unto him, Yes, Lord: yet the dogs under the table eat of the children's crumbs.
- G. 29 And he said unto her, For this saying go thy way; the devil is gone out of thy daughter.
- H. 30 And when she was come to her house, she found the devil gone out, and her daughter laid upon the bed.
- I. 31 And again, departing from the coasts of Tyre and Sidon, he came unto the sea of Galilee, through the midst of the coasts of Decapolis.
- J. Matthew 15:21 Then Jesus went thence, and departed into the coasts of Tyre and Sidon.
- K. 22 And, behold, a woman of Canaan came out of the same coasts, and cried unto him, saying, Have mercy on me, O Lord, thou Son of David; my daughter is grievously vexed with a devil.

- L. 23 But he answered her not a word. And his disciples came and besought him, saying, Send her away; for she crieth after us.
- M. 24 But he answered and said, I am not sent but unto the lost sheep of the house of Israel.
- N. 25 Then came she and worshipped him, saying, Lord, help me.
- O. 26 But he answered and said, It is not meet to take the children's bread, and to cast it to dogs.
- P. 27 And she said, Truth, Lord: yet the dogs eat of the crumbs which fall from their masters' table.
- Q. 28 Then Jesus answered and said unto her, O woman, great is thy faith: be it unto thee even as thou wilt. And her daughter was made whole from that very hour.
- R. 29 And Jesus departed from thence, and came nigh unto the sea of Galilee; and went up into a mountain, and sat down there.

#### IV. Asia

- A. Ephesus Diana worshippers
- B. Paul at Ephesus
- C. Acts 19:8 And he went into the synagogue, and spake boldly for the space of three months, disputing and persuading the things concerning the kingdom of God.
- D. 9 But when divers were hardened, and believed not, but spake evil of that way before the multitude, he departed from them, and separated the disciples, disputing daily in the school of one Tyrannus.
- E. 10 And this continued by the space of two years; so that all they which dwelt in Asia heard the word of the Lord Jesus, both Jews and Greeks.
- F. 11 And God wrought special miracles by the hands of Paul:
- G. 12 So that from his body were brought unto the sick handkerchiefs or aprons, and the diseases departed from them, and the evil spirits went out of them.

#### V. Macedonia

- A. Thessalonica stirred up trouble Ats 17:5-18
- B. Some received the word 1 Thessalonians 2:13
- C. Bereans were noble Acts 17:11-13

#### VI. Achaia

- A. Athens Idolatry Acts 17:16
- B. Mars Hill
- C. Epicureans
- D. Stoicks
- E. Corinthians fleshly, idolatry, pride, drunkenness, etc.

#### VII. Cities and Towns Mentioned in the New Testament -- Summarized

A. In Judea

- Azotus: near the Mediterranean; the ancient Ashod, visited by Philip (Acts 8:40).
- Bethany: near Jerusalem, on a slope of the Mount of Olives; the home of Mary, Martha, and Lazarus (John 12:1).
- Bethlehem: six miles south of Jerusalem; the birthplace of Jesus (Matt. 2:1).
- Emmaus: seven miles south of Jerusalem; the place to which the two disciples were walking when joined by Jesus (Luke 24:13).
- Gaza: near the Mediterranean, to which a road led from Jerusalem (Acts 8:26).
- Jericho: in the valley of the Jordan, where Jesus restored sight to Bartimaeus (Mark 10:46).
- Jerusalem: The Holy City where all the great feasts were held (Luke 2:41).
- Joppa: on the Mediterranean; the port of Jerusalem, where Peter saw a vision (Acts 11:5).

#### B. In Samaria

- Antipatris: east of Shechem; the place to which the guard conveyed Paul by night (Acts 23:31).
- Caesarea: on the Mediterranean, where Paul made his defense before Festus and Agrippa (Acts 25–26).
- Sychar: in the valley between Ebal and Gerizim; the site of Jacob's well (John 4:5–6).
- In Galilee
- Bethsaida: a village on the Sea of Galilee; the native place of Peter, Andrew, and Philip (John 1:44).
- Cana: a village four or five miles northeast of Nazareth, where Jesus performed his first miracle (John 2:11).
- Capernaum: a city on the northwestern shore of the Sea of Galilee, where Jesus lived and performed many miracles (Matthew 4:13).
- Chorazin: a city on the northern shore of the Sea of Galilee, against which Jesus pronounced woes (Matt. 11:21).
- Magdala: a village on the western shore of the Sea of Galilee, visited by Jesus (Matthew 15:39).
- Nain: a village on a hill southeast of Nazareth, where Jesus raised to life the widow's son (Luke 7:11–12).
- Nazareth: a town among the hills, about midway between the Sea of Galilee and the Mediterranean; celebrated as the place where Jesus was brought up (Luke 4:16).
- Ptolemais: on the Mediterranean, north of Mount Carmel, where Paul landed on his way to Jerusalem (Acts 21:7).
- Tiberias: a city on the western shore of the Sea of Galilee, visited by Jesus (John 6:1).

#### C. In Perea

- Bethabara: a place east of the Jordan, nearly opposite Jericho, where John baptized (John 1:28).
- Machaeus: east of the Dead Sea; the place where John the Baptist was imprisoned and beheaded; not named in the Bible.

#### D. In Decapolis

- Bethsaida: on the northeastern shore of the Sea of Galilee; the place where Jesus fed the five thousand (Luke 9:10–17).
- Gadara: a city south of the Sea of Galilee that gave its name to the district, "the country of the Gadarenes" (Mark 5:1).
- Gergesa: a little village east of the Sea of Galilee; the place near which the demoniacs were cured and the swine drowned (Matthew 8:28–34).

#### E. In Phoenicia

- Sidon: a city on the Mediterranean, about twenty miles north of Tyre, in a region once visited by Jesus (Mark 7:24).
- Tyre: the celebrated commercial city of antiquity, on the Mediterranean; on "the coasts" of which Jesus cured the daughter of the Syro-Phoenician woman (Matthew 15:21–28).

#### F. In Syria

- Antioch: on the river Orontes, seventeen miles from the Mediterranean, between the Tarsus and Lebanon ranges of mountains; the seat of the first missionary church (Acts 11:19–30).
- Damascus: on a fertile plain, watered by the Abana and Pharpar, east of the Anti-Libanus mountains; the place of the apostle Paul's conversion (Acts 9:1–25).

#### G. In Asia Minor

- Antioch: a city in Pisidia, east of Ephesus, visited by Paul and Barnabas (Acts 13:14).
- Derbe: a town in Lycaonia, visited by Paul and Barnabas (Acts 16:1).
- Ephesus: a celebrated city one mile from the Aegean Sea, where Paul preached for a long time, (Acts 19); one of the seven churches of Asia (Revelation 2:1).
- Iconium: sixty miles east of Antioch, where Paul and Barnabas preached (Acts 14:1–5).
- Laodicea: the capital of Phrygia, and the seat of one of the churches to which a message was sent by John (Revelation 3:14).
- Lystra: not far from Derbe, also visited by Paul and Barnabas and where the two missionaries were thought to be gods (Acts 14:8–12); the home of Timothy (Acts 16:1).
- Miletus: the port of Ephesus, where Paul delivered a farewell address (Acts 20:17–38).
- Myra: an important town of Lycia, where Paul changed ships on his journey to Rome (Acts 27:5).
- Patara: a seaport of Lycia, where Paul took ship for Phoenicia (Acts 21:1).
- Perga: a city of Pamphylia, visited by Paul and Barnabas, and where Mark left them (Acts 13:13).
- Pergamum: a city of Mysia; the site of one of the seven churches of Asia (Rev. 2:12).
- Philadelphia: a town on the borders of Lydia; the seat of one of the seven churches of Asia (Rev. 3:7).
- Sardis: an important city of Lydia; the seat of one of the seven churches of Asia (Rev. 3:1).
- Smyrna: on the Aegean Sea, forty miles north of Ephesus; the seat of one of the seven churches in Asia (Rev. 2:8).

- Tarsus: a city of Cilicia; the birthplace of the apostle Paul (Acts 9:11).
- Thyatira: a city of Lydia; the seat of one of the seven churches of Asia (Revelation 2:18).
- Troas: the ancient Troy, on the Aegean Sea, where Paul in a vision received the call to Macedonia (Acts 16:8–10).

#### H. In Macedonia

- Amphipolis: thirty-three miles from Philippi and three miles from the Aegean Sea; visited by Paul (Acts 17:1).
- Apollonia: a city thirty miles from Amphipolis, where Paul remained one day (Acts 17:1).
- Berea: a small city on the eastern side of Mount Olympus, where Paul preached and where the people examined the Scriptures to see if his preaching was true (Acts 17:10– 13).
- Philippi: a flourishing city nine miles from the Aegean Sea, celebrated as the first foothold of the gospel in Europe (Acts 16:12–40).
- Thessalonica: at the head of the Thermaic Gulf; an important commercial center, and the scene of Paul's labor (Acts 17:1–9).

#### I. In Greece

- Athens: one of the most celebrated cities of the world, situated five miles northeast of the Saronic Gulf, a part of the Aegean Sea; the seat of Grecian learning, and the place where Paul delivered one of his most famous discourses (Acts 17:15–34).
- Corinth: an important city forty miles west of Athens, where Paul preached, and the seat of one of the leading churches (Acts 18:1–18).

#### J. In the Isles of the Sea

- Fair Havens: a harbor in the island of Crete; a place where the ship on which Paul was sailing anchored (Acts 27:8).
- Mitylene: on the island of Lesbos, in the Aegean Sea, where Paul's ship anchored for a night (Acts 20:14).
- Paphos: on the western shore of Cyprus; visited by Paul and Barnabas (Acts 13:6).
- Salamis: on the eastern shore of Cyprus; visited by Paul and Barnabas (Acts 13:5).
- Syracuse: a celebrated city on the eastern shore of Sicily, where Paul stopped on his journey to Rome (Acts 28:12).

#### K. In Italy

- Appii Forum: a village on the Appian Way, forty-three miles from Rome, where Christians met Paul (Acts 28:15).
- Puteoli: the leading port of Italy, where Paul disembarked (Acts 28:13).
- Rhegium: a city on the southern extremity of Italy, where the ship in which Paul was journeying touched (Acts 28:13).
- Rome: the great city of Italy, the capital of the Roman Empire, where Paul was taken for trial before Caesar, (Acts 28:16), and where he was afterward put to death.

• Three Taverns: a place eleven miles from Rome, where another band of Christians met Paul (Acts 28:15)


## L. Other Places for Study

- Dalmatia
- Nicopolis
- Melita
- Sodom and Gomorrah
- Babel
- Galatia
- Colossae
- Crete
- Babylon
- Babylon the Great
- Nineveh
- Moab
- Ethiopia
- Assyria

**Lesson 25: Religions of the World and Populations** 

## I. <u>Major Religion Divisions</u>

- A. Christians
- B. Muslim
- C. Hindu
- D. Agnostic
- E. Other
- F. Buddhism
- G. Numbers are approximate

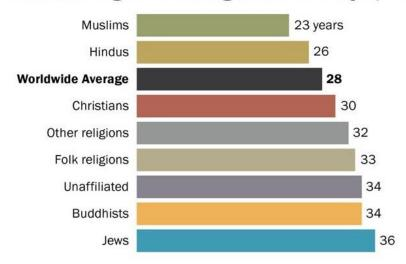


## II. <u>Major Religions – Adherents and Trends</u>

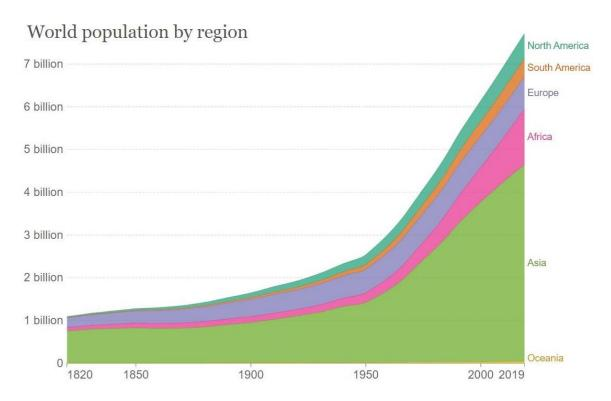
Number of Adherents per Religion and Trends										
Major Religion	1900 (k)	%	1950 (k)	%	1990 (k)	%	2000 (k)	%	2025 (k)	%
Christians	558,056	34.5	849,352	33.8	1,757,206	33.2	2,090,417	33.4	3,022,623	35.5
Muslims	200,102	12.4	379,295	33.2	935,331	17.7	1,159,901	18.5	1,716,091	20.2
Non- religious	2,923	0.2	332,170	13.2	857,708	16.2	1,005,109	16.1	1,279,525	15.0
Hindus	203,033	12.5	326,269	13.0	705,000	13.3	840,792	13.4	1,113,103	13.1
Buddhists	127,159	7.8	171,118	6.8	307,219	5.8	366,265	5.9	484,432	5.7
Atheists	226	0.0	100,658	4.0	229,000	4.3	233,301	3.7	237,257	2.9
Jews	12,270	0.8	11,641	0.5	16,500	0.3	17,473	0.3	21,468	0.3

## III. Median Ages of Adherents

# Median Age of Religious Groups, 2010



## IV. World Population Growth Trends



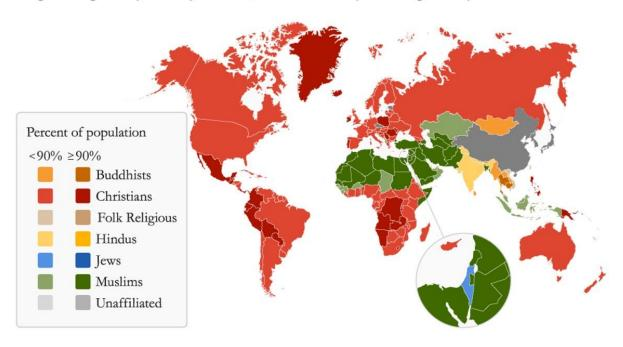
## V. <u>Description of the Major Religions</u>

	Buddhism	Christianity	Hinduism	Islam	Judaism	Confucianism	
		+	30	C	***	5	
Followers Worldwide (estimated 2001 figures)	362 million	2 billion	820 million	1.2 billion	14.5 million	6.3 million	
Name of Deity	The Buddha did not teach a personal deity.	God	Three main gods: Brahma, Vishnu, Shiva	God (Allah)	God (Yahweh)	Confucius (viewed by many as a god)	
Founder	The Buddha	Jesus Christ	No one founder	Muhammad	Abraham	Confucius	
Holy Book	No one book— sacred texts, including the Dhammapada	Bible	No one book—sacred texts, including the Vedas, the Puranas	Qur'an	Hebrew Bible, including the Torah	the <i>Analects</i> , the Five Classics	
Leadership	Buddhist monks and nuns	Priests, ministers, monks, and nuns	Guru, holy man, Brahmin priest	No clergy but a scholar class called the ulama and the imam, who may lead prayers	Rabbis	No clergy	
Basic Beliefs	Persons achieve complete peace and happiness (nirvana) by eliminating their attachment to worldly things.  Nirvana is reached by following the Noble Eightfold Path: Right views; Right resolve; Right speech; Right speech; Right livelihood; Right effort; Right mindfulness; Right concentration.	There is only one God, who watches over and cares for his people.  Jesus Christ was the son of God. He died to save humanity from sin. His death and resurrection made eternal life possible for others.	The soul never dies, but is continually reborn.  Persons achieve happiness and enlightenment after they free themselves from their earthly desires.  Freedom from earthly desires comes from a lifetime of worship, knowledge, and virtuous acts.	Persons achieve salvation by following the Five Pillars of Islam and living a just life. These pillars are: faith; prayer; almsgiving, or charity to the poor; fasting, which Muslims perform during Ramadan; pilgrimage to Mecca.	There is only one God, who watches over and cares for his people. God loves and protects his people, but also holds people accountable for their sins and shortcomings. Persons serve God by studying the Torah and living by its teachings.	Social order, harmony, and good government should be based on strong family relationships. Respect for parents and elders is important to a well-ordered society. Education is important both to the welfare of the individual and to society.	

## VI. Religion Map

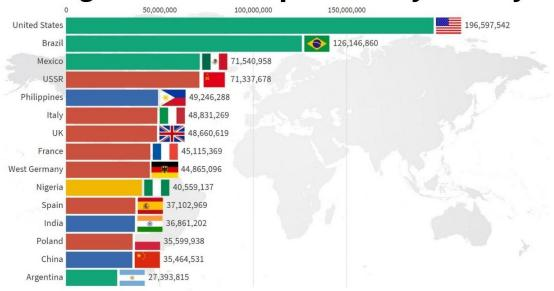
## The largest religious groups worldwide

Largest religions by country in 2010 (darker colour represents greater prevalence)

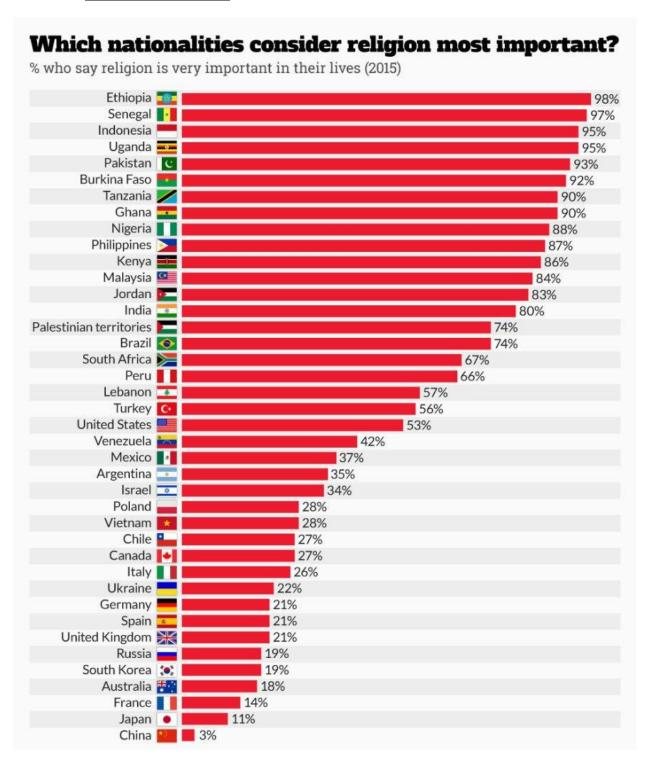


## VII. <u>Largest Christian Populations</u>

## Largest Christian Populations by Country 1984



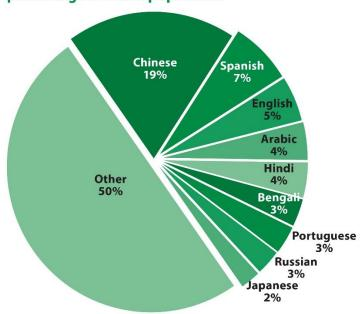
## XII. Importance of Religion

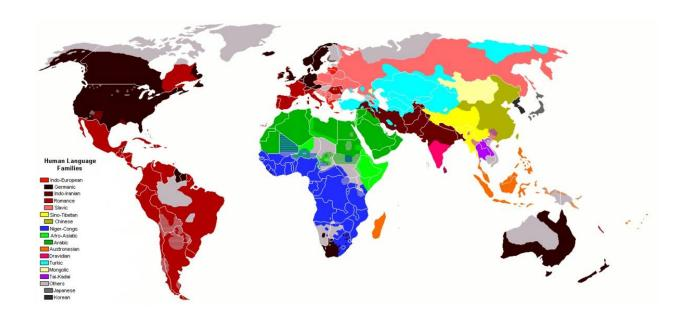


**Lessons 26: Other Measurements of Nations** 

## I. <u>Language, Speech, and Alphabet</u>

Languages with 100+ million speakers as percentage of world population



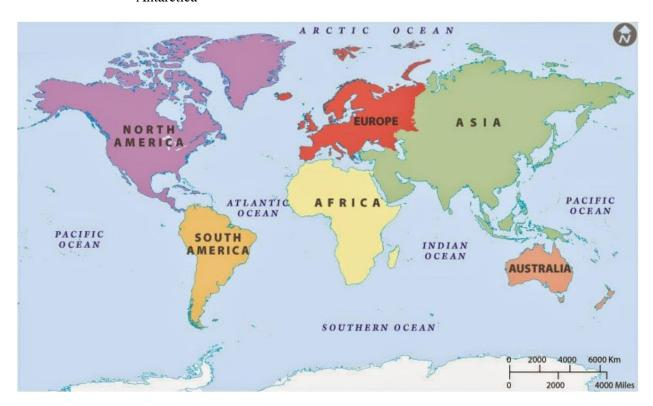


## II. <u>Descendants</u>

- A. Noah's sons
- B. Ham
- C. Shem
- D. Japheth
- E. Families

## III. Continents, Land, and Borders

- A. There are 7 major continents:
  - Asia
  - Europe
  - Africa
  - North America
  - South America
  - Australia
  - Antarctica

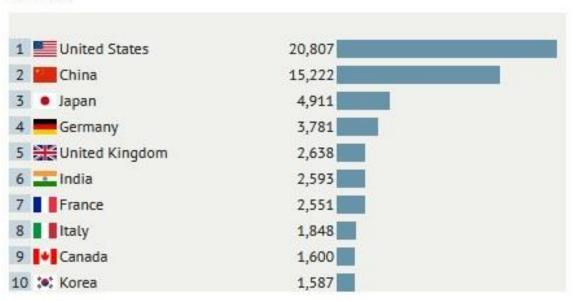


## IV. Wealth and Poverty

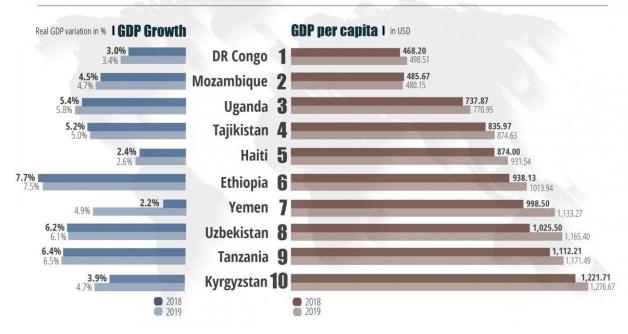
A. Head and tail

## **GDP in Current Prices**

Billion USD



# **The World's Poorest Countries**

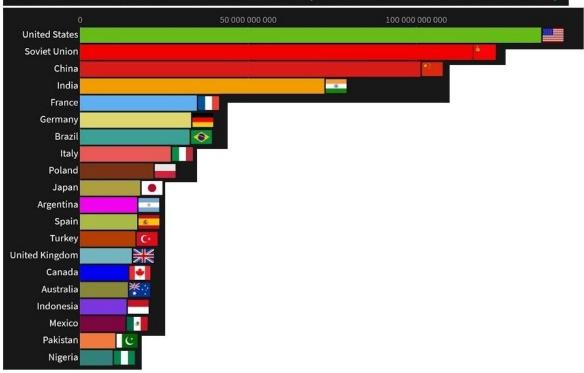


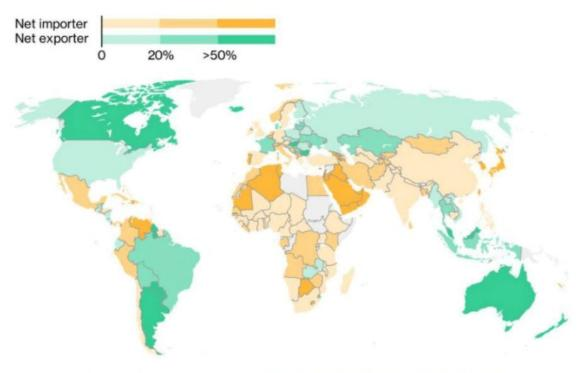
## V. Food Production

A. Grain in Egypt

# The Top Agricultural Producing Countries

1960 to 2016 - Gross Production Value (Constant 2004-2006 U.S. Dollar)

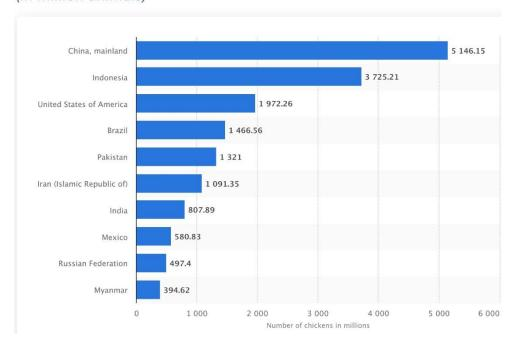




Food Dependence (Trade as a Share of Domestic Food Supply)

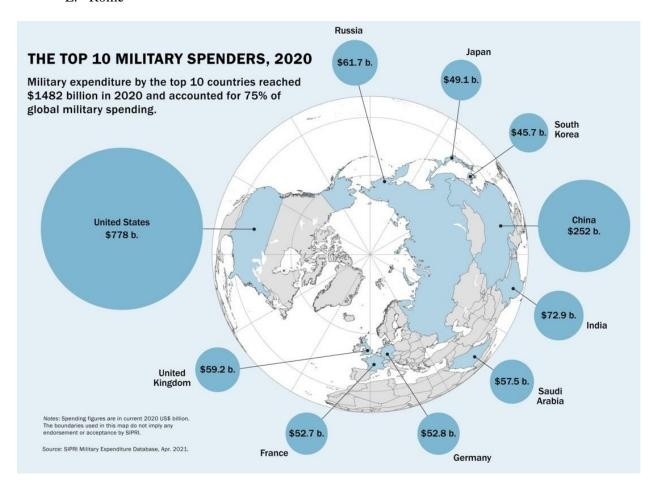
# Number of chickens worldwide in 2019, by country

(in million animals)



## VI. Military

- A. Assyria
- B. Babylon
- C. Persia
- D. Greece
- E. Rome

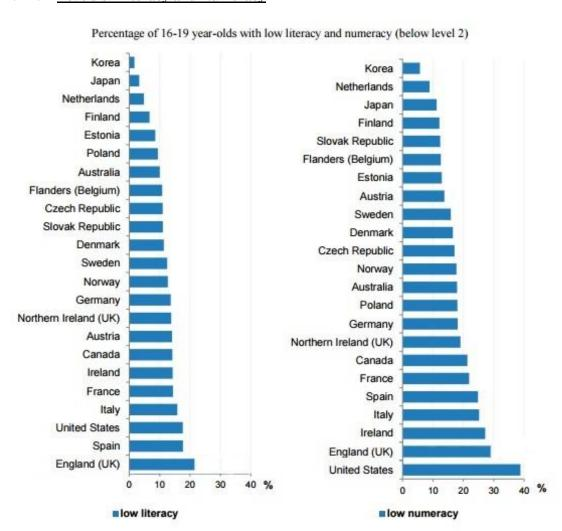




## VII. Religion

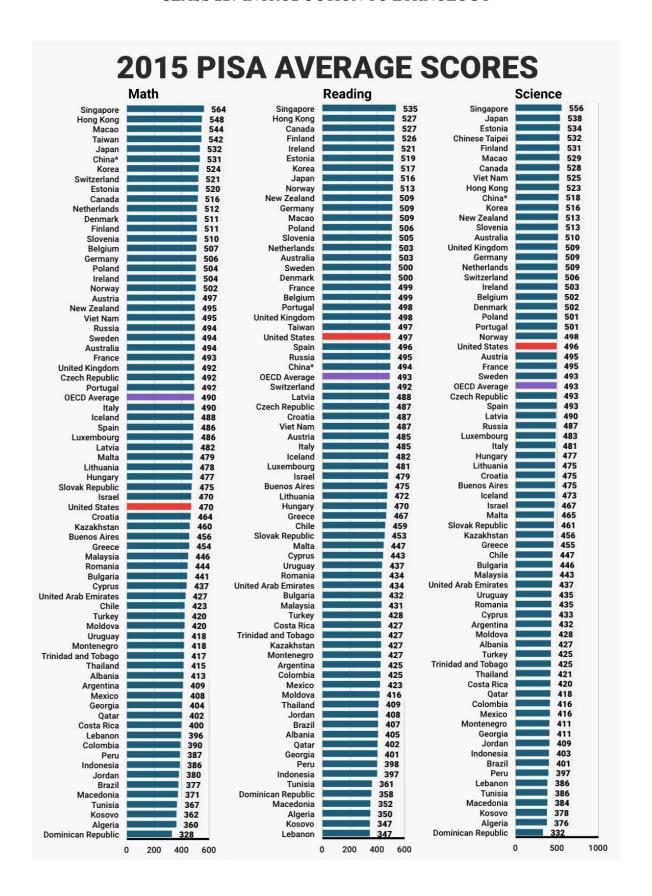
- A. Freedom of religion
- B. False religion
- C. False gods
- D. Atheism
- E. paganism

#### VIII. Levels of Literacy and Numeracy



Note: Adults who obtained their highest qualification outside the host country: those with foreign qualifications and 1st generation migrants, who obtained their highest qualification prior to entering the host country, are excluded.

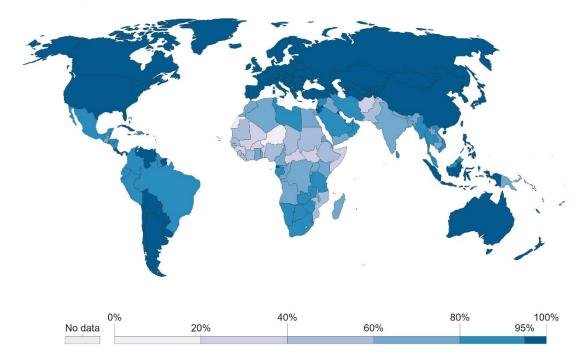
Source: OECD calculations based on the Survey of Adult Skills (PIAAC) (2012) (database).



## Literacy rate, 2015







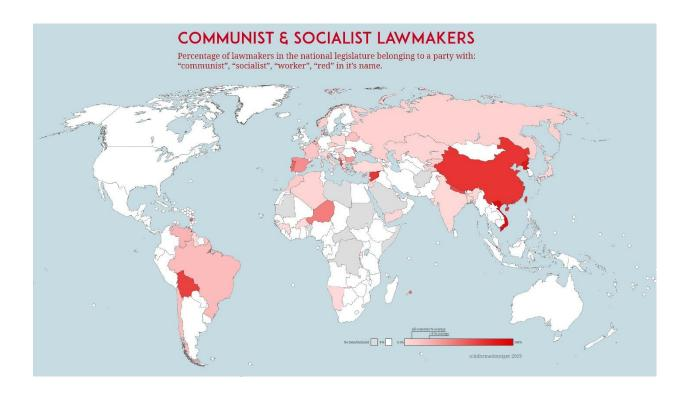
Source: WDI, CIA World Factbook, & other sources

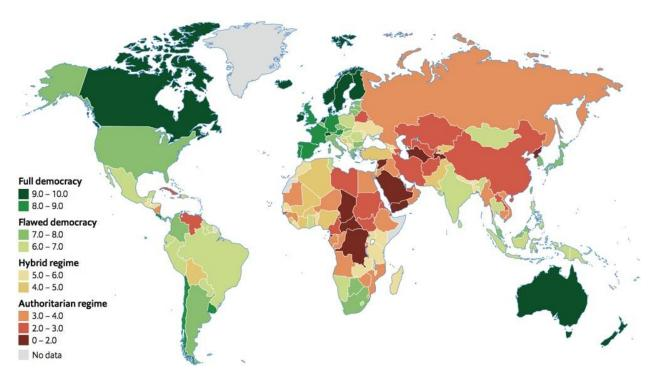
OurWorldInData.org/literacy • CC BY
Note: Specific definitions and measurement methodologies vary across countries and time. See the 'Sources'-tab for more details.

## IX. Political

- A. Communism and socialism
- B. Fascist etc.
- C. Open to tourism







#### **Lesson 27: Future World System**

#### I. One World Government

- A. World is progressing to a world government under the Beast
- B. Today we are Rome with clay mixed
- C. Babylon has reigned since the Tower of Babel and Nimrod
- D. There is no new thing under the sun

#### II. Beast Rules

- A. Rides beast
- B. Ten horns
- C. Mother of Harlots
- D. Babylon the Great

#### III. Financially

- A. Commerce
- B. Cannot buy or sell without a mark
- C. Raiser of taxes

#### IV. Militarily

- A. Comes in as a peacemaker
- B. Controls armies

#### V. Religiously

- A. Satanic religion
- B. Unholy trinity Satan, Beast, false prophet
- C. Sets up image
- D. Causes all to worship
- E. Roman Catholicism
- F. False prophet
- G. Revelation 13:12 And he exerciseth all the power of the first beast before him, and causeth the earth and them which dwell therein to worship the first beast, whose deadly wound was healed.
- H. 15 And he had power to give life unto the image of the beast, that the image of the beast should both speak, and cause that as many as would not worship the image of the beast should be killed.
- I. 16 And he causeth all, both small and great, rich and poor, free and bond, to receive a mark in their right hand, or in their foreheads:

#### VI. Controls Media

- A. All see the image
- B. All see the two witnesses killed

#### VII. Other Studies

- A. Nation bearing fruit
- B. Matthew 21:43 Therefore say I unto you, The kingdom of God shall be taken from you, and given to a nation bringing forth the fruits thereof.
- C. Life in the millennium
- D. Tracing Jesus' genealogy back to Adam (Matthew and Luke) with their countries
- E. Study of the families and nations in Genesis 10 and 11
- F. Study the generations of the 12 tribes in Genesis 46
- G. Study the generation of Esau in Genesis 36
- H. Study on Babel and the confusion of tongues
- I. What nations are mentioned in the Bible and what is their current day location?
- J. Study of Daniel's writings of Babylon, Medo-Persian, Greek, and Roman empires
- K. Study on other major nations:
  - Egypt
  - Assyria
  - Syria
  - Philistia
  - Moab
  - Ammon
  - Midian
  - Ethiopia
  - Etc.
- L. Major rivers, seas, and mountains in the Bible
- M. Study on Gog and Magog
- N. Ezekiel's prophecies regarding the nations
- O. Jeremiah's prophecies in chapters 48 and 49